**Technical document series - 1** 

FOR OFFICIAL USE ONLY



## SEPTAGE TREATMENT FOR PURI TOWN



## June – 2016

# Detailed Project Report on Design, Construction, Operation and Maintenance of Septage Treatment System

Prepared under AMRUT Mission Guidelines and SAAP – 2015-16, for Puri City, State heritage capital of Odisha.

## **Orissa Water Supply and Sewerage Board**

CONTENT

		Page
Pa	rt – I, Design Report	
1.	Introduction	2
2.	Project Requirement	2
3.	Project area and demand projection	3
4.	Design period	4
5.	Determination of plant capacity	5
6.	Selection of process and review of technology options	6
7.	Facility design of treatment components	7-21
8.	Component dimensioning	22
9.	Structural Design of major components	23-26
Pa	rt – II, Cost Estimates	
1.	Economic aspects of the project	27-29
2.	Cost of main components	30-33
3.	S/R on major items	34-50
Pa	rt – III, Operation and Maintenance	
1.	O&M Requirement	51-57
2.	Manpower requirement	57
3.	Annual O&M cost	57
Pa	rt – IV, GA and component drawings	
1.	Hydraulic profile	58
2.	General Layout	59
3.	Component drawings	60
Pa	rt – V, Bid document and contract	
1.	Scope of work	73
2.	General terms and conditions	125
3.	Form of contract	154
Pa	rt – VI, Technical specification	165-200
<u>Ap</u>	pendix	

1. Test report on Septage characteristics (copies of test report)

--

#### **INTRODUCTION**

Atal Mission for Rejuvenation and Urban Transformation, in short, AMRUT, was launched by the Ministry of Urban Development, Govt. of India in June 2015. The objective of this new initiative is to ensure availability of basic amenities to the urbanites for improvement of quality of life. Special target groups under the mission have been the poor, disadvantaged and marginalised groups dwelling in the urban conglomerates. The basic objectives of the Mission are; (i)ensure that every household has access to a tap with assured supply of water and a sewerage connection, (ii)increase the amenity value of cities by developing greenery and well maintained open spaces (e.g. parks), (iii)reduce pollution by switching to public transport or constructing facilities for non-motorized transport (e.g. walking and cycling). The mission goals have been targeted by end of 2019-20. In order to prepare a state annual action plan (SAAP) the basic requirement is the service level improvement plan (SLIP) which shall be prepared by each of the ULBs in order to take following strategic steps in fulfilling the bare bones of AMRUT; (1) Assess the service level gap, (2) Bridge the gap, (3) Examine alternatives, (4) Estimate the cost, (5) Prioritize, (6) Out-of-box thinking, (7) Conditionalities, (8) Resilience (9) Financing and (10) Reforms.

Out of the five prioritized sectors under AMRUT, sewerage and septage management comes under priority number two. In Odisha, this sector is currently in infant stage. Only one conventional sewerage system has been established in Puri Town of 15 mld capacity aerated lagoon as the STP and with 130 kms of sewer network. The scenario in the State capital of Bhubaneswar and the historical city of Cuttack is that the conventional systems are under construction. These sewerage projects are per se slow going due to various technical reasons. These are also cost intensive i.e. around ₹15000 to 25000 per capita which has been discouraging in so far as the capital investment is concerned. As per the policy of the State, the conventional system shall be provided to the five municipal corporations. In the rest of the ULBs, the management of septage i.e. collection, transportation and treatment of faecal sludge shall be carried out which will be comparatively cheaper and also effective option for disposal of human excreta and wastewater. Also in case of municipal corporations, in the peri-urban localities, where the sewer network is not in the offing, septage management shall also be practised. Accordingly, the action plan for 2015-16 was prepared wherein 5 ULBs were selected for intervention. They are, Bhubaneswar, Cuttack, Sambalpur, Rourkela and Baripada. This report has been prepared for Puri Municipality which is in addition to the sewerage project commissioned in Puri. However, the number and capacity of the septage treatment plant may increase depending upon the population growth and effective collection and hauling network of septage through Govt. or PPP mode of operation. Though the approach is currently top down, the ultimate objective of the project is to have a participatory approach with community involvement in the collection, hauling, treatment and end use of the septage thus moving towards a hygienic and cleaner environment.

#### SEPTAGE PROJECT DEVELOPMENT PLAN FOR PURI TOWN:

**Puri** (Gal) is the district headquarters of Puri district and is situated on the coast of the Bay of Bengal, 60 kilometres south of the state capital of Bhubaneswar. It is also known as *Jagannath Puri* after the 12<sup>th</sup> century Jagannath Temple located in the city. It is one of the original Char Dham pilgrimage sites for Hindus.Puri is known by several names since the ancient times, and was locally known as "Shrikhetra" and Lord Jagannath temple is known as "Badadeula". Puri and the Jagannath Temple were invaded 18 times by Hindu and Muslim rulers, from the 14<sup>th</sup> century AD till the early 19<sup>th</sup> century with the objective of looting the treasures of the temple. Odisha, including Puri and its temple, were under the British Raj from 1803 till India attained independence in August 1947. Even though princely states do not exist in India today the heirs of the Gajapati Dynasty of Khurda still perform the ritual duties of the temple. The temple town has many Hindu religious *maths* or monasteries.

The economy of Puri town is dependent on the religious importance of the Jagannath Temple to the extent of nearly 80 percent. The 24 festivals, including 13 major ones, held every year in the temple complex contribute to the economy; Ratha Yatra and its related festivals are the most important which are attended by millions of people every year. Sand art and applique art are some of the important crafts of the Town.

Puri has been chosen as one of the heritage cities for Heritage City Development and Augmentation Yojana (HRIDAY) scheme of Government of India.

According to the 2001 Census of India, Puri is an urban agglomeration governed by the Municipal Corporation in Odisha state, with a population of 157,610. This rose to 200,564 in 2011 – comprising 104,086 males, 96,478 females, and 18,471 children (under six years of age). The sex ratio is 927. The average literacy rate in the Town is 88.03 percent (91.38 percent for males and 84.43 percent for females). Religion-wise data has not been reported.

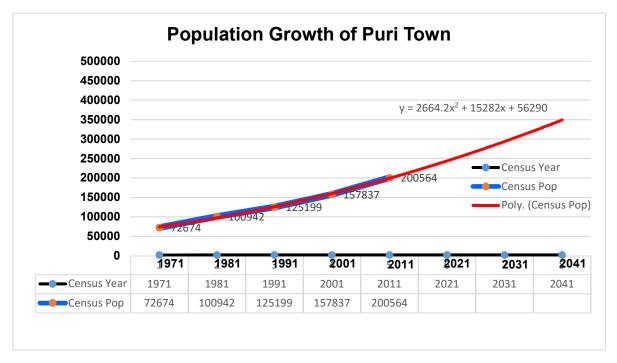


Fig: 1 Projected Population of Puri Town for the design period of 20 years starting from 2017

The plot indicates that the urban population within the defined area is closely following a growth pattern of a polynomial order 2. The observed decadal growth rate is;

71-81: (100942 - 72674) / 72674 = 0.3890 i.e. 38.90% 81-91: (125199 - 100942) / 100942 = 0.2403 i.e. 24.03% 91-01: (157837 - 125199) / 125199 = 0.2607 i.e. 26.07%

01-11: (200564 - 157837) / 157837 = 0.2707 i.e. 27.07%

The trend line analysis provides a growth equation:  $y (pop) = 2664.2x^2 + 15282x + 56290$ on a polynomial 2<sup>nd</sup>order scale. Using this equation, the projected population for next two decades are as follows subject to no addition to the current municipal boundary and with the assumption that there shall be no major infrastructural development within the municipal boundary limit triggering an exodus / high rate of migration from the countryside or from other urban localities.

2021: 2664.2 x 6<sup>2</sup> + 15282 x 6 + 56290= 2,43,893 2031: 2664.2 x 7<sup>2</sup> + 15282 x 7 + 56290 = 2,93,810 2041: 2664.2 x 8<sup>2</sup> + 15282 x 8 + 56290 = 3,49,055

The predicted average growth rate for the decades up to 2041 works out to 19.64% subject to the condition that no additional areas are included under the municipal limits. This is somewhat lesser than the national average of around 23% on a national average. Looking in to the growth especially in peri-urban areas and the limitations of coverage in peri-urban localities and slums, a 20% projected population for the design may be safely considered.

#### **DESIGN PERIOD:**

The plant design period is considered as 20 years since the service life of all major structural components shall have a lifecycle period of 20 years. However, in order to reduce the capital expenditure, the capacity can be phased by 10 years each so that a second system is built after 10 years of service of the initial one.

Considering the year of implementation as 2016, the population to be served at the beginning i.e. 2017, after 10 years shall have to be estimated. For the next 10 years depending upon the actual growth pattern of the population, development of the on-site sanitation system within the municipal boundaries, growth of commercial and other institutions, who can contribute to the net demand shall have to be worked out before the end of the service period. In other words, full capacity utilisation of the first plant setup is to be achieved and thereafter capacity augmentation can be made with an appropriate modification of the facilities. Hence, in this analysis a demand period of 10 years and a service period of 20 years at full capacity after 10 years has been considered.

The projected population for the year 2017 using the above relation comes to 2,20,933 and population at the end of the period 2027 and 2037 grows to 2,68,185 and 3,20,766 respectively. Population to be considered in 2017, therefore, will be  $220933 \times 0.2 = 44,187$ 

#### DETERMINATION OF PLANT CAPACITY:

Plant capacity is dependent upon the volume of sludge that is likely to be produced during the design period. The initial plant loading shall be based on the population contribution at the beginning i.e. during the year 2017 and shall increase @ 2% annually may be considered to project the capacity requirement.

The design flow can be determined in two different considerations. One is based on the on-site system that is actually existing and likely to be constructed through enforcement of pollution control law / rule with regard to discharge of sewage / wastewater to open environment by the households. The other one is based on the contribution directly by the population. In any case the demand or generation of sludge shall remain highly fluctuating throughout the service period of the facility. Similarly, collection of the entire faecal sludge or septage that is generated may not be possible due to difficulty in approach, unwillingness of the housekeeper or badly designed on-site system. Therefore, a reasonably accurate quantification of the sludge production may not be possible under the present scenario of growth trend in fringe areas of Puri town. Based on observation in various projects undertaken worldwide certain logic has been developed as discussed in the literature review part of this DPR and this shall be applied in this case to determine, with a fair degree of accuracy, the volume of septage that is likely to be handled during the service period of the plant i.e. reaching the full capacity within 10 years and operating with the full capacity with an allowable over capacity for the rest 10 years of its effective service life.

Though the ultimate aim is to deliver all septage or faecal sludge that is produced, it is unrealistic to assume that all so produced shall be collected and transported initially to the SeTP for treatment. Hence a reasonable quantity is required to be derived. Under anaerobic digestion which the septage undergoes inside a septic tank decomposes and stabilised further and gets compacted under its own weight. Various observations have reported sludge production @ 30 I / capita / annum (Garg), 140 I / capita / annum (Metcalf & Eddy). Also as reported by Sasse, the sludge production can be in a range of 360 to 500 litres per capita per annum. Considering reduction in volume due to primary treatment through anaerobic digestion in septic tanks and also due to combination of comparatively fresh sludge from public toilets, a value of 150 litres per capita per annum may be reasonably accurate.

#### Sludge quantification:

- 1. Estimated per capita annual sludge generation as septage: 150 I / per capita / year
- 2. Percentage of septic tanks that are de-sludgable: 60 to 80%
- 3. Estimated annual septage generated: 0.6 x (44187) x 0.15 = 3977m<sup>3</sup>
- 4. Total considering 30% from commercial and institutional supply:5170 m<sup>3</sup>
- 5. Considering 6 days a week, for 280 working days, daily volume: 18.46 m<sup>3</sup>

-5-

6. Considering a growth rate of 2% per annum, the sludge volume to be handled per day shall be:

Year 0	Year 1	Year 2	Year 3	Year 4	Year 5	Year 6	Year 7	Year 8	Year 9
18.5 m³	18.9 m <sup>3</sup>	19.3 m <sup>3</sup>	19.6 m <sup>3</sup>	20.0 m <sup>3</sup>	20.4 m <sup>3</sup>	20.8 m <sup>3</sup>	21.3 m <sup>3</sup>	21.7 m <sup>3</sup>	22.1 m <sup>3</sup>

We shall consider a daily design load of  $25 \text{ m}^3$  for Puri at the end of 10 years' phase. Also considering that faecal sludge from nearby ULBs i.e. Konark (population 16779 - 2011 census) as well as Pipili (population 17623 - 2011 census) the sludge generation comes to;

 $34402 \times 0.6 \times 0.15 = 3096 \text{ m}^3$ , with 20% commercial loading it comes to 3715 m<sup>3</sup> Total: 5170 + 3715 = 8885 m<sup>3</sup>, daily flow = 31.73 m<sup>3</sup>.

However, the capacity may be increased to 50 m<sup>3</sup> to accommodate extra load from other ULBs as well as higher load from Puri un-sewered areas.

#### Treatment combination:

Inlet channel + Bar screen + Settling-Thickening Tank + Aerated Lagoon + Unplanted Drying Beds

#### Inlet Channel:




Fig 2: A typical manual screen channel in the septage plant. (Source: Linda Strande)

A typical configuration of inlet channel is shown above. Since the faecal sludge / septage shall be discharged from a cesspool emptier truck, a receiving pit with an inlet channel is required for offloading the septage to the settler cum equalizer tank for further treatment. The channel should have adequate hydraulic properties to carry the slurry / liquid sludge without deposition in the channel and the bar screen should be able to separate the floating solids from the sludge. The channels should be built in duplicate (two channels) for alternate cleaning and loading operations.

#### FACILITY DESIGN OF INLET CHANNEL (Hydraulic Capacity):

The inlet channel shall precede by one 1m x 1m size RCC header pit. The total depth of the channel shall be kept 1 m and length 3 m. A slope of 1% may be provided towards the bar screen inlet of the settling cum thickening tank. The length of channel may vary depending upon the loading point and the settling tank location.

Emptying time of one truck of 3000 litres capacity = 10 minutes Discharge = 5 lps = 0.005 m<sup>3</sup>/s A channel width of 300 mm is considered = b Adopt Manning's 'n' = 0.014 (concrete with surface punning) Using Manning's equation, the section factor  $AR^{2/3} = n \ge Q / \sqrt{S} = 0.014 \ge 0.005 / \sqrt{(0.01)} = 0.007$ Considering a rectangular section: hydraulic radius = (by / b + 2y)  $AR^{2/3} = (by)^{5/3} / (b+2y)^{2/3} = 0.007$   $\Rightarrow (0.3y)^{5/3} / (0.3 + 2y)^{2/3} = 0.007$ , solving the equation for y,  $\Rightarrow y = 0.15$  m or 150 mm = depth of flow (OK)  $A_w$  = wetted area = 0.045 m<sup>2</sup>, wetted perimeter,  $P_w = 0.6$  m V = velocity of flow in discharge channel = (1/0.014) x (0.045/0.6)^{0.67} x (0.01)^{0.5}  $\Rightarrow 1.26$  m/sec > 0.8 m/sec (OK)

#### Bar Screen:

A course bar screen made of stainless steel of 316 grade with 20 mm spacing shall be provided at an angle of 135° to the direction of flow or 45° to the vertical. The screen shall be placed in chamber of 1.0 m x 1.0 m wide facing the sludge channel.

#### Settling and thickening Tank:

#### Design and Operational principles of settling and thickening tanks:

Settling-thickening tanks are used to achieve separation of the liquid and solid fractions of faecal sludge / septage. They were first developed for primary wastewater treatment, and for clarification following secondary wastewater treatment, and it is the same mechanism for solids-liquid separation as that employed in septic tanks. Settling-thickening tanks for FS / septage treatment are rectangular tanks, where FS is discharged into an inlet at the top of one side and the supernatant exits through an outlet situated at the opposite side, while settled solids are retained at the bottom of the tank, and scum floats on the surface (Figure 3). During the retention time, the heavier particles settle out and thicken at the bottom of the tank as a result of gravitational forces. Lighter particles, such as fats, oils and grease, float to the top of the tank. As solids are collected at the bottom of the tank, the liquid supernatant is discharged through the outlet. Quiescent hydraulic flows are required, as the designed rates of settling, thickening and flotation will not occur with turbulent flows. Baffles can be used to help avoid turbulence at the inflow, and to separate the scum and thickened sludge layers from the supernatant.

Following settling-thickening, the liquid and solid fractions of FS or septage require further treatment depending on their final fate, as the liquid and solids streams are still high in pathogens, and the sludge has not yet been stabilised or fully dewatered. Settling-thickening tanks can be used in any climate, but are especially beneficial when treating FS or septage with a relatively low solids concentration, and/or in temperate or rainy climates. This is an important consideration in urban locations where space is limited, as it can reduce the required area of subsequent treatment steps. For instance, achieving solids-liquid separation in settling-thickening tanks prior to dewatering with drying beds reduces the required treatment area (footprint) for drying beds.

When using settling-thickening tanks there should be at least two parallel streams to allow for an entire operational cycle of loading, maintenance and sludge removal. For increased sludge compaction and ease of operations and maintenance, tanks should not be loaded during compaction, if the sludge is left to thicken at the bottom of the tank, or during the desludging period, when the supernatant is drained and the scum and thickened sludge are removed. Tanks are usually operated with loading periods ranging from one week to one month, depending on the tank volume. When operated in parallel, each tank is only loaded 50% of the time.

In most existing implementations in low-income countries, the sludge removal is done with backhoes / excavator, pumps if the sludge is not too thick to pump, or strong vacuum trucks. On the other hand, in wastewater treatment plants clarifiers typically include mechanical devices to remove the settled sludge from the tank.

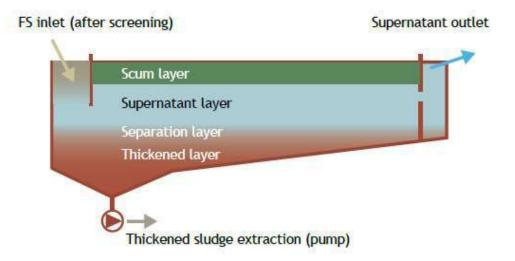


Figure 3: Schematic of the zones in a settling-thickening tank. (source: Magalie Bassan et al.)

The system subsumes three processes i.e. settling, thickening and floatation. Though anaerobic digestion also takes place but the same is not included as a treatment goal since it can hinder solid-liquid separation due to gas bubbles produced under anaerobic digestion process. <u>Settling mechanism:</u>

In settling-thickening tanks the suspended solid (SS) particles that are heavier than water settle out in the bottom of the tank through gravitational sedimentation. The types of settling that occur are:

· discrete, where particles settle independently of each other;

- flocculent, where accelerated settling due to aggregation occurs; and
- hindered, where settling is reduced due to the high concentration of particles (Ramalho, 1977).

Discrete and flocculent settling happen rapidly in the tank. Hindered settling occurs above the layer of sludge that accumulates at the bottom of the tank, where the suspended solids concentration is

higher. These combined processes result in a reduction of the solids concentration in the supernatant, and an accumulation of solids at the bottom of the tank.

Particles with a greater density settle faster than particles with lower densities. Based on the fundamentals of settling the distribution of types and shapes of particles in FS (and their respective settling velocities) could theoretically be used to design settling-thickening tanks. Although this theory is important in understanding the design of settling-thickening tanks, the reality is that when designing a settling tank, empirical values are determined and used for the design based on the characteristics of the FS in specific conditions.

The theoretical settling velocity of a particle is given by Equation 20. It is defined by the velocity attained by a particle settling in the tank as the gravitational strength overcomes the buoyancy and drag force that retain the particle in the top layer of the tank.

**Equation 1:**  $Vc = [(4/3) \cdot g(\rho s - \rho) d / Cd \rho]^{1/2}$ 

Where:  $V_c$  = final settling velocity of the particle (m/h) g = gravitational acceleration (m/s<sup>2</sup>)  $\rho_s$  = particle density (g/L)  $\rho$  = fluid density (g/L) d = particle diameter (m)  $C_d$  = drag coefficient

The critical settling velocity,  $V_c$ , is selected based on the amount of solids that are to be removed. Theoretically, if the flow is laminar (i.e. not turbulent) and there is no shortcutting of the hydraulic flow in the tank, all the particles with a velocity greater than  $V_c$  will be removed. This allows the tank to be designed based on the percentage of desired particle removal in the settled sludge. As the flow in the tank is lengthwise, the length has to be designed to be long enough to ensure that particles with  $V_c$  have adequate time to settle out below the level of the outlet. Particles with  $V_c < V_{co}$  will not have time to settle out, and will remain suspended in the effluent (as shown in Figure 4). Selection of  $V_c$  for actual design purposes is discussed in paras to follow.

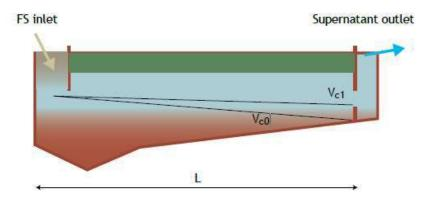


Figure 4: Schematic of the final settling velocity (V<sub>c</sub>) needed for a particle to settle in a tank of length L. (source:Magalie Bassan *et al.*)

#### Thickening

Particles that accumulate at the bottom of the tank are further compressed through the process of thickening. The settled particles are compressed due to the weight of other particles pressing down on them, and water is squeezed out, effectively increasing the concentration of the total solids. This happens as a result of gravity, when the concentration of SS is high and inter-particle strengths hinder the individual movement of particles. Allowing room in the tank for sludge storage as it settles and accumulates is an important consideration in the design of tanks, because as sludge accumulates, it effectively reduces the depth of the tank available for settling. This is also important in designing the ongoing operations and maintenance, and schedule for sludge removal.

#### Flotation

The process has already been described in brevity at page 8 under fundamental mechanism. It is repeated here to maintain the flow of description. As stated earlier, similar to the settling and thickening mechanisms, the influence of gravitational strength due to density differences explains flotation. Buoyancy is the upward force from the density of the fluid. For particles that float, the buoyancy is greater than the gravitational force on the particle. Hydrophobic particles such as fats, oils and greases, and particles with a lower density than water are raised to the top surface of the tank by flotation. Some particles are also raised to the surface by gas bubbles resulting from anaerobic digestion. This layer that accumulates at the top of the tank is referred to as the scum layer.

#### Anaerobic digestion

Anaerobic digestion also occurs in settling-thickening tanks, mainly in the thickened layer. The level of digestion depends on the degree of the initial stabilisation of FS / septage, the temperature, and on the retention time inside the tank. This process degrades a part of the organic matter and generates gasses. Operational experience has shown that fresh FS that is not stabilised (e.g. from public toilets

that are emptied frequently) does not settle well. This is because anaerobic digestion of fresh FS contributes to an increased up-flow from gas bubbles, and FS that is not stabilised also contains more bound water. Thus, stabilised FS, especially the septage i.e. sludge from septic tanks and/or FS that is a mixture of stabilised and fresh sludge are more appropriate for treatment in settling-thickening tanks (Heinss *et al.,* 1998; Vonwiller, 2007).

#### Solids-liquid zones

The interactions of these fundamental mechanisms result in the separation of the FS into four layers, as illustrated in Figure 6.1 (Heinss *et al.*, 1998; Metcalf and Eddy, 2003):

• A layer of thickened sludge at the bottom. The solid concentration is higher at the bottom than at the top of this layer.

• A separation layer between the thickened layer and the supernatant, as the transition between these is not immediate. Hindered settling occurs mainly in the separation layer, where the settled sludge is not completely thickened. Particles in the separation layer can be more easily washed out with the supernatant than particles in the thickened layer.

• A supernatant layer between the separation layer and the scum layer. This consists of the liquid fraction and the particles that do not settle out or float to the surface.

• A layer of scum at the top of the tank. This consists of the floating organic and non-organic matter, the fats, oils, and greases contained in FS, as well as particles that have been raised up by gas up-flow.

The tank design is based on the estimated volume of FS, and the resulting supernatant flow, and production of scum and thickened sludge layers. An adequate design needs to include regular and efficient removal of the scum and thickened sludge, which needs to be considered to optimise the solids-liquid separation. These design aspects are discussed below, and examples are provided in the case studies and the design example.

#### Laboratory tests and faecal sludge characteristics influencing the design

A good understanding of site specific FS characteristics is required in order to determine the tank surface and the volume of the scum, supernatant, separation, and thickened sludge layers. determining an accurate value for influent loading of FS can be challenging depending on the local infrastructure and existing management system. The design loading needs to take into account that FS quantities and characteristics can also vary seasonally. An empirical estimation of settling ability for the specific FS for which the tank is being designed for, needs to be determined for adequacy in the design of the tank. Preliminary laboratory analysis should be conducted on the FS that is to be treated, especially in terms of settling ability, thickening ability, potential for scum accumulation and SS concentration (Strauss *et al.*, 2000). It is important to ensure that the FS used for these tests is

that which will actually be treated. For example, if there is an existing network of collection and transport companies with vacuum trucks, sludge should be sampled from the trucks as this is what will be discharged at the treatment plant.



Figure 5: Imhoff cones being used in analyses of sludge volume index (source: SANDEC).

The sludge volume index (SVI) is a laboratory method to empirically determine the settling ability of sludge based on the amount of suspended solids that settle out during a specified amount of time. To determine the SVI, first the suspended solids content of FS is determined, and then a graduated Imhoff cone is filled with the FS sample that is left to settle (see Figure 6.4). After 30-60 minutes, the volume occupied by the settled FS is recorded in mL/L. The SVI is then calculated by dividing the volume of settled FS by the SS concentration (in g/L), which gives the volume of settled sludge per gram of solids. The Imhoff tests do not provide exact estimates of the depth of the thickened layer, as they are batch tests and not continuous loading as in a settling-thickening tank. Imhoff cones with volumes greater than one litre provide a more representative result as the wall effect is reduced (Heinss *et al.*, 1999).

Based on experiences in the design of settling-thickening tanks for wastewater treatment plants, wastewater sludge with a SVI of less than 100 (mL/g SS) achieves good solids-liquid separation in settling-thickening tanks. Measurements with FS in Accra, Ghana and Dakar, Senegal showed that FS had a good settling ability and thickening ability with SVI of 30-80 mL/g (Heinss *et al.*,1998), and the personal experience of Dodane). SVI tests conducted in Dakar, Senegal (Africa) showed that FS settled rapidly during the first 20 minutes, after which more thickening occurred and continued for 100 minutes (Badji *et al.*, 2011).

Tank surface and length:

The length of the tank needs to be sufficient and have adequate hydraulic distribution, to ensure that the entire tank surface area is used, and that particles have enough time to settle. The surface area of the settling-thickening tank can be calculated as shown in Equation 2, based on the up-flow velocity  $(V_u)$  and the influent flow  $(Q_p)$  (Metcalf and Eddy, 2003).

Equation 2:  $S = Q_p / V_u$ 

Where: S = surface of the tank (m<sup>2</sup>) Qp = influent peak flow (m<sup>3</sup>/h) Vu = up-flow velocity (m/h) Qp = Q .  $C_p/h$ , Where: Q = mean daily influent flow  $C_p$  = peak coefficient

h = number of operating hours of the treatment plant (influent is only received during operating hours)

The up-flow velocity (V<sub>u</sub>) is defined as "the settling velocity of a particle that settles through a distance exactly equal to the effective depth of the tank during the theoretical detention period" (Ramalho,1977). It is used to calculate the acceptable inflow that will allow for particles with the defined settling velocity to settle out. Particles with a settling velocity slower than V<sub>u</sub> will be washed out with the supernatant. A design value is selected for the desired percentage of suspended solids removal, and then the design up-flow velocity is selected to be equal to the final settling velocity of the lightest particles that will settle in the tank. For example, as shown in Figure 3,  $V_u = V_{c0} > V_{c1}$ . Thus, for a given FS influent, the up-flow velocity in a tank surface corresponds to the removal of a given percentage of suspended solids.

The peak coefficient is calculated by observation of when the greatest volumes of trucks are discharging at the FSTP / SeTP. For example, in Dakar, (Senegal, Africa) the peak period was observed to be 11:00 because trucks have their busiest emptying periods during the morning, and was calculated to be 1.6 times higher than the average.

Now,  $V_u$  can be estimated based on SVI values. Despite the limits of the theoretical calculation for design purposes, methods and calculations to link SVI and  $V_u$  have been developed based on long-term experiences in activated sludge treatment (Pujol *et al.*, 1990). However, this type of empirical knowledge does not yet exist for FS.  $V_u = 0.5$  m/h could be used for rectangular settling tanks treating FS that have a SVI less than 100 (Megalie Bassan and Pierre-Henri Dodane). Once the surface area has been calculated, the length to width ratio needs to be selected. For example, (Heinss *et al.*, 1998) recommend a width to length ratio between 1:10 to 1:5. The lower the selected final settling velocity, the longer the tank needs to be, and the more particles that will settle out.

#### Tank volume

Once the surface area of the tank has been determined, the volume can be calculated, considering the depth of the four layers described in Figure 3. It is necessary to plan for the reduction in depth that will occur due to the accumulation of scum and thickened sludge, which will result in solids washed out with the supernatant, if underestimated.

Based on field observations of settling-thickening tanks in Accra and Dakar (Heinss *et al.*, 1998), the following values are recommended for designing tanks for FS / septage with similar characteristics:

• scum zone: 0.4 m (with 1 week loading, 1 weeks' compaction and cleaning) to 0.8 m (with 4 weeks loading and 4 weeks' compaction and cleaning);

• supernatant zone: 0.5 m; and

• separation zone: 0.5 m.

The depth of the thickened sludge zone needs to be calculated given the expected load inflow and the concentration of the thickened sludge ( $C_t$ ). The design of a sufficient storage volume for the thickened sludge is crucial to avoid outflow of settled sludge during one operating cycle. Therefore, the expected operating cycle duration (i.e. loading, compaction and sludge removal) and methods for scum and thickened sludge removal need to be defined in the first place. The volume of the thickened sludge storage zone ( $V_t$ ) can be calculated as shown in Equation 2 (Metcalf and Eddy, 2003).

**Equation 3**:  $V_t = Q.C_i.e.N / C_t$ 

Where:

 $V_t$  = volume of thickened sludge storage zone (m3)

Q = mean FS daily inlet flow ( $m^{3}/day$ ).

 $C_i$  = suspended solids mean concentration of FS load (g/L)

e = expected settling efficiency (= proportion of suspended solids separated, as %)

N = duration of the FS load for one cycle in days

 $C_t$  = suspended solids mean concentration of thickened sludge after the loading period (g/L)

The mean daily flow is used for the sludge accumulation estimate, but the peak flow is used for the tank surface and length design to ensure settling is achieved under all the expected operating conditions. The volume of the thickening zone is based on the expected settling of FS. It is not considered in the design, but longer storage times when the tanks are not loaded prior to sludge removal, result in increased thickening and compaction. In the field, average FS settling efficiencies of only about 60% have been observed, due to poor operation and maintenance and gas up-flow (Heinss *et al.*, 1998). However, it is recommended to use 80% to estimate the maximum efficiency.

Care must be taken to ensure a relatively accurate estimate of  $C_t$ . An overestimation will lead to an insufficient storage volume and to a reduced settling efficiency, as solids may be washed out without being able to settle. An underestimation will lead to the design of an unnecessarily large storage volume and increase in construction costs.

Place of measurement	Concentration at inlet	Thickening duration	Concentration in thickened zone	
	(g SS/L)	(day)	(g SS/L)	
Dakar, FSTP	5	10	<mark>60-70</mark>	
Accra, FSTP	15-20	9	<mark>60-85</mark>	
Accra, FSTP	15-20	30	>100	
Accra, FSTP	15-20	50	140	
Accra, laboratory	40	7	100	

#### Table 1 presents examples of SS concentrations given the initial FS load and thickening duration.

Table 1 Concentration of sludge in the thickening zone of settling tanks in Accra and Dakar (Source: Heinss *et al.*, 1998; Badji *et al.*, 2011)

#### Inlet and outlet configuration

Grit screening must be undertaken before the loading of FS into the settling-thickening tanks in order to facilitate maintenance (e.g. removal of coarse waste to avoid potential damage to pumps).

The inlet zone should allow for the uniform and quiescent distribution of the flow in the whole tank and avoid short-circuiting. Therefore, baffles are recommended to help disperse the energy of the inflow, and to reduce the turbulence in the tanks. (Heinss *et al.*, 1998) recommend locating the inlet zone near the deep end of tanks to improve the solids settling. The pumps for the extraction of the thickened sludge must be adapted to remove concentrated sludge. Easy access points should also be included to allow the sampling of sludge in these zones, and to ensure that easy repair of pumps is possible.

The supernatant outlet zone should be located under the scum layer and above the thickened sludge storage layer. Baffles are useful to avoid washout of the scum with the supernatant. To ensure an optimal hydraulic flow, the outlet channel can be extended along the width of the wall (Heinss *et al.*,1998). It must be at the opposite side of the inlet zone. Outlets that are positioned near to the shallower side of the tank reduce the carry-over of the settled solids from the thickening layer.

#### Operation and Maintenance of Settling-thickening Tanks

At least two settling-thickening tanks should be operated alternately in parallel, in order to allow for sludge removal as tanks should not be loaded during this time. The loading of FS, and the compaction and removal of the thickened sludge and scum comprise the main phases of an operating cycle. These periods allow for the expected solids-liquid separation and thickening operations. While the tanks are not loaded, additional compaction occurs prior to the removal of thickened sludge and scum, due to the lack of hydraulic disturbance (Heinss *et al.*, 1998). During this time further solids-liquid separation occurs, and the SS concentration increases in the thickened sludge and scum.

#### Sludge and scum removal

The timing of the removal of sludge and scum as planned for in the design is essential to ensure that the settling-thickening tanks are functioning properly, and that there is adequate depth for the settling of particles, leading to a reduced solids-liquid separation.

If it is observed that a higher volume of thickened sludge has accumulated than what was designed for, this means that the solid load is higher than expected, and operations should be appropriately altered. Sludge removal typically lasts a few hours to a day following the compaction period. Once in operation, detailed monitoring can be done to optimise compaction and sludge removal times based on actual operating conditions.

The first step in sludge and scum removal is typically removal of the scum layer. The scum layer generally has a high solids concentration that cannot be easily pumped and can remain after the thickened sludge is removed, in which case it needs to be manually removed. If possible, scum canbe removed with shovels from both sides of the tank when the tank is narrow enough for access, orby mechanical means such as vacuum trucks with strong pumps. Scum can also be removed manuallyor sucked by a vacuum tanker after emptying the tank. (as followed in the Camberene treatment plant, Senegal, Africa).

Secondly, the supernatant layer is frequently removed by pumping or by gravity (depending on the design). It can be pumped to the parallel settling-thickening tank or to the next step in the treatment chain. The thickened sludge can then be pumped or shovelled out of the tank after the supernatant has been removed. When a pump is used for extracting the thickened sludge, the supernatant layer does not need to be removed, as the supernatant layer can facilitate the pumping of thickened sludge as a pressure is maintained. As tanks are frequently over 2 m deep, adequate access for sludge removal (and for tank and pump cleaning) needs to be integrated into the design. The operator knows when it is time for sludge removal based on the loadings and times given in the design, and also by visual observation.

It is possible to design settling-thickening tanks with devices that continuously scrape and pump the thickened sludge out of the tanks, and remove the scum over the supernatant zone. These devices allow easier operation and increase the management flexibility, but increased operating and maintenance costs need to be taken into consideration. Also their use in DEWATS may not be viable considering energy requirement and operating cost of the plant.

#### Start-up period and seasonal variations:

As settling-thickening tanks rely mainly on physical processes, there is no special requirement forstartup periods. It is however useful to adjust the load time, assess the depths of the different zones and optimise the compaction time and sludge removal frequency. Seasonal variations of meteorological conditions and FS characteristics may influence the efficiency of the tanks. For

#### Performance of Settling-Thickening Tanks:

The most important consideration in the performance of settling-thickening tanks is the separation of the liquid and solid fractions. The efficiency of the key mechanisms to achieve this are discussed here.

#### Solids-liquid separation:

In the field, the mean settling efficiency of operating tanks and ponds is about 50-60% of SS in the settled volume. This efficiency can reach up to 80% where the tanks have been adequately designed and operated (Heinss *et al.*, 1999).

The concentration of the thickened sludge (Ct) achieved depends on the operating cycle duration and the initial FS characteristics (thickening ability), as presented in Table 1. Achieving 60 g SS/L in the thickened zone for a seven days' load period seems a reasonable estimate. In Accra, with an operating cycle of about eight weeks, (Heinss *et al.*, 1998) observed a total solid content of 150 g TS/L in the thickened layer.

The scum layer thickness and SS content depends mainly on the operating cycle duration, the FS characteristics and the evaporation process. (Heinss *et al.*, 1998) report a scum layer of 80 cm in settling-thickening tanks operated with cycles of 8 weeks. In the Dakar FSTP the observed scum layer had a depth of 10 to 20 cm after one week of loading.

#### Treatment performance

The main objective of settling-thickening tanks is solids-liquid separation, not stabilisation or pathogen reduction. Further treatment steps are required for both the thickened solids and supernatant. Dissolved organic matter, nutrients, and suspended particles will remain in the supernatant. Examples include 50% of influent COD in the settled sludge, and 50% in the supernatant (Badji *et al.*, 2011), and 10% influent BOD and 25% COD in the supernatant (Heinss, *et al.*, 1998). Total pathogen removal or inactivation is also negligible. Many larger pathogens such as Helminth eggs settle out, and the amounts that are partitioned in the solids will be correlated to SS removal efficiency. (Heinss *et al.*, 1998) observed that 50% of the total Helminth eggs were partitioned in the thickened sludge.

#### Advantages and Constraints of Settling-Thickening Tanks

Settling-thickening tanks are efficient as a first treatment step as they rapidly achieve solids-liquid separation, they are relatively robust and resilient, and they reduce the volume of sludge for subsequent treatment steps.

Initial raw FS concentration:	$C_{i(TS)} = 7 \text{ g TS/L}$ $C_{i(SS)} = 5 \text{ g SS/L}$
FS origin:	Mainly septic tanks (stabilised FS)
Total volatile solids percentage	< 70%
Influent flow :	Q=140 m <sup>3</sup> /day
FSTP opening time :	7 h/day 5 days/week 52 weeks/year
Daily peak flow coefficient:	$C_p = 1.6$ (peak flow is often in the morning, after the first trucks rotation)
Concentration of thickened sludge (1 L Imhoff cones)	60 g SS/L
Settling ability (1 L Imhoff cones)	Good (SVI = 23 << 100)

Table 2 Results of preliminary studies to determine design parameters (Source: Pierre-Henri Dodane et al;)

#### Constraints of settling-thickening tanks include

- lack of experience operating with FS, and lack of empirical data and results on which to base designs on;
- settled sludge still has relatively high water content and requires further dewatering;
- the liquid fraction remains highly concentrated in SS and organics; and
- pathogen removal is not significant, and the end products of settling tanks therefore, cannot be discharged into water bodies or directly used in agriculture.

#### FACILITY DESIGN OF SETTLER CUM THICKENER:

#### Design considerations:

- 1. Faecal sludge origin: septic tank (stabilised FS)
- 2. The terminal settling velocity in the tank is taken as  $V_c = 0.5$  m/hour based on SVI and experience.
- 3. The expected settling efficiency is taken as 80% of SS.
- 4. Two parallel tanks are designed to allow alternate cleaning and loading.
- 5. The loading of one week is considered to minimise anaerobic digestion and gas up-flow. This entails one tank is to be loaded one week out of every two weeks while the other one is being emptied in the same period of time. Hence the cycle of operation is two weeks.
- 6. A short compaction period of 2-3 days is considered before removal of thickened sludge which means that the thickened sludge is scheduled to be removed after every 10 days where the sludge is still sufficiently liquid for extraction through a sludge / slurry pump.
- 7. The daily peak co-efficient is considered as 1.6
- 8. The SeTP opening time is 8 hours a day and 5 days a week (N).

- 9. The operator has gained experience in wastewater treatment and therefore, the sludge pumping and tank cleaning is carried out correctly.
- 10. The initial SS concentration in the septage is taken as 5 g/litre
- 11. Sludge settling characteristic is good i.e. SVI <100
- 12. Concentration of thickened sludge, 'Ct' is taken as 60 g SS / litre

#### Design calculation for dimensioning:

Peak flow,  $Q_p = Q \cdot C_p / 8 = 50 \times 1.6 / 8 = 10 \text{ m}^3/\text{hour.}$ 

Surface area required,  $S = Q_p / V_c = 5 / 0.5 = 10 \text{ m}^2$ , four tanks of 10 m<sup>2</sup>each is to be constructed.

Sludge quantity as SS,  $M = Q \times C_i = 25 \times 5 = 125 \text{ SS kg/day}$ 

Considering a settling efficiency of 80% as above,

Mass of thickened sludge,  $M_t = 0.8 \times 125 = 100 \text{ SS kg/day}$ 

Volume of thickened sludge,  $V_t = M_t \times N / C_t = 100 \times 5 / 60 = 8.33 \text{ m}^3 / 10 \text{ days}$ 

#### Tank dimension:

Width = 2.0 m and Length = 5.0 m + 2.0 m for baffles

Zone depth: Scum = 0.4 m, Supernatant = 0.5 m, transition = 0.5 m

Thickening zone = 8.33/10 = 0.83 m

Total SWD = 0.4 + 0.5 + 0.5 + 0.83 = 2.23 m Say, 2.25 m

Tank dimension, L= 7 m, B= 2 m, SWD = (2.25 m + 0.3 FB)

Slope towards inlet = 2%, pump pit, 1m x 1m

Outlet baffle opening = 0.7 m below liquid surface and 1m above bottom at outlet.

One sludge pump shall be provided with 100% standby.

Sludge shall be discharged every 10 days from the tank. The volume to be discharged is 8.33 m<sup>3</sup>

A pump suitable to discharge 8.33 m<sup>3</sup> of sludge on to a drying bed shall be required.

#### Treatment of liquid stream:

The treatment of liquid stream after sludge separation at the settler shall be carried out in the existing aerated lagoon in the STP.

The possibility of co-composting with vegetable waste collected from the vegetable / fruits market should also be examined.

#### FACILITY DESIGN OF UNPLANTED SLUDGE DRYING BED:

Sludge will be handled by the existing drying beds in the STP. No new drying bed is proposed for the project.

#### **DESIGN AND OPERATIONAL PRINCIPLES OF CO-COMPOSTING:**

Co-composting is the controlled aerobic degradation of organics, using more than one feedstock (faecal sludge and organic solid waste). Faecal sludge has a high moisture and nitrogen content, while biodegradable solid waste is high in organic carbon and has good bulking properties (i.e., it allows air to flow and circulate). By combining the two, the benefits of each can be used to optimize the process and the product.

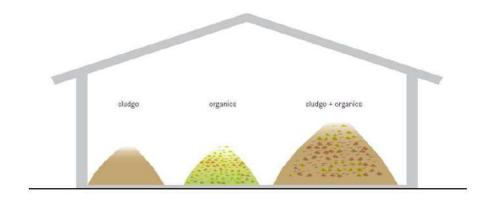


Figure 21:co-composting using bio-organics (Tilley et al., 2014).

There are two types of co-composting designs: open and in-vessel. In open composting, the mixed material (sludge and solid waste) is piled into long heaps called windrows and left to decompose. Windrow piles are periodically turned to provide oxygen and ensure that all parts of the pile are subjected to the same heat treatment. In-vessel composting requires controlled moisture and air supply, as well as mechanical mixing. Therefore, it is not generally appropriate for decentralized facilities. Although the composting process seems like a simple, passive technology, a well-functioning facility requires careful planning and design to avoid failure.

**Design Considerations** The facility should be located close to the sources of organic waste and faecal sludge to minimize transport costs, but still at a distance away from homes and businesses to minimize nuisances. Depending on the climate and available space, the facility may be covered to prevent excess evaporation and/or provide protection from rain and wind. For dewatered sludge, a ratio of 1:2 to 1:3 of sludge to solid waste should be used. Liquid sludge should be used at a ratio of 1:5 to 1:10 of sludge to solid waste. Windrow piles should be at least 1 m high and insulated with compost or soil to promote an even distribution of heat inside the pile.

**Appropriateness** A co-composting facility is only appropriate when there is an available source of well-sorted biodegradable solid waste. Solid waste containing plastics and garbage must first be sorted. When carefully done, co-composting can produce a clean, pleasant, beneficial soil

conditioner. Since moisture plays an important role in the composting process, covered facilities are especially recommended where there is heavy rainfall.

Apart from technical considerations, composting only makes sense if there is a demand for the product (from paying customers). In order to find buyers, a consistent and good quality compost has to be produced; this depends on good initial sorting and a well-controlled thermophilic process.

**Health Aspects/Acceptance** Maintaining the temperature in the pile between 55 and 60 °C can reduce the pathogen load in sludge to a level safe to touch and work with. Although the finished compost can be safely handled, care should be taken when dealing with the sludge, regardless of the previous treatment. If the material is found to be dusty, workers should wear protective clothing and use appropriate respiratory equipment. Proper ventilation and dust control are important.

**Operation & Maintenance** The mixture must be carefully designed so that it has the proper C:N ratio, moisture and oxygen content. If facilities exist, it would be useful to monitor helminth egg inactivation as a proxy measure of sterilization. A well-trained staff is necessary for the operation and maintenance of the facility. Maintenance staff must carefully monitor the quality of the input material, and keep track of the inflows, outflows, turning schedules, and maturing times to ensure a high quality product. Forced aeration systems must be carefully controlled and monitored.

Turning must be periodically done with either a front-end loader or by hand. Robust grinders for shredding large pieces of solid waste (i.e., small branches and coconut shells) and pile turners help to optimize the process, reduce manual labour, and ensure a more homogenous end product.

#### Plus & Minus

- + Relatively straightforward to set up and maintain with appropriate training
- + Provides a valuable resource that can improve local agriculture and food production
- + A high removal of helminth eggs is possible (< 1 viable egg/g TS)
- + Can be built and repaired with locally available materials
- + Low capital and operating costs
- + No electrical energy required
- Requires a large land area (that is well located)
- Long storage times
- Requires expert design and operation by skilled personnel
- Labour intensive
- Compost is too bulky to be economically transported over long distances

#### FACILITY DESIGN FOR SLUDGE STORAGE:

A facility space preferably shaded and for 200 m<sup>2</sup> may be provided near to the entrance for cocomposting purpose. The product can then be transported and used in the parks and other horticulture areas. The space is to be provided with a shade made of steel frame and GRP material allowing sunlight to the compost area. This facility is optional may be adopted based on market study.

### **DIMENSIONING OF VARIOUS UNITS:**

 Screen Channel: (2 nos.) One sludge receiving chamber of 1.50 m x 1.50 m clear size will be provided 0.6 m (0.3 m SWD) x 3.0 m Bar screen 1 m wide x 1 m depth – MOC: SS 316 Angle of placement to horizontal 45°, placed on a support channel for easy maintenance. Feeder channel and bar screen shall be built above ground. Unloading height shall be between 2 to 3 meters above ground. Channel to be supported on short columns Material of construction: R.C.C (M25)

### 2. Settler-cum-thickener: (4 nos.)

L x B x D = 7 m x 2.5 m x 2.55 m (depth at outlet including FB) Bottom slope 2% reverse. Pump / sludge pit size 1000 mm x 1000 mm Material of construction: R.C.C (M25) Construction is over ground provided the level permits. Baffles to be placed at 1 m from both ends across the width for flow and scum control. Emptying period is once every 10 days. Emptying to be carried out through pump to the SDBs. All piping shall not be less than 150 mm  $\phi$ Twin settlers to be provided with common header channel Lime addition can be done in the header channel, if required. A walking platform 1000 mm wide to be built all around the settler for maintenance.

## 3. Other Ancillary Units:

- 1. Space for sludge storage: a minimum of 200 m<sup>2</sup> shall be provided
- 2. One production well and one overhead tank of 5000 litres capacity shall be provided.
- 3. 1.00 km road network
- 4. 720 m boundary wall
- 5. Yard lighting arrangement.

#### **STRUCTURAL DESIGN OF COMPONENTS:**

The major components which shall require a structural detailing are;

- 1. Screen channel
- 2. Settling cum thickening tank

Certain ancillary items are required to support the operational requirement of the septage plant. They are;

1. One 800 mm size deep production well and one 5000 litres capacity GRP / HDPE / UPVC overhead tank installed on the building roof.

#### **Design Consideration:**

- The settling tank shall be designed partly underground (the hopper part) and shall be subject to active earth pressure. Therefore, the wall shall be subject to moments with restraint bottom. Ordinarily, in non-traffic sections there will not be any surcharge load due to traffic.
- 2. In case of ABR, the tanks shall be designed as vessels in series and underground. The inner partitions are subject to water load on one side. The outer walls are subject to active earth load under tank empty conditions. All wall and partitions shall be RCC.
- 3. The minimum SBC of the soil has been considered to be more than 50.00 kN/m<sup>2</sup>. In case of drying bed, it has a large area for distributing the load, hence it is generally considered safe against settling.
- 4. Wall section of each channel is designed to establish the structural dimensions. The design is based on limit state method and the sections are designed under the limit state of serviceability.
- 5. The entire internal area is plastered (Base, Wall) in order to avoid honeycomb and rough patches that may affect the Manning's co-efficient adopted in the hydraulic design. C.I or any durable type rungs are provided on the wall section for ease of entry.
- 6. Following design principles and data are considered for design of the section;

a.	Grade of concrete:	M25
b.	Grade of steel:	F <sub>e</sub> 500
C.	Angle of internal friction, Φ:	33°
d.	Active Earth Pressure Co-efficient:	$1-\sin \Phi/1+\sin \Phi = 0.33$
e.	Soil Density:	19 kN/m <sup>2</sup>
f.	$X_{u,\text{max}}/d$ for M25: for $F_e500$	0.46
g.	Factored load for steel at collapse:	1.15
h.	Factored load for concrete at collapse:	1.5

i. SBC of soil:	> 50 kN/m² (50 kN/m² adopted)
j. M <sub>u, lim</sub> for balanced section:	$0.36 f_{ck}(x_{u, max}/d)(1-0.416 x_{u, max}/d) bd^2$
k. Minimum surcharge loading on walls:	20 kN/m <sup>2</sup>
I. $R_u$ , section constant for $F_e 500$ :	0.1339f <sub>ck</sub>
m. M <sub>u</sub> /bd <sup>2</sup> :	0.87f <sub>y</sub> (1-f <sub>y</sub> p / f <sub>ck</sub> )
n. For axially loaded short columns, $P_u$	$0.4 f_{ck}.A_c + 0.67 f_{y}.A_{sc}$

#### Screen Channel:

#### Wall:

The screen channel will be supported on a short column with a maximum spacing of 3 meters.

Depth of channel:	600 mm
Clear width:	300 mm
Assume side wall thickness, D:	100 mm
Water pressure:	0.6 x 10 = 6 kN / m <sup>2</sup>
Max moment on the wall:	0.33 x 0.5 x 6 x 0.6 = 0.594 kN – m
M <sub>u</sub> :	0.594 x 1.5 = 0.891 kN – m
d <sub>u</sub> :	√(0.891 x 1000 / 3.348) = 16.31 mm
by placing the steel at the center of	the section, $d_u = 50 \text{ mm}$
$M_u/bd^2 = 0.891 \times 1000 / 50^2 = 0.356$	64, P <sub>t</sub> = 0.082 (Table – 3, SP-16)
Tensile reinforcement, $A_{st}$ = 0.082 x	x 1000 x 100 / 100 = 82 mm <sup>2</sup>
Minimum tensile reinforcement = 0.	85 x 1000 x 100 / 500 = 170 mm²
Provide minimum reinforcement usi	ng #8 mm bars @ 50.24 x 1000 / 170 = 295.5 mm c/c
Actual spacing @ 250 mm c/c may	be provided.
Transverse bars at same spacing m	nay be provided.
<u>Base slab:</u>	
Width of slab = 300 + 200 = 500 mr	n
Udl on slab = 0.3 x 0.6 x 10 + 0.2 x	0.5 x 25 + 0.1 x 2 x 0.6 x 25 = 7.3 kN/m
Consider maximum span of slab = 3	3.0 m
Moment, M = 7.3 x 3 <sup>2</sup> / 8 = 8.2125 k	(N.m
M <sub>ultimate</sub> = 1.5 x 8.2125 = 12.32 kN.m	1
$d_u = \sqrt{(12.32 \times 1000 / 3.348)} = 60.66$	6 mm, provide an overall depth of 150 mm,
d <sub>u</sub> = 75 mm, M <sub>u</sub> /bd <sup>2</sup> = 12.32 x 1000	/ 75² = 2.19, Pt = 0.569 (Table – 3, SP-16)
A <sub>st</sub> = 0.569 x 1000 x 75 / 100 = 426	.75 mm <sup>2</sup>
Using #10 mm bars, spacing = 78.5	5 x 500 / 426.75 = 91.97 mm, provide @ 75 mm c/c.
Transverse bars of #8 mm may be	provided @ 250 mm c/c

#### Cantilever Beam:

Two channels will be provided without any gap i.e. with one common partition wall of 100 mm thick RCC. Member. Length of cantilever = 50 + 300 + 100 = 0.45 m

Assuming a 200 x 200 section

-24-

Superimposed load on each column =

(3 x 0.15 x 0.9 x 25 + 3 x 0.1 x 0.6 x 3 x 25 + 0.2 x 0.2 x 0.9 x 2 x 25 + 0.6 x 0.6 x 10 x 3) / 2 = 18.11 kN

Udl on one cantilever = 18.11/0.45 = 40.25 kN/mMax moment =  $40.25 \times 0.45^2 / 2 = 4.075 \text{ kN.m}$   $M_u = 1.5 \times 4.075 = 6.11 \text{ kN.m}, d_u = \sqrt{(4.075 \times 10^6 / 200 \times 3.348)} = 78 \text{ mm}$ Effective depth taken = 200 - 50 - 6 = 144 mm (OK)  $M_u/bd^2 = 4.075 \times 10^6 / 200 \times 144^2 = 0.983, P_t = 0.23, A_{st} = 0.23 \times 200 \times 144 / 100 = 66.24 \text{ mm}^2$ Provide #12 mm 3 nos,  $A_{st} = 3 \times 113 = 339 \text{ mm}^2$  (OK) # 8 mm 2-legged stirrups may be provided @ 200 mm c/c.

#### Design of column:

Height of the column = 1.5 m Section: 250 mm x 250 mm Load on each column =  $18.11 + 1.5 \times 0.0625 \times 25 = 20.45 \text{ kN}$  $e_{min} = (I/530) + (D/30) = (1500/530) + (250/30) = 11.16 \text{ mm}$ Minimum eccentricity =  $0.05D = 0.05 \times 250 = 12.5$  mm which is within 20 mm. (Clause 25.4, IS 456/2000)  $P_u = 0.4f_{ck}.A_c + 0.67f_y.A_{sc}$  $1.5 \times 20.45 \times 10^3 = 0.4 \times 25 \times (250 \times 250 - A_{sc}) + 0.67 \times 500 \times A_{sc}$ 

 $\Rightarrow$  30675 = 625000 - 10A<sub>sc</sub> + 335A<sub>sc</sub>

The above equation provides a negative  $A_{sc}$  which means, the concrete can take the entire load. However, minimum reinforcement of 0.8% is to be provided.

 $A_{sc} = 0.008 \text{ x } 250^2 = 500 \text{ mm}^2$ , #16 mm bars 2 nos and #12 mm 2nos may be provided. #8 mm tie may be provided @ 150 mm c/c

#### Isolated footing of uniform depth:

Load, W = 20.45 kN, W' = weight of footing = 20% of W = 6.09 kN Footing area 'A' = (20.45 + 6.09) = 26.54 kN / 50 = 0.53 m<sup>2</sup> = 0.73 m x 0.73 m Provide 1.0 m x 1.0 m area. Net upward pressure under factored load P<sub>0u</sub> = 1.5 x 20.45 / 1 = 30.675 kN/m<sup>2</sup>  $X_{u,max}/d = 0.46$  for F<sub>e</sub> = 500  $R_u = 0.36 \times 25 \times 0.46(1 - 0.416 \times 0.46) = 3.3478$   $M_u = P_u x (B/8) \times (B - b)^2 \times 10^6 = N$ -mm = 30.675 x 1/8 x (1 - 0.25)<sup>2</sup> x 10<sup>6</sup> = 2.16 x 10<sup>6</sup> N-mm  $d_u = \sqrt{[(2.16 \times 10^6) / (3.3478 \times 1000)]} = 25$  mm which is small. We shall therefore provide an overall thickness of 300 mm and 0.12% steel in the base. Allowable load transfer at base  $\sqrt{A_1/A_2} = 2$   $A_1 = 62500$  mm<sup>2</sup>,  $A_2 = [250 + 2 \times (2 \times 300)]^2 = 2102500$  mm<sup>2</sup>  $\sqrt{A_1/A_2} = 1 < 2$  OK Permissible bearing stress = 0.45 x f<sub>ck</sub> x  $\sqrt{A_1/A_2} = 0.45 \times 25 \times 1 = 10$  N/mm<sup>2</sup> Actual bearing pressure = 30.68 x 1000 / 250<sup>2</sup> = 0.49 N/mm<sup>2</sup>, hence safe.

#### Design of settling tank:

Length of tank = 7 m, width = 2.5 m, SWD = 2.55 m Concrete M25,  $\sigma_{cbc}$  = 8.5 N/mm<sup>2</sup>, m = 280 / (3 x 8.5) = 10.98,  $\sigma_{st}$  = 130 N/mm<sup>2</sup>  $k = (10.98 \times 8.5) / [(10.98 \times 8.5) + 130] = 0.418$ j = (1 - k/3) = 0.861, R = 0.5 x 8.5 x 0.418 x 0.861 = 1.53 L/H = 2.75, B/H = 1, values within 3 for L/H in IS 3370 Pt-4. Hence analysis, based on IS method shall be carried out. Long wall: Water load at base =  $10 \times 2.55 = 25.5 \text{ kN/m}^2$ , the walls shall be subject to a cantilever moment with max value at base =  $0.117 \times 10 \times 2.55^3 = 19.40 \text{ kN-m}$  (Tension on water face) Direct tension on the long walls =  $10 \times (2.55 - 2.55/4) \times 2.5/2 = 23.91 \text{ kN}$  $d = \sqrt{19400 / 1.53} = 112.60 \text{ mm}$ Provide a thickness of 250 mm at base uniformly tapered to 150 mm at the top. The short walls will also have the same dimensions. Weight of walls = 2 x 0.2 x 7 x 25 x 2.55 + 2 x 0.2 x 2.5 x 2.55 + 20% x (2 x 0.2 x 7 x 25 x 2.55 + 2 x 0.2 x 2.5 x 25 x 2.55) + 2 x 7 x 10 x 2.5+ 0.2 x 17.5 x 25 = 728.20 kN Area of tank =  $36.25 \text{ m}^2$ , pressure =  $728.20 / 17.5 = 41.60 \text{ kN} / \text{m}^2 < 50 \text{ kN} / \text{m}^2$  (OK) Max horizontal moment in short wall =  $0.078 \times 10 \times 2.55^3 = 12.93 \text{ kN-m} < 19.40$ , hence the vertical moment is governing. Reinforcement for long walls: A<sub>stb</sub> = 19.40 x 1000 x 1000 / (130 x 0.861 x 220) = 787.83 mm<sup>2</sup> Total steel =  $787.83 \text{ mm}^2$ , steel on each face =  $393.9 \text{ mm}^2$ Minimum steel in horizontal direction = 0.0012 x 1000 x 200 = 240 mm<sup>2</sup> Provide vertical steel # 12 mm bars, at 113 x 1000 / 393.9 = 286.86 mm, provide @ 250 mm c/c Provide horizontal steel # 8 mm at 209 mm c/c, provide at 200 mm c/c Reinforcement for short wall: The same reinforcement as provided for the long wall shall also be provided in the short wall. Max bending tension =  $19.4 \times 1000 \times 6 / 250^2 = 1.86 \text{ N/mm}^2 > 1.8 \text{ kN/mm}^2$ Provide base thickness of 300 mm uniformly tapered to 150 mm at top Max bending tension at base =  $19.4 \times 1000 \times 6 / 350^2 = 1.29 \text{ N/mm}^2 < 1.8 \text{ kN/mm}^2$ Max direct tension = 23910 / (1000 x 300) = 0.0797 N/mm<sup>2</sup>

(1.29/1.8) + (0.0797/1.3) = 0.78 < 1 (OK), the section remains under un-cracked condition.

Reinforcement on both faces and both direction should be provided at the above spacing in a staggered fashion.

The base slab shall transmit water load direct to the soil.

The slab thickness may be adopted as 250 mm with nominal reinforcement using #10 mm bars @ 200 mm c/c on both directions at bottom face.

#### ECNOMIC AND FINANCIAL ASPECTS

For any project to be economically viable, its financial status needs to be analysed. According to market principles and growth of economy it is necessary that any investment shall produce some tangible benefits in financial terms. The benefits may be direct or indirect and these are to be examined with relation to the investment made in the project. Even though wastewater treatment may not produce appreciable financial viability, the methods of economic analysis such as cost-benefit or break-even point, are important, and requires to be worked out to examine the future sustainability of the project. The annual cost method, which includes depreciation on capital investment and operational costs, appears to be more apt as an economic indicator. With this method it is easy for the polluter to include expenses such as discharge fees, or income from reuse of by-products on an annual base, to get a comprehensive picture of the economic implications.

The annual cost method could also be used for estimating social costs and benefits. The economic impact of treatment on the environment and on public health is related primarily to the context in which a treatment plant operates. For example, if properly treated wastewater is discharged into a river that is already highly polluted the yield from fishing will surely not improve. On the contrary, if all the inflows into the receiving water were to be treated to the extent that the self-purifying effect of the river would allow the fish to grow, this would have considerable economic impact. This economic impact of a cleaner river is crucially dependent on the total number of treatment plants installed along the river, and not only on the efficiency of one single plant. Similarly, in arid and semi-arid areas, use of effluent for land irrigation can considerably improve the economy and growth.

#### Capital Cost:

#### a. Cost of Land

Available literature on the subject reveals that for economic calculation the value of land remains the same over years and thus, land has unlimited lifetime. However, the price of land is never stable. It usually goes up in times of growth and may go down in times of political turbulence. In reality, the actual availability of land is far more important than the price; new land will rarely be bought only for the purpose of a treatment plant. The density of population usually determines the price of land. Land is likely to cost more in areas with a high population density and vice versa. The choice of treatment system is severely influenced by these facts.

In reality, the cost of land may or may not be essential to the comparison between different treatment systems. Wide differences in the cost of land notwithstanding, it may contribute in the range of 80% of the total cost of construction. It follows that at least in theory, the choice of sand filters and of ponds will be more affected by the price of land than compact anaerobic digesters. In any case, it is most likely that where land prices are high, compact tanks - not ponds and filters - will be the natural choice. *Alaerts et al* assume that ponds are the cheapest alternative when the cost of land is in the range of less than 15 US\$/m<sup>2</sup> in case of post treatment and 3 - 8 US\$/m<sup>2</sup> in case of full treatment. Such figures nonetheless have always to be checked locally.

#### b. Cost of Construction

Annual costs are influenced by the lifetime of the hardware. It may be assumed that building and ground structures have a lifetime of 20 years; while filter media, some pipelines, manhole covers, etc. are only likely to last for 10 years. Other equipment such as valves, gas pipes, etc., may stay durable for 6 years. Practically it suffices to relate any structural element to any one of these three categories. It is assumed that full planning costs will reoccur at the end of the lifetime of the main structure, i.e. in about 20 years. In any individual case, the costs of planning can be estimated. For dissemination programmes, it may be assumed that planning will be carried out by a local engineering team of sound experience to whom the design and implementation of DEWATS is a routine matter. However, this might not be so in reality. At the contrary, of all costs, engineering costs are likely to be the most exorbitant and to remain so until such time as the level of local engineering capacity improves. An estimation of planning workdays for senior and junior staff forms the basis of calculation to which 100% may be added towards acquisition and general office overheads. Transport of personnel for building supervision and sample taking - and laboratory cost for initial testing of unknown wastewater's must also be included.

#### c. Running Costs

Running expenses include the cost of personnel for operation, maintenance and management, including monitoring. Cost maybe based on the time taken by qualified staff (inclusive of staff trained on the job) to attend to the plant. The time for plant operation is normally assessed on a weekly basis. In reality, the time estimated for inspection and attendance would hardly call for additional payment to those staff who are permanently employed. The case would be different for service personal that is specially hired. Facilities that are shared, as in the case of 5 to 10 households joining their sewers to one DEWATS, are likely to be10% cheaper than individual plants. However, operational reliability of such a facility cannot be guaranteed if someone is not specially assigned to the task of maintenance. Cost for regular attendance could be higher for open systems such as ponds or constructed wetlands due to the occasional damage or disturbance by animals, stormy weather or falling leaves. The cost of regular de-sludging will be higher for tanks with high pollution loads, than for ponds which receive only pre-treated wastewater. The cost of cleaning the filter material is not considered to be running cost as these costs are taken care off by the reduced lifetime of the particular structure. So also the cost of energy and chemicals that are added permanently are not included, as such costs are not typical of DEWATS.

#### Income from Wastewater Treatment

The calculation of income from by-products or activities related to wastewater treatment calls for careful selection of the right economic parameters. In case of septage biogas is not an option since the septage is partly digested and has lost most of its potential in producing the bio-gas. Therefore, the income may have to be channelized trough sale of effluent and dried sludge as fertilizer / manure. The size and organisation of the farm together with the marketing of the crops would be important parameters to consider.

parks after treatment and sludge as manure in public parks etc.

-29-

## ABSTRACT

SI. No.	Component	Amount (Rs)
Α	Capital Works	
1	Sludge receiving chamber	1,01,300.00
2	Screen Chamber	1,13,700.00
3	Settling -cum- Thickening Tank	20,16,200.00
4	Other Ancillary Units	1,51,99,200.00
	Sub total	1,74,30,400.00
	Add 1% contingency	1,74,304.00
	Total (A)	1,76,04,704.00
	Operation & Maintenance for 5 years (B)	84,32,350.00
	Grand Total	2,60,37,054.00
	Say Rs	. 2,60,37,000.00

(Rupees two crore sixty lakh thirty seven thousand) only

	Scree	en Ch	namber					
RCC M- 25								
Column:	2 x 0.25m x 0.25 m x 1.5m =				=		0.19	cum
Cantilever beam:	0.2m x 0.2m x (3.0m + 0.9m)				=		0.16	cum
Base slab:	3.0 m x 0.9 m x 0.15 m				=		0.41	cum
Footing:	2 x 0.13m x 1.0 m x 1.0m				=		0.26	cum
Wall:	3 x 0.1m x 0.6m x 3.0 m				=		0.54	cum
							1.56	cum
Centering &								
shuttering		Rs.60	071.60/cum		=	Rs.	9471.70	
Column +								
cantilever beam								
Qty	0.35 cum							
c/s @ 10								
sqm/cum =	0.35 x 10 = 3.50 sqm@Rs.534	4.10/s	qm =		1	Rs.	1869.35	
Base slab								
Quantity =	0.41 cum							
C/s @ 0.41 x 2 = 0.8	82 sqm @ Rs. 95.20/sqm				=	Rs.	78.06	
Footing								
Quantity =	0.26 cum							
C/S @ 1.5 sqm/								
cum =	0.39 sqm @ Rs. 95.20/sqm				=	Rs.	37.13	
Wall								
Quantity =	0.54 cum							
	um = 1.08 sqm @ Rs. 454.40/sc	ım			=	Rs.	490.75	
HYSD								
reinforcement								
1.56 cum @ 1qtl/ c	um = 1.56 qtl @ Rs.5457.30 /q	tl			=	Rs.	8513.39	
Sand Filling								
2 x 1.0m x 1.0m x 0	.15m = 0.3 cum							
	@ Rs. 658.40/cum				=	Rs.	197.52	
PCC (1:2:4)								
2 x 1.0m x 1.0m x (	0.10 m = 0.2 cum							
	@ Rs. 6121.80 / cum			1	=	Rs.	1224.36	
				1		Rs.	21882.26	
Add for earth work	, back filling & disposal of surp	lus	1	1				
earth 15% of civil	, <u> </u>							
work						Rs.	3282.34	
						Rs.	25164.60	
Add cost of cost of	bar screen (1 m x 1 m) =					Rs.	88,500.00	
							113664.60	
				Say		Rs.	113700.00	

	Settling	g cum Thick	ening Tank (2 No	os.)			
				<u> </u>			
RCC M25							
Baffle wall	2 x 2 x 2.5 m	n x 0.6 m x 0.1		=		0.60	cum
Tank wall	2 x 2 x (7.40r	n + 2.90m) x 2.	55m x0.2m	=		21.01	cum
Tank Base	2 x 7.50m x3	.00m x0.25m		=		11.25	cum
						32.86	cum
	@ Rs.6071.6	50/cum		=	Rs	199512.78	
<b>Cantering &amp; Shutterin</b>	Ig						
Wall Quantity = 21.61	cum						
	@ 2.00 sqm,	/cum 43.22 sqn	n @ Rs.454.40	=	Rs	19639.17	
Page	@1 E0.arm/a	=16.88	@Do 05 00	=	Da	1606.09	
Base HYSD reinforcement	@1.50sqm/c	um sqm	@Rs.95.20		Rs	1606.98	
Quantity = 32.86 cum							
Quantity - 52.00 CUM		= 32.86 Qtl @ R	s 5/157 20	=	Rs	179326.88	
		- 32.00 QU @ K	3. 3437.30		5	1/9220.00	
Sand filling							
Sanu ming	2 x 7 Em x2 0m	$\sim$ 0.15 m = 6.7	5 cum @ Rs. 658.40	=	Rs	4444.20	
	2 x 7.5111 x 5.011	1 X U.15 III – 0.7	5 Culli @ KS. 056.40	-	<u> </u>	4444.20	
DCC (1.2.4)							
PCC (1:2:4)		).1m = 4.5cum	@ Pc 6121 90	<u> </u>	Be	27548.10	
	2 X 7.5 X 3.0 X (	J.1m = 4.5cum	@ KS.0121.80	=	Rs	<b>432078.11</b>	
						432078.11	
Add 1E% of CW for E/			luc oorth		Be	64811.72	
Add 15% of CW for E/	VV, DACK HIING & C			=	Rs.	<b>496889.83</b>	
						490869.85	
Add for piping 20% of	above			=	Rs.	99377.97	
				-	1.3.	55577.57	
Add for sludge pump (	(2 nos.)	1					
@ Rs. 50,000/E					Rs.	100000.00	
<u>e</u> noi 56,666, 2					Rs.	696267.80	
Walk way 1000m wid	e all around						
S/s Hand-railing 76m							
.,	@Rs. 3392.00	)/ mtr			Rs.	257792.00	
Sand filling = 40 sqmx		,					
		=6 cum @ F	S.658.40		Rs.	3950.40	
						0,10	
PCC (1:2:4) = 40 sq	m x0 .1m						
	4.0cum						
		@ Rs. 6121	.80		Rs.	24487.20	
Chequered tile =	1				1.3.	27707.20	
	40sqm @ Rs. 64	41 10			Rs.	25644.00	
1							1
		11.10			Rs.	1008141.40	

	Other Ancillary units									
1	Space for s	ludge stor	age							
	200 sqm @ Rs. 2800/sqm =						5,60,000.00			
	Shed for drying beds 960 m <sup>2</sup> @ Rs. $3500/m^2$ =						33,60,000.00			
2	One produ	ction well	with OHT of	5000 ltr. capacity	y					
a	Production	well with	s/s pump se	t		Rs	3,00,000.00			
	OHT of 500	0 ltr. capa	icity with pip	ing work @ Rs.						
b	b 7/1ltr.					Rs.	35,000.00			
С	Staging for	OHT	1	1		Rs.	15000.00			
3	Yard lightin	g				Rs.	6,50,000.00			
4	Internal roa	ad (3.5 m v	width)							
	1000 mtr.	@ Rs. 513	5.20			Rs.	51,35,200.00			
5	Protection	wall arour	nd the SeTP s	ite- 720 mtr. @	Rs.	Rs.	26,44,000.00			
	3700.00 / mtr									
	Site Develo	pment, pl	antation, lan	dscaping, Lab eq	Juip					
6	etc.					Rs.	25,00,000.00			
				T	otal:	Rs.	15199200.00			

### Puri

#### ANALYSIS (2016-17)

SI. No.	Description of items.	Qnty.		Unit	Rate	Amount	Remarks
					in Rs.	in Rs.	
1	Earth work in ordinary soil within 50m initial lead & 1.5m initial lift including dressing and levelling of the foundation trenches etc. all complete as per direction of Er-in - charge.						
	Per 100cum						
	Man mulia	16.00	Nos	Each	200.00	3200.00	
	Female mulia	16.00	Nos	Each	200.00	3200.00	
					А	6400.00	
	O.H.C. 7.5% on (A)					480.00	
	CP. 7.5% on (A)					480.00	
				Total		7360.00	
	add for dressing and leveling	20%				1472.00	
				Total		8832.00	Per 100cum
					Cess-1%	88.32	
						8920.32	Per 100cum
						89.20	per cum
2	Earth work in hard soil within 50m initial lead & 1.5m initial lift including dressing and levelling of the foundation trenches etc. all complete as per direction of Er-in - charge.						
	Per 100cum						

	Man mulia	21.50	Nos	Each	200.00	4300.00	
	Female mulia	21.50	Nos	Each	200.00	4300.00	
					A	8600.00	
	O.H.C. 7.5% on (A)					645.00	
	CP-7.5% on (A)					645.00	
				Total		9890.00	
		Cess-1%				98.90	
				Total		9988.90	Per 100cum
3	Earth work in slushy soil per 100cum						
	Per 100cum						
	Man mulia	21.00	Nos	Each	200.00	4200.00	
	Female mulia	23.00	Nos	Each	200.00	4600.00	
					A	8800.00	
	O.H.C. 7.5% on (A)					660.00	
	CP-7.5% on (A)					660.00	
				Total		10120.00	
		Cess-1%				101.20	
				Total		10221.20	Per 100cum
4	Earth work in excavation in foundation						
	in all kind of soil						
	a) Earth work in all kinds of soil per 100cum					10698.45	
	b)						
	b) Add for levelling & dressing				20%	2139.69	
						12838.14	
					Cess-1%	128.38	
						12966.52	per 100cum
					Say Rs.	129.70	Per cum
5	Filling in foundation & plinth with excavated						
	materials including watering & ramming as						
	directed by the Er-in charge.						
		Rate of earth					
		work			A	9123.33	
		2/3rd rate of (A)				6082.22	
					Total	6082.22	Per 100cum
					Cess-1%	60.82	
						6143.04	Per 100cum

						61.43	Per cum
6	, , ,						
	Filling in foundation & plinth with sand						
	watered						
	& rammed etc. all complete.						
	Per 100cum	40.00		<u> </u>	000.00	0.170.00	
	Man mulia	12.36	Nos	Each	200.00	2472.00	
	O.H.C. 7.5% on (A)					185.40	
	CP-7.5% on (A)					185.40	
				Total		2842.80	/100cum
					Per 1 cum	28.43	
	Cost of sand filling	1.00	cum	cum	44.00	44.00	
	Carriage of sand	1.00	cum	cum	579.44	579.44	
				Total		651.87	Per cum
					Cess-1%	6.51	
					Total	658.38	Per cum
					Say Rs.	658.40	Per cum
7	Cement concrete (1:3:6) with 4cm size crusher						
	broken hard granite metal including cost,						
	conveyance, royalties etc. all complete.						
	Material						
	Metal(4cm size)	0.96	cum	cum	742.00	712.32	
	Sand for filling	0.48	cum	cum	44.00	21.12	
	Cement	2.29	Qntl	Qntl	714.00	1635.06	
	Labours						
	Mason 2nd class	0.18	Nos	Each	240.00	43.20	
	Man mulia	2.50	Nos	Each	200.00	500.00	
	Female mulia	1.40	Nos	Each	200.00	280.00	
	O.H.C. + CP-15%					478.76	
	Carriage & royalties						
	Metal	0.96	cum	cum	760.18	729.77	
	Sand for mortar	0.48	cum	cum	579.44	278.13	

	Cement	2.29	Qntl	Qntl	16.90	38.70	
					Total	4717.06	Per cum
					Cess-1%	47.17	
					Total	4764.23	Per cum
					S	ay Rs.4764.20	
8	Cement concrete (1:4:8) with 4cm size crusher				_	- <b>-</b>	
	broken hard granite metal including cost,						
	conveyance, royalties etc. all complete.						
	Material						
	Metal(4cm size)	0.96	cum	cum	720.00	691.20	
	Sand	0.48	cum	cum	47.00	22.56	
	Cement	1.72	Qntl	Qntl	714.00	1228.08	
	Labours						
	Mason 2nd class	0.18	Nos	Each	240.00	43.20	
	Man mulia	2.50	Nos	Each	200.00	500.00	
	Female mulia	1.40	Nos	Each	200.00	280.00	
					А	2765.04	
	O.H.C. 7.5% on (A)					207.38	
	CP 7.5% on (A)					207.38	
					В	3179.80	
	Carriage & royalties						
	Metal	0.96	cum	cum	347.20	333.31	
	Sand for mortar	0.48	cum	cum	183.84	88.24	
	Cement	1.72	Qntl	Qntl	16.90	29.07	
					Total	3630.42	Per cum
					Cess-1%	36.30	
						3666.72	Per cum
9	Cement concrete (1:2:4) with 12cm size crusher						
	broken hard granite chips including cost,						
	conveyance, royalties etc. all complete.						
	Material						
	Chips (12mm size)	0.90	cum	cum	1151.00	1035.90	
	Sand for mortar	0.45	cum	cum	52.00	23.40	

Cement	3.23	Qntl	Qntl	714.00	2306.22	
Labours						
Mason 2nd class	0.68	Nos	Each	240.00	163.20	
Man mulia	3.20	Nos	Each	200.00	640.00	
Female mulia	1.40	Nos	Each	200.00	280.00	
				А	4448.72	
O.H.C. 7.5% on (A)					333.65	
CP 7.5% on (A)					333.65	
				В	5116.03	
Carriage & royalties						
Chips	0.90	cum	cum	347.20	312.48	
Sand for mortar	0.45	cum	cum	183.84	82.73	
Cement	3.23	Qntl	Qntl	16.90	54.59	
				Total	5565.82	Per
				Cess-1%	55.66	
					5621.48	
Cement concrete (1:1.5:3) with 12cm size crusher						
broken hard granite chips for R.C.C. work						
 including hoisting & laying etc. all complete.						
Material						

					Total	5565.82	Per cum
					Cess-1%	55.66	
						5621.48	
10	Cement concrete (1:1.5:3) with 12cm size crusher						
	broken hard granite chips for R.C.C. work						
	including hoisting & laying etc. all complete.						
	Material						
	chips	0.90	cum	cum	1151.00	1035.90	
	Sand for mortar	0.45	cum	cum	52.00	23.40	
	Cement	4.29	Qntl	Qntl	714.00	3063.06	
	Labours						
	Mason 2nd class	0.68	Nos	Each	240.00	163.20	
	Man mulia	3.20	Nos	Each	200.00	640.00	
	Female mulia	1.40	Nos	Each	200.00	280.00	
					А	5205.56	
	O.H.C. 7.5% on (A)					390.42	
	CP. 7.5% on (A)					390.42	
					В	5986.39	

	Carriage & royalties						
	Metal	0.90	cum	cum	347.20	312.48	
	Sand for mortar	0.45	cum	cum	183.84	82.73	
	Cement	4.29	Qntl	Qntl	16.90	72.50	
					Total	6454.10	Per cum
					cess-1%	64.54	
						6518.64	
11	Suppling, fitting & placing uncoated HYSD bar reinforcement complete as per drawing and technical specification including cost, conveyance of all materials etc. all complete.						
	Unit-1MT						
	Taking Output-1MT						
	Material						
	HYSD bars including 5% overlaps & wastage.	1.05	MT	MT	41655.00	43737.75	
	Binding wires	8	kg	kg	77.00	616.00	
	Labours						
	Mate	0.44	Nos	Each	220.00	96.80	
	Blacksmith(special)	3.00	Nos	Each	260.00	780.00	
	Man mulia	8.00	Nos	Each	200.00	1600.00	
					А	46830.55	
	O.H.C. 7.5% on(A)					3512.29	
	CP. 7.5% on(A)					3512.29	
	Carriage & Royalty	1.05	mt		169	177.45	
					В	54032.58	Per MT
		Rate per 1qntl.			Total	5403.26	Per qntl
		Cess 1%				54.03	
					Rate per qtl	5457.29	
					Say	Rs.5457.30	Per qntl
12	Rigid & smooth centering & shuttering for R.C.C. works including false work & dismantling them after casting including cost of materials complete in ground floor <b>i)Roof slab, landing &amp; chajjas up to 4.3m</b>						•
	height. Details for 9sqm.						

Non sal wood scantling	0.112	cum	cum	19640.00	2199.68	
Planks 38mm	0.34	cum	cum	19640.00	6677.60	
120mmdia bullah	56.00	mtr	mtr	100.00	5600.00	
carriage of wood	1.142	1.25	cum	135.20	154.40	
		cum		А	14631.68	
		1/10th				
Considering 10 times use of the materials for		of (A)		В	1463.17	
use once						
Carpenter 2nd class	2.75	Nos	Each	240.00	660.00	
Semiskilled mulia	2.75	Nos	Each	220.00	605.00	
				С	2728.17	
O.H.C. 7.5% on (C)					204.61	
CP. 7.5% on (C)					204.61	
				D	3137.39	
	Rate per 1sqm.			E	348.60	Per sqm.
				Cess-1%	3.49	
					352.09	Per sqm.
				Say	Rs.352.10	
ii)R.C.C. foundation & plinth band, footings, bases of columns etc.						
Details for 10sqm.						
25mm thick non sal planks	0.267	cum	cum	19640.00	5243.88	
Non salbullah 80mmdia for strusting	12.6	mtr	mtr	48	604.80	
carriage of wood	0.3284	cum	cum	135.2	44.40	
				A	5893.08	
		1/10th				
Considering 10 times use of the materials for		of (A)		В	589.31	
use once						
Carpenter 2nd class	0.50	Nos	Each	240.00	120.00	
Semiskilled mulia	0.50	Nos	Each	220.00	110.00	
				С	819.31	
O.H.C. 7.5% on (C)					61.45	
Cp. 7.5% on (C)					61.45	
				D	942.21	
	Rate per 1sqm.				94.22	Per sqm.
	· · ·			Cess-%	0.95	
					95.17	

				Say Rs.	95.20	Per sqm
iii)R.C.C. beams & columns.						
Details for 4.2sqm.						
38mm thick non sal planks	0.218	cum	cum	19640.00	4281.52	
120mmdia bullah	15.2	mtr	mtr	100.00	1520.00	
Sal bullah 80mmdia for bracing	8	mtr	mtr	100.00	800.00	
carriage of wood	0.456	cum	cum	135.20	61.65	
				A	6663.17	
Considering 10 times use of the materials for		1/10th of (A)		В	666.32	
use once						
Carpenter 2nd class	2.75	Nos	Each	240.00	660.00	
Semiskilled mulia	2.75	Nos	Each	220.00	605.00	
				С	1931.32	
O.H.C. 7.5% on (C)					144.85	
Contractors profit@7.5%					144.85	
				D	2221.01	
	Rate per 1sqm.			E	528.81	Per sqm.
				<u>Cess@1%</u>	5.29	
				Say Rs.	534.10	Per sqm.
iv)R.C.C. lintels.						
Details for 7.8sqm.						
38mm thick non sal planks	0.413	cum	cum	19788.00	8172.44	
120mmdia non salbullah	21	mtr	mtr	56.00	1176.00	
carriage of wood	0.689	cum	cum	80.00	55.12	
				А	9403.56	
Considering 10 times use of the materials for		1/10th of (A)		В	940.36	
use once						
Carpenter 2nd class	1.25	Nos	Each	240.00	300.00	
Semiskilled mulia	1.25	Nos	Each	220.00	275.00	
				С	1515.36	
O.H.C. 7.5% on ( C )					113.65	
<u>CP@1.5%</u>					113.65	
				D	1742.66	
				<u>Cess@1%</u>	17.43	
					1760.09	
	Rate per 1sqm.				225.65	Per sqm.

	v) RCC wall and fins including attached pilasters in ground floor						
	Data for 23.90 sqm.						
Α	Materials						
	38 mm thick non sal planks	0.954	cum	cum	19640.00	18736.56	
	Non sal wood scantling	0.269	cum	cum	19640.00	5283.16	
	120 mm dia dia non sal bullah	100.800	cum	cum	70.00	7056.00	
	Carriage of wood	2.461	1 cum	cum	135.20	332.73	
		Total				31408.45	/10 times
	Considering 10 times use of the materials, for use once.					3140.84	/ 1 time
b	Labour						
	Carpenter (2 <sup>nd</sup> class)	13.500	Each		240.00	3240.00	3240.00
	Semi skilled mulia	13.500	Each		220.00	2970.00	2970.00
С	Overhead charges @ 7.5 % on (a+b)					9350.84	701.31
	Contractors profit @ 7.5 % on (a+b+c)						701.31
		Total					
							10753.47/23.9 sqm
	Add labour cess 1%						107.53
							10861.01/23/9 sqm
	Rate per 1 sqm including 1% labour cess						454.44/ sqm.
13	Fly Ash bricks masonry in CM (1:6) using fly ash						
	brick of size 25cmx12cmx8cm including cost						
	conveyance, royalties of all materials etc. all						
	complete.						
	Labours						
	Mason special	0.35	Nos	Each	260.00	91.00	
	Mason 2nd class	1.05	Nos	Each	240.00	252.00	
	Man mulia	1.41	Nos	Each	200.00	282.00	
	Female mulia	1.41	Nos	Each	200.00	282.00	
	Preparing mortar & getting water etc.	0.14	Nos	Each	200.00	28.00	
	Material						
	Fly ash Bricks (25cmx12cmx8cm size)	350	Nos	1000	4910.00	1718.50	
				Nos			

	Sand (screened & washed)	0.28	cum	cum	52.00	14.56	
	Cement	0.672	qntl	qntl	714.00	479.81	
					A	3147.87	
	O.H.C. 7.5% on (A)					236.09	
	CP. 7.5% on (A)					236.09	
					В	3620.05	
	<u>Carriage &amp; royalties</u>						
	Fly ash Bricks (25cmx12cmx8cm size)	350	Nos	1000	505.40	176.89	
				Nos			
	Sand for mortar	0.28	cum	cum	183.84	51.48	
	Cement	0.672	qntl	qntl	16.90	11.36	
					Total	3859.77	Per cum
					Cess-1%	38.60	
						3898.37	Per cum
14	Fly ash brick masonry in CM (1:6) using fly ash						
	brick of size 25cmx12cmx8cm including cost						
	conveyance, royalties of all materials etc. all						
	complete.						
		Rate of F&P. per	cum.			3859.77	
		Add for super stru	icture			33.00	
					Total	3892.77	Per cum
15	Brick works with K.B. bricks having crushing strength between 100kg/sq.cm to 149kgsq.cmin C.M. (1:8) in foundation & plinth including cost, conveyance, royalties of all materials etc. all complete						
	Labours						
	Mason special	0.35	Nos	Each	260.00	91.00	
	Mason 2nd class	1.05	Nos	Each	240.00	252.00	
	Man mulia	1.41	Nos	Each	200.00	282.00	
	Female mulia	1.41	Nos	Each	200.00	282.00	
	Preparing mortar & getting water etc.	0.14	Nos	Each	200.00	28.00	
	Material						

	K.B. Bricks (25cmx12cmx8cm size)	350	Nos	1000	5692.00	1992.20	
				Nos			
	Sand (screened & washed)	0.28	cum	cum	51.00	14.28	
	Cement	0.501	qntl	qntl	651.60	326.45	
					A	3267.93	
	O.H.C. 10% on (A)					326.7932	
					В	3594.72	
	Carriage & royalties						
	K.B. Bricks (25cmx12cmx8cm size)	350	Nos	1000	687.30	240.56	
	Sand for mortar	0.28	cum	cum	183.84	51.48	
	Cement	0.501	qntl	qntl	16.90	8.47	
					Total	3895.22	Per cum
16	Brick works with K.B. bricks having crushing						
	strength between 100kg/sq.cm to 149kgsq.cm						
	in C.M. (1:8) in super structure including cost,						
	conveyance, royalties of all materials etc. all						
	complete.						
		Rate of F&P. p	per cum.			3895.22	
		Add for super	structure			3093.22	
						33.00	
					Total	3928.22	Per cum
					cess-1%	38.93	
						3928.22	Per cum
17	12mm thick cement plaster (1:6) over brick						
	work including cost, conveyance, royalties of						
	all materials etc. complete.						
	Material						
	Sand for mortar	0.015	cum	cum	52.00	0.78	
	Cement	0.0358	Qntl	Qntl	714.00	25.56	
	<u>Labours</u>						
	Mason 2nd class	0.14	Nos	Each	240.00	33.60	

	Man mulia	0.07	Nos	Each	200.00	14.00	
	Female mulia	0.05	Nos	Each	200.00	10.00	
					А	83.94	
	O.H.C. 7.5% on (A)					6.30	
	CP. 7.5% on (A)					6.30	
					В	96.53	
	Carriage & royalties						
	Sand for mortar	0.015	cum	cum	183.84	2.76	
	Cement	0.0358	Qntl	Qntl	16.90	0.61	
			-		Total	99.90	Per sqm.
					cess-1%	1.00	•
						100.89	Per sqm.
18	Cement washing two coats including cost,					100.00	
-	conveyance, royalties, etc. all complete.						
	Data for 93 sqm						
	Material						
	Cement	1.5015	qntl.	qntl.	714.00	1072.07	
	Labours						
	Painter (2nd class)	1	Nos	Each	240.00	240.00	
	Man mulia	1.63	Nos	Each	200.00	326.00	
					A	1638.07	
	O.H.C. 7.5% on (A)					122.86	
	CP. 7.5% on (A)					122.86	
					В	1883.78	
	Carriage of cement	1.5015	qntl.	qntl.	16.90	25.38	
						1909.16	
				Rate for 1sqm.		20.53	Per sqm.
					cess-1%	0.21	
						20.73	Per sqm.
19	Finishing walls with water proofing cement paint						
	of approved shade on new work two coats to give						
	an even shade including cost of paint.						
	Data for 10 sqm						

	Labours						
	Painter or polisher(special)	0.22	Nos	Each	260.00	57.20	
	Man mulia	0.32	Nos	Each	200.00	64.00	
					A	121.20	
	O.H.C. 7.5% on (A)					9.09	
	CP. 7.5% on (A)					9.09	
					В	139.38	
	Cost of cement paint	2.5	kg	kg	46.00	115.00	
					Total	254.38	
				Rate for 1sqm.		25.44	Per sqm.
					cess-1%	0.25	
					Total	25.69	Per sqm.
20	Priming 1 coat with any approved primer						
	including cost of all labours and materials etc.						
	all complete.						
	Data for 9.3 sqm						
	Labours						
	Painter (special)	0.5	Nos	Each	260.00	130.00	
	Man mulia	0.5	Nos	Each	200.00	100.00	
					A	230.00	
	O.H.C. 7.5% on (A)					17.25	
	CP. 7.5% on (A)					17.25	
					В	264.50	
				Rate for 1sqm.		28.44	
	Cost of primer	0.054	kg	kg	145.00	7.83	
				Rate for 1sqm.		36.27	Per sqm.
21	Painting 1 coat with any approved paint on new iron work						
	including cost of all labours and materials etc.						
	all complete.						
	Data for 9.3 sqm						

	Labours						
	Painter (special)	0.75	Nos	Each	260.00	195.00	
	Man mulia	0.82	Nos	Each	200.00	164.00	
					А	359.00	
	O.H.C. 10% on (A)					35.9	
	Sundries T&P.etc. 2% on (A)					7.18	
					В	402.08	
				Rate for 1sqm.		43.23	
	Cost of paint	0.075	kg	kg	190.00	14.25	
				Rate for 1sqm.		57.48	Per sqm.
					cess-1%	0.36	
						36.63	Per sqm.
22	Painting 2 coats with any approved paint on new iron work						
	including cost of all labours and materials etc.						
	all complete.						
	Data for 9.3 sqm						
	Labours						
	Painter (special)	1.25	Nos	Each	260.00	325.00	
	Man mulia	1.10	Nos	Each	200.00	220.00	
					А	545.00	
	O.H.C. 7.5% on (A)					40.875	
	CP. 7.5% on (A)					40.88	
					В	626.75	
				Rate for 1sqm.		67.39	
	Cost of paint	0.125	kg	kg	190.00	23.88	
				Rate for 1sqm.		91.27	Per sqm.
					cess-1%	0.91	
						92.17	Per sqm.

23	<u>M-25</u>						
	Data for 15 cum						
a)	Material						
	20mm Chips	8.10	cum	cum	1058.00	8569.80	
	10mm Chips	5.40	cum	cum	1120.00	6048.00	
	Coarse Sand	6.75	cum	cum	49.00	330.75	
	Cement	6.05	MT	MT	7140.00	43197.00	
					Total	58145.55	
b)	Labour						
	Mate	0.86	Nos.	Nos.	220.00	189.20	
	Mason Second Class	1.50	Nos.	Nos.	240.00	360.00	
	Man Mulia	20.00	Nos.	Nos.	200.00	4000.00	
					Total	4549.20	
C)	Machinery						
,	Concrete mixture(cap0.40/0.28 cum)	6.00	Hour	Hour	177.00	1062.00	
	Generator 33 KVA	6.00	hour	hour	240.00	1440.00	
					Total	2502.00	
	Total	(a+b+c)				65196.75	
	Overhead charges on 15 % (a+b+c) =					9779.51	
						74976.26	
	Royalty & Carriage=						
	13.5x760.18+6.75x579.44+6.05x169.00=						
	10262.43+3911.22+1022.45=					15196.10	
					Total	90172.36	
					Rate per cum	6011.49	

		Add 1%					
		cess				60.11	
						6071.61	
					Say Rs.	6071.60	/cum
24	PCC(1:2:4)						
а	12mm chips	0.90	cum	cum	1100.00	990.00	
	Sand	0.45	cum	cum	49.00	22.05	
	Cement	3.23	qtl	qtl	714.00	2306.22	
					Total	3318.27	
b	Labour						
	Mason Second Class	0.68	Nos.	Nos.	240.00	163.20	
	Man Mulia	4.60	Nos.	Nos.	200.00	920.00	
						1083.20	
с	Overhead charges & Contractor Profit @ 15% on (	a+b)				660.22	
d	Carriage & Royalty						
	0.90x760.18 +0.45x 579.44 +3.23x16.90						
	684.16+260.75+54.59 =					999.50	
						6061.19	
					Add 1%cess	60.61	
					Total	6121.80	/ cum

	Internal Road							
For 1.0 mtr.								
E/W -	1.0 m x 3.5m x 0.3m =	1.05	cum					
	@ Rs. 129.70/cum			Rs.	136.19			
Sand filling	1.0m x 3.5m x 0.15 m =	0.53	cum					
	@ Rs. 658.40/cum			Rs.	348.95			
PCC (1:3:6)	1.0m x 3.5m x 0.15 m =	0.53	cum					
	@ Rs. 4764.20/cum			Rs.	2525.03			
M- 25	1.0m x 3.5m x 0.10 m =	0.35	cum					
	@ Rs. 6071.60/cum			Rs.	2125.06			
		Total		Rs.	5135.23			
			Say	Rs.	5135.20/mtr.			

#### **OPERATION AND MAINTENANCE ASPECTS OF SeTP / FSTP**

Faecal sludge treatment plants (FSTPs) or Septage Treatment Plants (SeTPs) require ongoing and appropriate operation and maintenance (O&M) activities in order to ensure long-term functionality. O&M activities are at the interface of the technical, administrative, and institutional frameworks that enable sustained FSTP function. "Operation" refers to all the activities that are required to ensure that a FSTP / SeTP delivers treatment services as designed, and "maintenance" refers to all the activities that ensure long-term operation of equipment and infrastructure (Braustetter, 2007). Proper O&M of FSTPs / SeTPs requires a number of crucial tasks to be carried out regardless of the size of the plant, and complexity of the technological setup. Having skilled workers perform these tasks in a timely manner and in accordance with best practices will maximise the value of the FSTP / SeTP and ensure its long-term performance.

Many FSTPs / SeTPs fail following construction, regardless of the choice of technology or the quality and robustness of the infrastructure. Reasons for failure are not always investigated, but the most frequent explanations given are low operational capacity (Fernandes et al., 2005; Lennartsson et al., 2009; Kone, 2010; HPCIDBC, 2011), and the lack of financial means to accomplish O&M tasks (Kone,2002). Lessons learned from these failures are that O&M must be considered as an integral component of the full life cycle costs of a facility, and that ongoing training and capacity building is essential for the operators. In addition, the O&M plan must be incorporated into the design process and receive appropriate review and approvals along with the engineering plans. This helps to ensure that O&M is fully integrated into the facility once construction is complete and operation has begun. Financial, technical and managerial inputs are needed to ensure the continuous operation of even the simplest of FSTP/SeTP systems. The procedures that establish how the treatment facility and equipment are utilised, are documented in several O&M plans, monitoring programmes, reports and log books, and health and safety plans, which outline the step-by-step tasks that employees are required to carry outin order to ensure the long-term functioning of the FSTP/SeTP. While many O&M activities are process specific, others are common to all facilities and all O&M Plans should therefore, include information on:

- the procedures for receiving and off-loading of faecal sludge (FS) at the FSTP/SeTP;
- the operation of specific technologies such that they function as designed;
- maintenance programmes for plant assets to ensure long-term operation and to minimise breakdowns;
- the monitoring and reporting procedures for the FSTP/SeTP O&M activities as well as the management of treatment end products;

- management of health and safety aspects for protection of the workers and the environment;
- the organisational structure, distribution of and the management of administrative aspects; and
- procedures for the onsite storage of FS and the off-site transportation.

The level of organisation required at any given FSTP/SeTP is a function of its size and treatment capacity. Small systems that receive a few loads of FS a week may only need one operator, and therefore have relatively simple O&M plans, while large municipal systems that receive FS loads around the clock are more complex and require more staff with different levels of operators and maintenance personnel. This chapter discusses the O&M planning process as well as the specific components of the O&M Plan. It references the procedures and tasks that are common to all FSTP/SeTP facilities, as well as considerations for technology specific tasks.

#### O&M Planning During Project Development Phase

There are several important factors that need to be considered when planning FSTPs / SeTPs which will have a direct impact on O&M and monitoring. They encompass both classical engineering aspects of technology integration, as well as other issues concerning the institutional management that defines the FSM programme. Since O&M aspects are important for the overall long-term success of the programme, O&M planning, including the financial provision of funds, should be included in the terms of references for the design of each FSTP (Fernandes *et al.*, 2005; Luthi, 2011). Furthermore, the O&M plan should be reviewed and approved along with engineering designs and specifications, including the following considerations:

- · location of the FSTP and its proximity to residential areas;
- volumes and schedules of FS collection;
- availability of local resources;
- · degree of mechanisation of technologies; and
- final end use or disposal of end products.

#### Location

The location of a FSTP is a crucial aspect when designing an O&M plan. FSTPs /SeTPs are often associated with nuisances such as odours, flies and mosquitoes, and noise. Facilities located close to residential areas must therefore install preventative controls, all of which have O&M implications. Examples include FSTPs/SeTPs that utilise waste stabilisation ponds located near to residential areas, where mosquito control is an important requirement. For FSTPs/SeTPs located such that access roads cross residential areas, reduction of noise and dust produced by trucks needs to be regulated.

Other site specific factors that might influence O&M activities and costs include:

- soil conditions, such as soil depth and bearing capacity, that might have impact on equipment selection and installation;
- groundwater level and proximity of the FSTP/SeTP that could result in pollution of water resources or infiltration of groundwater into treatment tanks, directly impacting on the pumping and solids handling equipment; and

• surface waters and flooding risks, which might inhibit site access during rainy seasons, adversely affect or undermine equipment due to scouring or erosion.

#### Volume

The volume of FS that is collected and delivered to the treatment plant, as well as the operational times of the FSTP/SeTP will have a significant influence on the O&M costs and requirements. Cultural habits or events can influence the volumes that are discharged at the FSTP/SeTP at different times of the year. Similarly, seasonal variability of waste volumes will impact O&M staffing requirements. Larger systems that operate on a daily basis have very different staffing requirements to those that operate intermittently.

The distribution of the FS volume received at the plant throughout the day is critically important in the planning process, as low or high flows that exceed the design of the treatment system can have a significant impact on the operational efficiency. The initial planning phase must therefore ensure that the chosen technology is appropriate for local conditions, and that it is correctly sized to accommodate the expected volumes and related fluctuations. Institutional arrangements that closely coordinate activities between facility owners and those responsible for the FS collection and transportation can help to address these issues.

#### Local Resources

The availability of local resources impacts not only those aspects that determine the cost of construction such as technology selection and building materials but also on the costs of O&M requirements. Local resource issues that must be considered from the O&M perspective include:

- the availability of spare parts and tools;
- the availability of consumables (e.g. chemicals for flocculation);
- the availability and reliability of local utilities including water and power;
- the availability of trained human resources to properly operate the facility;
- the availability of local laboratory resources that may be required for monitoring programs; and
- the availability of local contracting firms to assist with periodic tasks that may be labor intensive, or require very specific skills.

Ideally, equipment that can be maintained and repaired within the country should be used. If no local supplier is available, fast delivery and repair services need to be ensured, or adequate replacement components must be stocked at the plant. For example, the powerful vacuum trucks that are needed to empty settling-thickening tanks require specific maintenance skills, which are often not locally available in mechanical workshops. It is therefore recommended that contracts be prepared during the equipment acquisition process whereby conditions for the repair services, for example, the annual maintenance of vacuum trucks, is defined. When designing FSTPs/SeTPs that require the addition of consumables for the treatment process (e.g. lime or chlorine), the costs and availability of these needs to be assessed, as well as the requirements for safe storage. Other aspects that impact on O&M costs include emergency operation procedures during power or water outages, and any shipping or transportation charges for delivery of samples requiring laboratory analysis. The choice of technology should therefore not only be made based on installation costs, but also O&M costs.

#### Adoption of technology

The degree of mechanisation of the FSTP/SeTP depends on the availability of spare parts, electrical power and trained operators. Where this is limited, passive technologies such as drying beds and stabilisation ponds might be better technology choices which has been the case in this project. If power availability is intermittent, technologies that utilise manual systems should be chosen over mechanical ones whenever possible. For example, screenings can be removed manually or by a mechanical rake, dried sludge can be transported with a mechanical shovel or with a wheelbarrow, and small composting piles can be mechanically aerated, while compost heaps need to be turned manually. Provisions for such items are to be made in the O&M cost estimates.

#### End use or disposal

The end use or disposal of the treatment end products has an influence on the technologies and processes needed to achieve the required level of treatment. This in turn, has a significant impact on the costs and skill levels required to operate and maintain equipment. In a simple SeTP where sludge is dried for disposal in a landfill or for end uses such as combustion, both of which do not require high pathogen reduction, less rigorous treatment and lower O&M costs are involved compared to a system that produces end products for use on food crops that are directly ingested without cooking (e.g. salad greens). Determining if the value associated with the end use activities is outweighed by the technology and O&M costs needed to achieve the required levels of treatment is a key driver for SeTP technology design. Understanding the costs associated with the specific O&M and monitoring tasks for identified end use activities assists in the planning of a FSM programme.

#### O&M PLAN

This includes details on the tasks, materials, equipment, tools, sampling, monitoring and safety procedures which are necessary to keep the plant running properly, all of which have cost implications that must be carefully considered.

#### Operation Procedure

FSTPs require clear operational procedures. Therefore, the O&M plans should include an operation manual, containing the following information:

- the as-built engineering drawings and FSTP specifications;
- the manufacturer's literature and equipment operation guidelines;
- the responsible person for each task;
- the frequency of each activity;
- the operation procedures and tools required to perform the task;
- the safety measures required; and
- the information that is to be monitored and recorded.

If chemicals or other consumables are required for the operation of a specific component, they should also be listed together with the name of the supplier and information on how they are to be used and stored. If some operational activities require the use of external companies, or if a transport company is needed to discharge the end products, their contact and description should also be given in the operation manual. The operation manual must also have a special section for emergency or non-routine operations requirements. Procedures should be planned for specific cases such as extreme climatic events, power shortages, overload, degradation of a pump, basin or canal, and other accidents. All procedures provided in the operation manual must be prepared in order to ensure conformance with the local laws and standards. The treatment technologies require the control of the following aspects:

- screenings removal;
- · load (quantity, quality and frequency);
- processing (e.g. mixing compost pile, chemical addition for mechanical drying);
- residence time;
- extraction, further treatment or disposal of end products;
- · collection and further treatment or disposal of liquid end products; and
- storage and sale of the end products.

The operational procedures should take the climate and the other context-dependent variables into account. The drying time or retention time may vary greatly during intensive rain periods or droughts. Rain events may also increase FS volumes delivered to the FSTP if the onsite sanitation systems were not built adequately, due to runoff or a rise in the groundwater table. The operational activities at the FSTP can then be planned to take these aspects into account. For example, macrophytes of planted drying beds can be weeded during a dry season, when there is potentially less FS to treat, and there is a shorter drying time.

The operational procedure also needs to take the FS characteristics (e.g. viscosity, amount of waste, fresh or partly stabilised sludge), and the required level of treatment into account. The information collected though the monitoring system also needs to be considered in order to improve the operational procedure and planning. For example, the frequency of sludge extraction from a settling-thickening tank or from a waste stabilisation pond can be adjusted based on the observed quantity of sludge accumulated over time.

#### Maintenance Procedure

There are two main types of maintenance activities: preventative maintenance and curative maintenance. Well-planned preventative maintenance programs can often minimise curative interventions to emergency situations, which are frequently costlier and complex. Component breakdowns at FSTPs can result in wider system failure, or non-compliance. Therefore, each component at the FSTP has specific preventative maintenance requirements that need to be described in detail in a maintenance plan including the tasks, frequency of actions, and step-by-step procedures for accomplishing the tasks, including inspections. Physical inspections conducted at scheduled intervals are important, where operators look for specific indicators such as cracked wires

broken concrete and discoloured and brittle pipes in order to identify preventative maintenance needs.

The maintenance plan should be guided by the local context, the climate, and the asset-specific monitoring information. Coastal FSTPs/SeTPs, for example may require more frequent painting and corrosion control due to the salt air compared to the same plant located inland. The task details include the equipment, tools and supplies needed to accomplish the task and the amount of time it should take to complete. Once completed, the task details should be entered into the equipment maintenance log book or database, along with any difficulties encountered. Frequent maintenance tasks include:

- corrosion control scraping rust, painting metal surfaces, and repairing corroded concrete;
- sludge and coarse solids extraction from the basins and canals;
- repacking and exercising valves (i.e. locating and maintaining fully operational valves);
- oiling and greasing mechanical equipment such as pumps, centrifuges or emptying trucks; and
- housekeeping activities including picking up of refuse and vegetation control.

Other aspects of maintenance include establishment of a laboratory facility for close monitoring of treatment process. Since septage can be brought from various sources with varied degree of pre-stabilization, the operation shall need to be favourable to the sludge characteristics, the degree of treatment and the quality of end product. Similarly, record keeping, safety procedures and emergency procedures are also to be well defined in order to establish a standard in operation and meet any eventuality during any hazard or disaster.

A comprehensive manual on operating procedure and preventive maintenance shall be prepared by the agency executing the project and make it available to the maintenance engineer at the end preferable within three months form the completion of the project and during its trial run. The spare inventory details along with list of critical spares, if any, shall have to be listed and 40% stock procured in advance to meet any exigency.

A tentative requirement of manpower for operation and maintenance of the Faecal sludge / septage treatment plant is given in the table 4 below.

# 7. <u>Cost of construction, operation and maintenance shall have to be worked out on the following items;</u>

The economic cost calculation shall include;

- i. Cost of main structures of 20 years' durability.
- ii. Secondary structures of 10 years' durability.
- iii. Equipment and parts of 6 years' durability
- iv. Annual cost derived from above.
- v. Rate of interest per annum
- vi. Interest factor on main structures, secondary structures, and equipment
- vii. Total capital cost. (land cost may not be added in the analysis)
- viii. Cost of personnel for operation, maintenance and repair (details to be worked out)
- ix. Cost of material for operation, maintenance and repair (details to be worked out)
- x. Cost of power
- xi. Cost of treatment additives i.e. lime, chlorine etc.

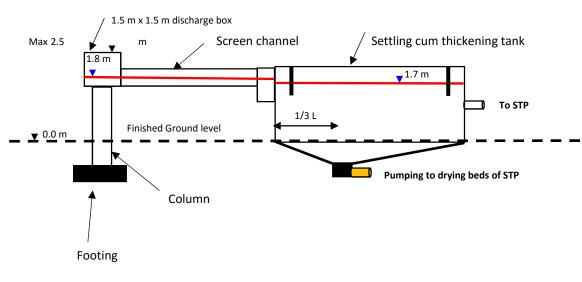
- xii. Total operational cost
- xiii. Income from bio-gas (if utilised), income from fertiliser, income from effluent, tipping fees.
- xiv. Total income from the project.

## Puri Septage Treatment Plant O & M Annual Estimate

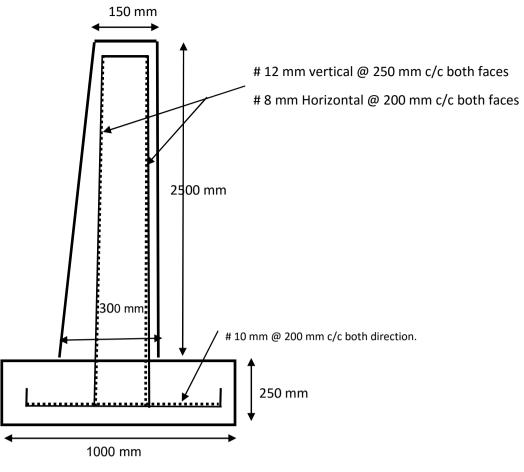
SI. No.	Category of Staff	No.	Rate / Annum	Salary / wages/ Annum (Rs.)		
3	Pump operator	2	222,000.00	4,44,000.00		
4	Plumber	0.1	222,000.00	22,200.00		
5	Watchman/ security	3	195,000.00	5,85,000.00		
6	Sweeper	2	92,800.00	1,85,600.00		
7	Un-skilled worker	2	92,800.00	1,85,600.00		
	Total	9.1		14,22,400.00		
	R/M of civil, electro-mechan		@ 1.5% of c.w, i.e. Rs. 1,76,04,704.00	264070.00		
		1686470.00				
		84,32,350.00				
	Say Rs.84,3,000.					

#### HYDRAULIC PROFILE OF TREATMENT COMPONENTS OF PURISEPTAGE PLANT

(Data is subject to verification after detailed survey of work site during execution)



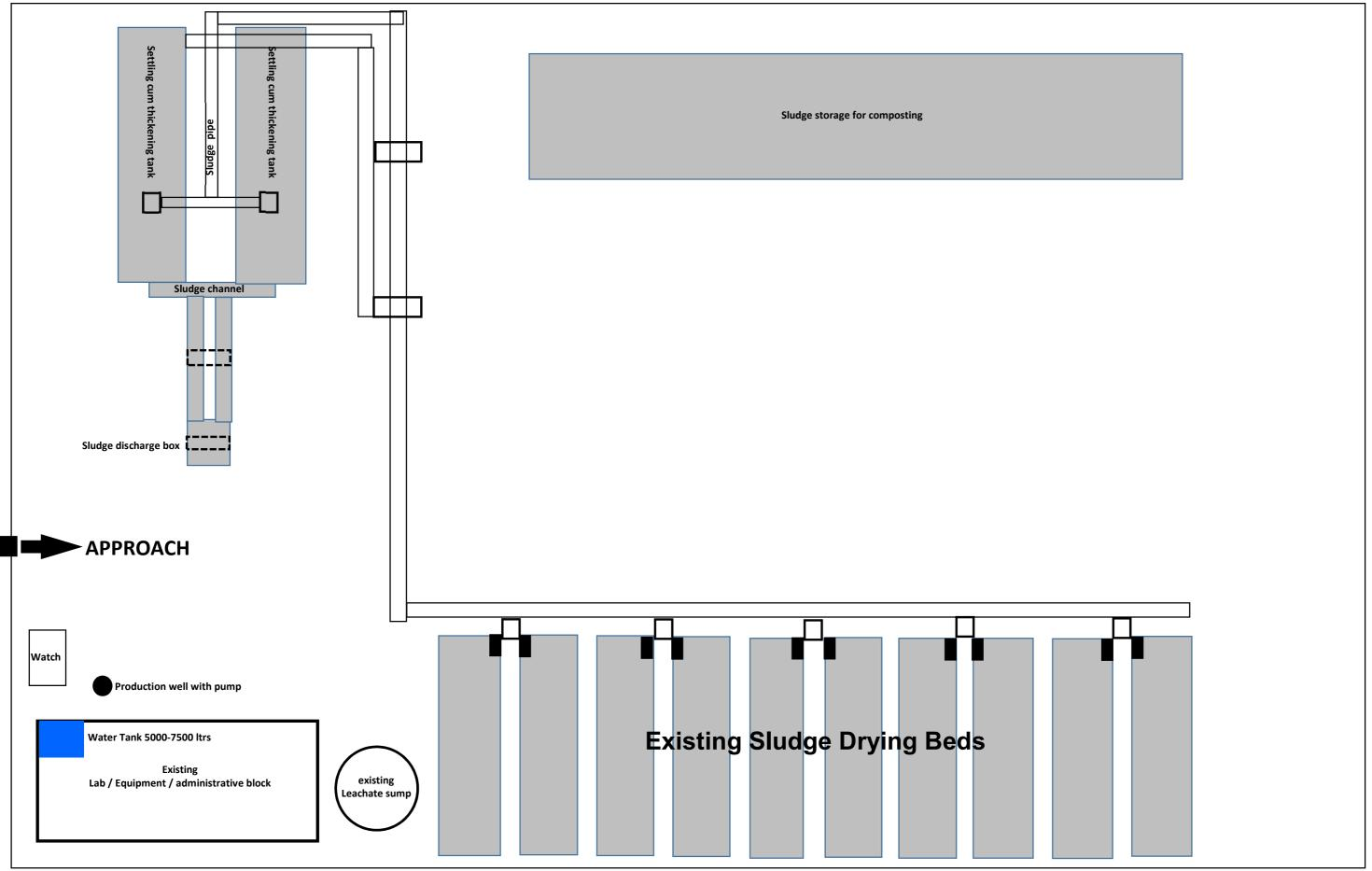
Settling cum thickening Tank



Long and short wall reinforcement

# SCHEMATIC GENERAL LAYOUT OF THE SEPTAGE TREATMENT PLANT OF 25 M<sup>3</sup> / DAY CAPACITY AT PURI TOWN, PURI DISTRICT

(to be drawn to scale during detailing)





**ORISSA WATER SUPPLY AND SEWERAGE BOARD** 

# **BID DOCUMENT**

**TECHNICAL BID** 

COVER-I

NAME OF WORK: 'Construction of Septage Treatment Facility in Puri Town (inside the STP premises) in Puri District, Odisha' on lump sum Contract

Bid ID No. ..../ 2016-17

ESTIMATED COST: Rs. 1,74,30,000.00

Last date of submission

: Up to 05.00 P.M. on ......2016

-61-

The check list is only indicative to assist the bidder in satisfactorily enclosing all required major documents for Technical Qualification. The list is not exhaustive and the bidder should read all clauses of the bid document so as to enclose all documents as required:

#### A. BID SECURITY

- i) Bid security for a value of **Rs. 1.75 Lakhs** to be furnished
- ii) Furnish the details of Bid Security as under

SI. No.	Name of the Bidder	Amount and type of security	Issued by

### B. ELIGIBILITY/QUALIFICATION CRITERIA

SI. No.	Description	Requirement as per Bid document	Particulars as furnished by the bidder	Page No. with Ref. no., if any, where the particulars are furnished by bidder.
Fina	incial Turnover & Cash flow.			
1.	Average Annual Turnover for the last five financial years Rs. in Lakhs (2010-11, 2011-12, 2012-13, 2013-14 & 2014-15) – 25% of BOQ value	43.60 Lakhs		
2	Net worth (5% of BOQ value)	8.70 Lakhs		
3.	Minimum cash flow required in Rs. In Lakh (5% of BOQ value)	8.70 Lakhs		
4.	The bidder should have satisfactorily completed at least one work Rs.in crores in a single contract in the last five years. (2010-11 to 2014-15) - 25 % of BOQ value.	43.60 Lakhs		
5.	Bid capacity: Assessed Available Bid capacity = (A*N*2) – B	125.00 Lakhs		
6. F	hysical (Work Experience) Minimum aggi	egate during last	five years 201	0-11 to 2014-15
6.a	Minimum aggregate experience of Pipe laying work during the last 5 years Supply, laying, jointing and testing of pumping main of any size of same materials i.e. HDPE pipes	300 m		
6.b	Minimum experience – should have constructed and commissioned a water retaining structure of capacity more than 25 m <sup>3</sup> along with piping arrangement.	25 m <sup>3</sup>		

#### C. ANNEXURES AND CERTIFICATES

1. D	ocuments and other related information.		
1.a.	Signature of the proprietor or proprietress attested	Copy to be uploaded	
1.b.	Signature of all the partners/power of attorney attested	Copy to be uploaded	
1.c.	Registration of the firm	Copy to be uploaded	
2.a.	power of attorney	Copy to be uploaded	
2.b.	Audited Balance sheets	Copy to be uploaded	
2.c.	Credit line certificate from Financial Institutions	Copy to be uploaded	
2.d.	Income Tax clearance certificate	Copy to be uploaded	
2.e.	Sales Tax verification certificate	Copy to be uploaded	
2.f.	VAT clearance certificate	Copy to be uploaded	
3.	Certificate of performance	Copy to be uploaded	
4	Annexures I to XII	Formats to be uploaded	

#### **BID DOCUMENTS**

#### **INDEX**

#### Item No Description of Work

#### Page No.

- i. Invitation for Bids
- II. Letter of Application
- III. Instructions to Bidders

#### A. GENERAL

- 1. Scope of the Bid
- 2. Method of Bidding.
- 3. One Bid per Bidder
- 4. Cost of Bidding.
- 5. Site Visit

#### B. ELIGIBILITY / QUALIFICATION CRITERIA

- 6. Eligible Bidder Special attention to Bidders
- 7. Qualification of the Bidder
- 8. Special attention to Bidders

#### C. BID DOCUMENTS

- 9. Contents of Bid Documents
- 10. Clarification of Bid Documents
- 11. Amendments to Bid Documents

#### D. PREPARATION OF BIDS

- 11. Language of the Bid.
- 12. Documents comprising the bid
- 13. Bid Prices
- 14. Currencies of Bid and Payment.
- 15. Bid Validity
- 16. Bid Security
- 17. Compliance to Technical Design and Specifications.
- 18. Formal and Signing of Bid
- 19. Pre Bid Meeting

#### E. SUBMISSION OF BIDS

- 20. Sealing and marking of Bids
- 21. Deadline for submission of Bids
- 22. Late Bids
- 23. Modification substitution and withdrawal of Bids

#### F. BID OPENING AND EVALUATION

- 24. Bid Opening
- 25. Process to be Confidential
- 26. Clarification of Bids
- 27. Examination of Bids and determination of Responsiveness
- 28. Correction of Errors
- 29. Evaluation and comparison of Bids

#### G. AWARD OF CONTRACT

- 30. Award Criteria
- 31. Employers Right to accept any Bid and to Reject any or all Bids
- 32. Notification of Award
- 33. Registration with State Govt.
- 34. Performance Security
- 35. Signing of Agreement
- 36. Mobilization Advance
- 37. Forfeiture of performance Security

#### IV. PROGRAMME SCHEDULE

- 38. Project completion and Milestone
- 39. Programme Schedule/Rate of progress/Milestone
- 40. Penalty for Defective construction
- 41. Liquidated damages
- 42. Foreclosure of works

#### V. PAYMENTS AND RECOVERIES

- 43. Payment Schedule
- 44. Release of performance security and Retention amount
- 45. Recovery of money payable to OWSSB
- 46. Income Tax
- 47. Sales Tax
- 48. Excise duty
- 49. Fund contribution for manual workers
- 50. Price Adjustment

#### VI. LIST OF ANNEXURES AND CERTIFICATES

#### Annexures:

- 1) Performance of the Bidder showing total monetary value of Civil Engineering work for the past Five years (Annexure-I)
- 2) Average Annual Construction Turnover (Annexure-II)
- 3) Experience in works of similar nature and Magnitude within a period of 5 years (Annexure-III)
- 4) Commitment of works on hand (Annexure-IV)
- 5) Works for which Bid already submitted (Annexure-V)
- 6) List of Equipment available with bidder (Annexure-VI)
- 7) Qualification/Experience of key personnel proposed for technical and administrative functions under this contract (Annexure-VII)
- 8) Sample Format for evidence of access to or availability of credit facilities (Annexure-VIII)
- 9) Details of Litigation if any(Annexure-IX)
- 10) Declaration by the bidder pertaining to blacklisting / debarment etc. (Annexure-X)
- 11) Details of components proposed to be sublet and Sub contractor involved (Annexure-XI)
- 12) Technical staff to be employed (Annexure-XII)

#### Certificates:

- 1) Signature of the proprietor or proprietress attested by the Notary Public.
- 2) Signature of all the partners/power of attorney attested by the Notary Public.
- 3) Registration of the firm, signature of the authorized person attested by the Notary public.
- 4) A copy of the listed power of attorney authorizing the signatory of the bidder.
- 5) Proof of registration of firm/company.
- 6) Audited Balance sheets.
- 7) Credit line certificate from Financial Institutions.
- 8) Income Tax clearance certificate.
- 9) Sales Tax verification certificate.
- 10) Certificate of performance issued by not less than the rank of Executive Engineer / Responsible person of the private organization.

#### VII GENERAL CONDITIONS OF CONTRACT

- 1. Definitions
- 2. Interpretations
- 3. Authority of Engineer In-charge
- 4. Sufficiency of Bid.
- 5. Priority of Contract Documents -
- 6. Secrecy of the Contract Documents
- 7. Instructions in Writing.
- 8. Commencement of Works
- 9. Reference Marks.
- 10. Supervision
- 11. Subletting of contract
- 12. Specification and Checks.
- 13. Custody and Supply of Drawings and Documents
- 14. Bill of Quantities.
- 15. Change in the Quantities
- 16. Additional Items
- 17. Order Book
- 18. Independent Inspection
- 19. Covering and Opening of Works
- 20. Temporary Diversion of Roads and Commencement of Work
- 21. Notice to Telephone, Railway and Electric Supply Undertaking
- 22. Watching and Lighting.
- 23. Measurement of Work.
- 24. Tools and Plants.
- 25. Information and Data
- 26. Co-existence with other Contractors.
- 27. General Responsibilities and Obligations of the Contractor
- 28. Labour
- 29. Restriction of Working Hours.
- 30. Right of Way and Facilities.
- 31. Removal of Improper Work. Material and Plant.
- 32. Default of contractor in Compliance.
- 33. Default by Contractor.
- 34. Power to vary Work.
- 35. Extra for Varied Works.
- 36. Omissions.
- 37. Notices regarding Shoring etc.

- 38. Cost of Repairs.
- 39. Suspension of Works.
- 40. Suspension of Progress.
- 41. Termination.
- 42. Plant etc. not to be removed.
- 43. Contractor not to occupy Land etc.
- 44. Power Supply.
- 45. Completion and Delivery of the Waits.
- 46. Final Certificate.
- 47. Completion Certificate.
- 48. Taking Over
- 49. Performance Guarantee
- 50. Trial run of the Project
- 51. Operating and Maintenance Manual.
- 52. Work on Private Property.
- 53. Protection.
- 54. Accident or Injury to Workmen.
- 55. Risk Insurance.
- 56. Care and Risk
- 57. Safety Provisions
- 58. Provision of Health and Sanitary Arrangements.
- 59. Patent Rights.
- 60. Royalties.
- 61. Old Curiosities.
- 62. Contractor Dying, becoming Insolvent or Insane.
- 63. Force Majeure
- 64. Payment out of Public Funds
- 65 Bribery and Collusion
- 66. Technical Audit
- 67. Jurisdiction of Court
- 68. Reservation of Right

#### VIII SPECIAL CONDITIONS

- 1. Additional condition as per G.O. Ms 293 / MA&WS / dt: 26-11-2010.
- 2. Letter of Negotiation.
- 3. Forwarding slip to Lump sum Agreement.
- 4. Form of Agreement (Lump sum).
- 5. Indemnity Bond.
- 6. Indemnity Bond (in lieu of water tightness and structural stability)
- 7. Performance Bank Guarantee (Unconditional).
- 8. Bank Guarantee for Advance Payment.
- 9. Bill of Quantities.

#### IX TECHNICAL SPECIFICATIONS



#### **ORISSA WATER SUPPLY AND SEWERAGE BOARD**

Satyanagar, BHUBANESWAR–751007 Phone: (0674)2571341 /2571185 Fax:2571348 e-mail: msowssb@gmail.com

#### NOTICE INVITING BID

#### NATIONAL COMPETITIVE BIDDING THROUGH e-PROCUREMENT BID IDENTIFICATION NO. OWSSB - ... /2016-17

#### FORM OF CONTRACT: LUMP SUM (TWO COVER SYSTEM)

- 1. For and on behalf of Orissa Water Supply and Sewerage Board, bids (in Two-cover System) under lump sum contract are invited by the Member Secretary, OWSSB, as detailed below.
- 2. Class of contractor: Class A and above.
- 3. Bidding documents in English may be downloaded by interested bidders from the eprocurement Government web site <u>www.tenderodisha.gov.in</u> of Government of Odisha.
- 4. Cost of tender document is ₹ **10,000 + 5% VAT** in shape of Bank Demand Draft in favour of the Project Engineer, P.M. Unit, Puri.
- 5. Period of contract is as furnished below in respect of this work.
- 6. Pre Bid Meeting: to be held **on ..... at 11.30** hours in the Office of Project Director, PMC, OWSSB at Satyanagar, Bhubaneswar.

SI. No.	Description of the Work	Value put to Tender	Construction period	Last date of submission of bids	Date and time of opening of technical bids
1	2	3	4	5	6
1.	Construction of Septage Treatment System at Puri Town (inside the STP premises) in Puri District, Odisha - Construction of sludge receiving chamber, screen chamber, Settling-thickening tanks, Supply and erection on non-clog submersible pump sets production well, 5,000 litres capacity overhead tank, Compound wall, CC pavement, Sludge storage yard of 200 m <sup>2</sup> area, shedding of SDB 1000 m <sup>2</sup> , piping work etc. complete including trial run period of one month (period of completion - 9 months excluding trial run period)	1,74,30,000.00	Nine Months + One Month trial run		·····

- 7. Amount of Earnest Money Deposit will be ₹ 1,75,000.00 to be deposited in shape of NSC / Term Deposit / Fixed Deposit in favour of the Project Engineer, P.M. Unit, Puri. The bidder can also provide Bank Guarantee from a nationalized bank acceptable to the client and the validity period for the BG shall not be less than 180 days from the bid due date inclusive of a claim period of 60 days. In case of BG from a bank outside the State, it shall be counter guaranteed by its branch at Bhubaneswar.
- 8. Portal enrollment: The bidders should have the necessary Portal Enrolment (with their own Digital Signature Certificates). The registered bidders of outside Odisha can also participate in this process, after necessary Portal Enrolment, but shall have to subsequently undergo registration with the appropriate authority of the State Government before signing the agreement. The bidders desirous to participate in bidding must possess compatible Digital Signature Certificate of Class-III or Class-III and should follow the changes / modifications / addendum to DTCN, if any.
- Scanned copies of Registration Certificate, VAT, PAN, Affidavits, EMD & Tender Paper Cost including all required paper uploaded through website should be produced in original to Member Secretary, OWSSB, Satyanagar, Bhubaneswar for verification within the specified time before opening of Bid. Otherwise the tender will be summarily rejected.
- 10. The bid for the work shall remain open for acceptance for a period of **120 (One Hundred Twenty) days** from the date of opening of price bids. If any Bidder withdraws his bid before the said period or makes any modifications in the terms and conditions of the bid, the said earnest money shall stand forfeited.
- 11. Further details about the work can be seen in the bidding documents which can be downloaded from the e-procurement website of Government of Odisha.

The undersigned reserves the right to reject any or all the bid documents without assigning any reasons therefore.

Member Secretary, OWSSB

Note: Please visit e-procurement website <u>www.tenderodisha.gov.in</u> for further details.

#### II. Letter of Application

(Letter head paper of the Applicant, including full postal address, telephone no., fax no., cable address, and e-mail)

Dated

То

#### The Member Secretary, OWSSB, Satyanagar, Bhubaneswar, 751 007

Dear Sir,

#### BID IDENTIFICATION NO. ..... / OWSSB / 2016-17.

Construction of Septage Treatment System at Puri Town (inside the STP premises) in Puri District, Odisha - Construction of sludge receiving chamber, screen chamber, Settling-thickening tanks, Supply and erection on non-clog submersible pump sets production well, 5,000 litres capacity overhead tank, Compound wall, CC pavement, Sludge storage yard of 200 m<sup>2</sup> area, shedding of SDB 1000 m<sup>2</sup>, piping work etc. complete including trial run period of one month (period of completion - 9 months excluding trial run period)

Attached to this letter please find copies of original documents defining

- the Applicant's legal status
- the principal place of business and
- the place of incorporation (for applicants who are corporation) or the place of registration and the nationality of the owners (for applicants who are partnerships or individually owned firms)

Your Agency and its authorized representatives are hereby authorized to conduct any inquiries or investigations to verify the statements, documents and information submitted in connection with this application, and to seek clarification from the bankers and clients regarding any financial and technical aspects. This 'Letter of Application' will also serve as authorization to any individual or authorized representative of any institution referred to in the supporting information, to provide such information deemed necessary and requested by yourselves to verify the statements and information provided in this application, or with regard to the resources, experience and competence of the Applicant.

This application is made in the full understanding that:

• bids by the applicants will be subject to verification of all information submitted for consideration, at the time of bidding.

Your Agency reserves the right to:

• amend the scope and value of any contract bid under this project

- and reject or accept any application, to cancel the entire bidding process and reject all the applications and
- Your Agency shall not be liable for any such action and shall be under no obligation to inform the Applicants of the grounds for them

It is hereby certified that the unit rates and price for all the items covered in the Bill of Quantities set out in the Price Schedule have been furnished clearly in figures and words and it is hereby agreed to execute the works at the rates and prices mentioned therein and to receive the payments on measured quantities as per the Conditions of the Contract.

It is hereby distinctly and expressly declared and acknowledged that before the submission of the bid, the instructions therein have been carefully followed and the conditions of the Contract and other terms and conditions have been read. It is also declared and acknowledged that careful examination of the bid documents has been carried out with reference to the specifications, quantities, location where the said work is to be done, investigation of the works to be done, materials required for this contract and their source and other requirements, covenants, stipulations and restrictions. It is distinctly agreed that no claim or demand will be made on OWSSB by the applicant, arising out of any misunderstanding or misconception or mistake of the said requirements, covenants, stipulations, restrictions, conditions etc. on the part of the applicant.

The Income Tax Clearance Certificate and Sales Tax Verification / VAT clearance certificates in currency are also uploaded as enclosures.

Copy of the Bid Security of **Rs. 1.75 lakhs (Rupees One lakh and seventyfive thousand only)** document is uploaded along with this application. The original document shall be submitted separately as prescribed in the bid document elsewhere.

# (Enter the form and other details of the bid security drawn in favour of the **Project Engineer**, **P.M. Unit**, **OWSSB**, **Puri**, **Odisha**.)

It is hereby agreed that in case the bid is accepted, the Performance Security to the value and in the manner/form prescribed by the Employer will be submitted and agreement entered into within the time frame stipulated for the due fulfillment of the contract. It is agreed that in the event of non- remittance of the required Performance Security and execution of the Agreement within the stipulated time frame, the Bid Security deposited with the bid will be forfeited. In the event of non- acceptance of the bid offered by the Applicant, the Employer shall intimate the applicant of the rejection of his bid, upon which the applicant can get his Bid Security refunded on an application for the same. Any notice required to be served on the applicant shall be deemed to have been sufficient if delivered personally, e-mailed or left at the address given herein or sent by post either by registered mail or ordinary. Such notice shall, if sent by post shall be deemed to have been served on the applicant at the time when in due course by post it would be delivered at the address to which it is sent. For all purposes, the address given herein will serve as permanent address and any change therein will be promptly intimated then and there.

It is fully understood and agreed that on receipt of communication of acceptance of the bid from the accepting authority, there emerges a valid contract between the Applicant and OWSSB represented by the officer accepting the bid and is expressly agreed that the bid documents with the schedules, conditions of the contract, negotiation communications and other correspondence connected to this contract will all constitute the contract for this purpose and be the foundation of rights on both the parties.

It is agreed that time shall be considered as the essence of this contract and the work will be commenced immediately on getting information of the acceptance of the bid and any slow progress will be subjected to the relevant penal clauses contained in the Conditions of the Contract

It is hereby agreed that the professionally qualified personnel to execute and supervise the works shall be deployed as required in clause 10 of General Conditions of Contract.

The Applicant hereby agrees to undertake full responsibility for the stability and soundness of the works executed.

The Applicant hereby agrees that the bid will not be withdrawn during the period of validity as indicated in the bid documents and also during such extended periods agreed to by the applicant The Applicant agrees that in the event of withdrawal of the bid during the validity period or extended period, the Bid Security is liable to be forfeited by Employer.

It is explicitly understood that the Employer is not bound to accept the lowest or any bid the Board may receive. It is hereby agreed that the Employer reserves the rights to reject any or all the bids without assigning any reasons thereof.

Dated this day of Month of

> Signature of the Applicant (To be signed by the authorized signatory with seal)

Note: Scanned copy of the LOA shall be uploaded along with annexures and certificates in pdf format. Only the certificates and formats prescribed in annexures are to be uploaded. Original are to be submitted as prescribed in the bid document for verification and record.

# **III. INSTRUCTIONS TO BIDDERS**

# A. GENERAL

# 1. Scope of the Bid:

This is a "Procurement, Construction Contract" and the contractor is responsible for the execution of the work including the supply and installation of all materials, machineries, equipment etc. in accordance with the specifications stipulated in the Bid Document and in conformity with the Quality Parameters laid down in the relevant BIS, CPHEEO, Bid Documents etc. and completing the entire work in all respects satisfactorily and commissioning within the stipulated period.

1.1 The Member Secretary, OWSSB, Bhubaneswar (hereinafter referred as "Employer" in these documents) invites bids for the construction of works (as defined in these documents and referred as "the works") as detailed in the Bill of Quantities. The bidder shall offer their/his price for all the items of works detailed in the Bill of Quantities.

Construction of Septage Treatment System at Puri Town (inside the STP premises) in Puri District, Odisha - Construction of sludge receiving chamber, screen chamber, Settling-thickening tanks, Supply and erection on non-clog submersible pump sets production well, 5,000 litres capacity overhead tank, Compound wall, CC pavement, Sludge storage yard of 200 m<sup>2</sup> area, shedding of SDB 1000 m<sup>2</sup>, piping work etc. complete including trial run period of one month (period of completion - 9 months excluding trial run period)

# Salient Details

# Capacity of Septage Treatment Plant: 50 m<sup>3</sup>/day

- Screen Channel: 2 nos Size: 3.0 m (L) x 0.6 m (B) x 0.6 m (D) Bar screen: Bar screen 1 m wide x 1 m depth – MOC: SS 316 Angle of placement to horizontal 45°, placed on a support channel for easy maintenance. One header sludge discharge box of 1.5 m x 1.5 m x 1.0 m, RCC
- Settler-cum-thickener: 4 nos. L x B x D = 7 m x 2.5 m x 2.55 m (depth at outlet including FB) Bottom slope 2% reverse. Pump / sludge pit size 1000 mm x 1000 mm
- Pump Sets:
   a. Sludge pump at Thickener:2 nos. Capacity: 7.5 kW (Max)
- i. Open shed for sludge storage before transfer to compost station: 200 m<sup>2</sup> (6 m x 33 m) ii. Shed for sludge drying bed 1000 m<sup>2</sup>
   The sheds to be built using steel framed structures and layout approved by the client / engineer-in-charge. The structural detailing to be submitted by the contractor.
- 5. Construction of CC road / pavement inside plant with sub base filled with 0.15 m sand, compacted with CC 1:2:4, 0.1 m with metal size 40 mm, CC M25, 0.2 m: 1000 meters. Detailed specification shall be approved by the client / engineer-in-charge.
- 6. 800 mm size production well: 1 no. in alluvial formation with PVC slotted strainers. Layer chart to be approved by the engineer-in-charge before lowering of strainer and casing pipes.
- 7. Roof top PVC water tank of 5,000 litres capacity on the existing leachate pump house with support and piping arrangements. Details to be submitted by the bidder after site visit and to be approved by the client / engineer-in-charge.

- 8. **150 mm φ piping work of HDPE / DI material:2000 meters. Actual layout to be approved by the client / engineer-in-charge.**
- 9. Compound wall with 1<sup>st</sup> class Brick work on RCC frame having column (250 x 250 mm) depth of 0.6 m below GL at 3 m span with tie beam (200 mm depth), height of wall 1.8 m above tie beam, with expansion joint @ 30 m, CP 1:4 both side with CC coping on top of the brick work to be approved by the engineer-in-charge: 720 meters

#### 10. Trial run of the Scheme (after successful commissioning of the project) – one month.

- 1.2 The successful bidder will be expected to complete the works within the period stipulated for completion in the programme schedule.
- 1.3 In these bidding documents, the terms bid and tender and their derivatives (bidder / Bidder, bid/tender, bidding/tendering etc.) are synonymous.

#### 1.4 **Downloading the documents from web site**.

The documents can be downloaded from the web site: <u>www.tenderodisha.gov.in</u> by the Bidder. The bidder shall submit his offer on-line digitally signed with DSC. The on-line bidder shall digitally sign on all statements, documents, certificates, uploaded by him, owning responsibility for their correctness / authenticity as per IT Act'2000. If any of the information furnished by the bidder is found to be false / fabricated / bogus, his EMD / Bid security shall stand forfeited and the bidder is liable to be blacklisted.

- a) No alteration made by the tenderer in the contract form, the conditions of the contract, statements / formats accompanying the tender shall be recognized and in case of any alterations made by the tenderer, the tender will be void.
- b) Cost towards bid document shall be required to be paid by the bidders as prescribed.

The bidder shall submit the tender on-line to the tender inviting authority as prescribed in the NIB.

# 2. Method of Bidding:

- 2.1 If the tender is made by an individual, it shall be signed with his own Digital Signature Certificate (DSC).
- 2.2 If the bid is made by a proprietary concern, the bid documents shall be signed by the proprietor with his full names as well as the name of the firm and full address. In the case of an authorized person holding power of attorney signing the bid documents, a certified copy of the registered power of attorney should accompany the bid documents. The signature of the proprietor shall be attested by a notary public and enclosed as documentary evidence.
- 2.3 If the bid is made by a partnership firm, the bid documents shall be signed by all the partners of the firm along with their full names and current address with specific mention on the registered address of the firm. In the case of a partner holding power of attorney signing the bid documents, a certified copy of the registered power of attorney should be uploaded with the bid. It is also mandatory to furnish a certified copy of the registered partnership deed, current address of the partners, registered address of the firm along with the bid. The signature of all the partners/ power of attorney shall be attested by a notary public and enclosed as a documentary evidence.
- 2.4 If the bid is made by a limited company or a limited corporation, it shall be signed by a duly authorized person holding power of attorney for signing the bid documents in which case a certified copy of the registered power of attorney shall accompany the bid. Such limited company or corporation may be required to enclose satisfactory evidence of its existence along with the bid.

- 2.5 The bids from the contractors / firms shall be accompanied by an attested copy of the Income Tax Clearance Certificate and Sales Tax Verification / VAT clearance certificates as the case may be, relating to the year prior to the previous financial year.
- 2.6 All connected documents required to be uploaded for the above along with others as prescribed elsewhere in this bid document shall be digitally signed by the bidder.

## 3. Cost of Bidding:

3.1. The bidder shall bear all the costs associated with the preparation and submission of his bid. The Employer will in no case be responsible for those costs, regardless of the conduct or the outcome of the bidding process.

# 4. Site Visit:

- 4.1. The bidder, at the Bidder's own responsibility and risk is advised to visit and examine the site of works and its surroundings and obtain on his own all information that may be necessary for preparing the bid and entering into contract for the construction of the works. The costs of visiting the site and its surroundings shall be at the bidder's expense. Site levels, Soil data made available are only for the information of bidder and the employer is not responsible for their correctness.
- 4.2 The bidder and any of his personnel or agents will be granted permission by the Employer to enter upon its premises and lands for the purpose of such visit, but only upon the express condition that the bidder, his personnel or agents, will release and indemnify the Employer and his personnel or agents from and against all liability in respect thereof, and will be responsible for death or personal injury, loss of or damage to property, and any other loss, damage, costs and expenses incurred as a result of the inspection.
- 4.3 The bidder should carefully inspect the site to assess the prevalence of differing soil classifications and quote the rate for trench excavation for laying pipeline taken into account of all soil classifications that are likely to be encountered and no extra rate will be paid for excavation of trench on account of any variation in the classification of soil met with during actual execution.

#### 5. Critical dates of bidding:

- 5.1 Invitation of bid:
- 5.2 Commencement of download of bid:
- 5.3 Pre-bid meeting:
- 5.4 Last date of submission of queries:
- 5.5 Start date of bid submission:
- 5.6 Bid submission end date:
- 5.7 Bid opening date
- 5.8 Date for physical submission of documents:
- 5.9 Date for opening of price bid:

# **B. Eligibility / Qualification Criteria**

## 6. Eligible Bidders

- 6.1 The Invitation to Bid is open to any bidder meeting the following requirements:
- 6.2 A bidder shall not be associated nor has been associated in the past, directly or; indirectly, with the Consultant or any other entity that has prepared the design, specifications and other documents for the project.
- 6.3 A bidder shall not be associated directly or indirectly with the firm engaged by the Board for providing consultancy services for the preparation and supervision of the works and any of its affiliates.
- 6.4 Bidders shall provide such evidence of their continued eligibility satisfactory to the Employer as the Employer shall reasonably request.
- 6.5. Joint Venture will not be accepted.

# 7. Qualification of the Bidder

# 7.1 General

- 7.1.1 Bidders shall provide the following as part of their bid in the prescribed formats.
- 7.1.2 A registered power of attorney authorizing the signatory of the bid to commit on behalf of the bidder should be enclosed.
- 7.1.3 Proof of registration of the firm/company under companies Act should be enclosed.
- 7.1.4 Total monetary value of Civil Engineering works performed during each of the last Five years should be furnished in Annexure I.
- 7.1.5 Annual turnover (Civil Engineering works) for the past Five financial years (Audited balance sheet for the last Five financial years) should be enclosed. Annual turnover for the past Five financial years should be certified by a registered Chartered Accountant and the certificate should be affixed with the seal of the office of the Chartered Accountant with the registration number legibly in Annexure II.

The contract receipt / contract income of the audit profit and loss account or audited income and expenditure account shall only be considered for the purpose of annual Turnover (Civil Engineering Works) for the past Five financial years.

- 7.1.6 Experience in works of similar nature and magnitude during each of the previous Five financial years, the details of works on hand and works for which bid already submitted should be furnished in the Annexure III, IV and V respectively.
- 7.1.7 List of equipment available with the bidder for deployment in the project should be furnished in Annexure VI.
- 7.1.8 Technical, administrative and managerial personnel proposed to be employed for key site management in this work with their qualification details should be furnished in Annexure VII.

- 7.1.9 Evidence of access to lines of credit and availability of other financial resources, Credit line certificates from financial institutions should be enclosed in Annexure VIII.
- 7.1.10 Litigation details of the bidder with the details of the parties concerned and the amount involved should be furnished in Annexure IX.
- 7.1.11 The bidder should declare clearly whether the bidder has been black listed, banned or debarred in Central or any other State Government / Union Territory / Public Sector undertaking (State/Central) organization in Annexure X.
- 7.1.12 Deleted
- 7.1.13 Income Tax Clearance Certificate in currency as proof of having remitted the income tax for the year prior to the previous financial year (with reference to the year in which the bid is opened)
- 7.1.14 Sales Tax Verification Certificate as proof of having remitted the sales tax. In the case of not liable to the Sales Tax Department, a valid certificate issued by the competent authority to this effect.
- 7.1.15 VAT Clearance Certificate: Tenderers are required to submit copies of valid and up-todate Odisha VAT Clearance Certificates along with their tenders, failing which their tenders will not be considered. The bidders from outside the State who intend to participate in the tender and who have not been registered under the Odisha VAT act as they have not started any business in state as yet are allowed to participate in the tender without having Odisha VAT clearance certificates subject to condition that they should submit undertaking in the form of an affidavit indicating therein that they are not registered under the Odisha VAT act as they have not started any business in state and they have no liability under the act. But before award of the final contract, such bidders will have to produce the Odisha VAT clearance certificate.

# 7.2 **Performance Eligibility:**

# a) Financial & Physical capacity:

SI.	DESCRIPTION	CRITERIA		
No.				
	Financial Turn over and Cash Flow	Rs.in Lakhs		
1.	Average Annual Turnover for the last five financial years Rs. in Lakhs (2010-11, 20011-12, 2012-13, 2013-14 & 2014-15) –25 % of BOQ value	43.60 Lakh		
2	Net worth (10% of BOQ value)	8.70 Lakh		
3.	Minimum cash flow required in Rs. in Lakhs (10% of BOQ value)	8.70 Lakh		
4	4 The bidder should have satisfactorily completed At least one work Rs.in Lakhs in a single contract in the last five years. (2010-11 to 2014-15)			
5.	Bid capacity Assessed Available Bid capacity = (A x N x 2) – B	125.00 Lakh		
6. <b>Physical (Work Experience)</b> Minimum aggregate during last five years 2010- 11 to 2014-15				
6.a	Minimum aggregate experience of Pipe laying work during the last 5 years Supply, laying, jointing and testing of pumping main of any size of same materials i.e. HDPE / DI pipes	300 m		
6.b	Minimum experience – should have constructed and commissioned a water retaining structure of capacity more than 25 m <sup>3</sup> along with piping arrangement.	25 m³		

Note : In addition to the above requirements the following criteria also to be satisfied.

# **BID CAPACITY**

Bidders will be qualified only if their available bid capacity is more than or equal to the value specified in the table above. The available bid capacity will be calculated as under

Assessed Available Bid Capacity = [A\*N\*2-B]

Where A = Maximum value of civil engineering works executed in any one year during the last three financial years [updated to 2015-16 (current) price level @ 6.00% per annum] taking into account the completed as well as works in progress.

- N = Number of years prescribed for completion of the works for which bids are invited i.e. 0.75 year.
- B = Value of existing commitments and on-going works to be completed during the next One year. [Updated to 2015 16 (Current) Price Level]
- 7.3 In order to prove that the Goods offered are of acceptable quality and standard, the bidders shall furnish documentary evidence that the Goods offered have been in production and similar capacity have been sold, as indicated in the table below. Further documentary evidence to establishment the manufacturers credential including the certificate from the manufacturing company's Auditor is requested to be submitted along with the bid.

		Manufactur	er's Experience Criteria		
Item	Goods	Minimum No. of years preceding the due date of tender the goods offered are in production	Minimum average units sold per year		
1	Pumps, Electrical & Mechanical equipment				
1.1	Pumps:				
	Submersible Pump	5	50 Units <sup>*</sup>		
2	Valves				
	Above 200 mm size	5	200 Units**		
3	Pipes				
3.1	PVC / HDPE pipes	5	200% of total length required (KM)		

- \* Pump sets: Pump set with ISI specifications of reputed brands. such as Jyothi, Kirloskar, Best & Crompton, Calama, waterman, Atlanda, KSB, Texmo, CSI or equivalent.
- \*\* <u>Valves:</u> Valves with ISI Specifications of reputed brands, such as Kirloskar, Venus, Upadyaya, CALSONS, Endress and Hauser / Siemens / ABB / Krohne Marshall or equivalent

Unless otherwise stated in the Contract, the Accepted Contract Amount covers the entire Contractor's works under the Contract (including those under Provisional Sums, if any) and all things necessary for the proper design, installation, test, commission and trial operation of the Works. The Accepted Contract Amount shall cover the Works and the re-modifying of any defects.

# Note:

i. The performance eligibility shall pertain to the similar works executed by the tenderer in any of the Central / State Government Departments / Quasi Government Organizations and Government Undertakings, a Private Organization. The performance experience for Central / State Government Department / Undertaking / Quasi Government Organization should be supported by performance certificates issued by the concerned organization by an officer not less than the rank of Executive Engineer. The experience certificates issued by an officer below the rank of Executive Engineer or on behalf of Executive Engineer will not be considered.

In case of experience of a Private Organization, the following criteria should be satisfied:

- a) The Photographs of the works undertaken for the Private Organization should be enclosed as a proof.
- b) The certificate of the work done for the Organization be enclosed by a Senior Official who should be at least of the rank of the General Manager or Equivalent.
- c) The above certificate should be also Notarized.
- ii. For the experience certificates furnished by the bidders which are obtained from the Departments outside the State, clarification will be obtained by the Employer from the concerned Department whenever felt necessary as to whether the details furnished in the certificates are genuine, before finalization of evaluation.
- iii. The bills / claims should be prepared by the contractor as per Agreement and in accordance with the agreement executed and submitted to the Department
- iv. Sub contractors' experience for the particular works to be sublet **shall not be taken into account** for arriving at the eligibility of the contractor / firm.

## **Special Condition:**

In case if a contractor/firm worked as sub-contractor previously, then their experience in those particular components of work will be considered only if their sub contract/sublet **work was properly approved by the User Department.** A certified copy to that effect from Engineer-in-charge (not below the rank of Executive Engineer) must be produced for arriving at the performance eligibility for the particular work to be sublet.

# 7.4. Disqualification:

Even though the bidders meet the above qualifying criteria, they are subject to be disqualified at any point of time if they have

- i) made misleading or false representation in the form statements and attachments submitted and/or
- ii) Record of poor performance during the last 5 years as on the date of application such as abandoning the work, rescinding of contract for which the reasons are attributable to the non-performance of the Contractor, inordinate delays in completion, consistent history of litigation awarded against the applicant or any of its constituents or financial failure due to bankruptcy etc.
- iii) Debarred / blacklisted as on the date of application by any Central / State Government Department / Undertaking / Organization and their bid will not be taken up for evaluation.

# **SPECIAL ATTENTION TO BIDDERS:**

- I. Copies of <u>experience certificates</u> obtained from the Officer not below the Rank of **Executive Engineer** of respective user departments <u>must be attested by Notary</u> <u>Public and produced</u>.
- II. These Certificates should contain the following details

<ol> <li>Name of Scheme (Name of the State also to be specified)</li> <li>Contract No. and date</li> </ol>	e :	
3) Value of contract	:	Rs.
4) Name of contractor with full address	:	
5) Period of completion as specified in the contract	:	
6) Date of commencement of work		:
7) Actual date of completion/ commissioning		:
8) Reason for the delay if any		:
9) Full details of components executed under this contract		:

# 10) Performance of the work should contain the following:

Component	Performance
i) In case of I.W / Collection well / : intake well/Jack well/Foot Bridge/ Off take Well	Whether completed and commissioned satisfactorily?
<ul> <li>ii) In case of pipeline work (Type of each pipe with dia, length, pressure must be given)</li> </ul>	Whether completed and commissioned satisfactorily?
iii) In case service reservoirs (with capacity of S.Rs. to be clearly Mentioned)	Whether constructed and commissioned satisfactorily?
iv) In case of pumping Machinery installed (The capacity of K.W. must be given)	Whether commissioned satisfactorily?

- v). In case of Water Treatment Plant (capacity in \_\_\_\_\_ MLD type components)
- : Whether completed and commissioned satisfactorily.

Signature of Officer with Seal

# C. BID DOCUMENTS

# 8. Contents of Bid Documents

8.1 The Bid Documents will comprise the following documents and addenda issued in accordance with clause 10 below:

Invitation for Bids Instruction to Bidders Eligibility/Qualification Criteria Forms of Bid Programme Schedule and financial mile stone. Payment Schedule General Conditions of the Contract Special Conditions of Contract Forms of Agreement Indemnity Bond Forms of performance Bank Guarantee (Unconditional). Forms of Bid security (Bank Guarantee) Technical Specifications. Bill of Quantities Drawings

#### 9. Clarification of Bid Documents.

9.1 The Contractor shall carefully examine the tender documents and be fully informed of all the conditions and matters, which may in any way affect the work or the cost thereof. Should a Contractor find any discrepancy in or omission from the specification or any other part of the tender documents or should he be in doubt as to their meaning, he should immediately address a clarification on-line **as per the critical dates mentioned in the DTCN.** 

#### **10. Amendment to Bid Documents**

10.1 At any time prior to 48 hours to the deadline for submission of bids, the Employer may amend the bid documents by issuing an addendum or corrigendum which shall be binding upon all bidders.

10.2 Any Addendum thus issued shall be part of the bid documents and shall be uploaded in the eprocurement site as specified earlier. Prospective bidders are advised to keep a watch on the proceedings through their DSC on critical dates as per the DTCN.

10.3 To give prospective bidders reasonable time in which to take an addendum / corrigendum into account in preparing their bids, the Employer may extend as necessary the deadline for submission of bids, in accordance with **Clause 21.2** of "Submission of Bids".

# 11. Language of the Bid

11.1 The bid, and all correspondences and supporting documents related to the bid exchanged by the bidder and the Employer shall be written in English. Supporting documents and printed literature furnished by the bidder may be in other language provided they are accompanied by an accurate translation of the relevant passages in English language, in which case, for the purpose of interpretation of the bid, the translation shall prevail.

# **12. Documents comprising the Bid**

12.1 The bid submitted by the bidder shall comprise the following:

# Cover – 1 (Technical Bid)

- i. The Bid Documents duly filled and signed.
- ii. List of Annexures
  - a) Performance of the Bidder showing value of Civil Engineering work for the past Five years (7.1.4) **Annexure I**
  - **b)** Average Annual Construction Turnover (Civil engineering work) for the last Five financial years (7.1.5) **Annexure II**
  - **c)** Experience in works of similar nature and Magnitude within a period of 5 financial years (7.1.6) **Annexure III**
  - d) Commitment of works on hand (7.1.6) Annexure IV
  - e) Works for which Bid are already submitted (7.1.6) Annexure V
  - f) List of Equipment available with Bidder (7.1.7) Annexure VI
  - **g)** Qualification / Experience of key personnel proposed for technical and administrative functions under this contract (7.1.8) **Annexure VII**
  - h) Sample Format for evidence of access to or availability of credit facilities (7.1.9) Annexure - VIII
  - i) Details of Litigation (7.1.10) Annexure IX

-86-

- **j)** Declaration by the bidder -(7.1.11) **Annexure X**
- k) Details of components proposed to be sublet and sub-contractors involved (7.1.12) Annexure - XI
- I) Technical staff to be employed (Para 10 of General Conditions) Annexure XII
- iii. List of Certificates.
  - a) Signature of the proprietor or proprietress attested by the Notary Public (2.2)
  - b) Signature of all the partners/power of attorney attested by the Notary Public (2.3)
  - c) Registration of the firm, signature of the authorized person attested by the Notary Public -(2.4)
  - d) A copy of the listed power of attorney authorizing the signatory of the bidder -(7.1.2)
  - e) Proof of registration of firm / Company (7.1.3)
  - f) Audited Balance Sheets (7.1.5)
  - g) Credit line Certificate from Financial institutions (7.1.9) (Format-VIII)
  - h) Income Tax Clearance Certificate (7.1.13)
  - i) Sales Tax Verification Certificate (7.1.14)
  - j) Certificate of performance issued by not less than the rank of Executive Engineer of the organization concerned/responsible person of the private organization (7.3)
- iv) Bid Security
- v) Any other material required to be completed and submitted by the bidders in accordance with these instructions.

# Cover - II (Price Bid)

12.2 Priced Bill of Quantity uploaded on-line in approved template in xls format.

- 12.2 The bidder shall only submit single copy of the document. He is required to check the documents uploaded with the requirement asked for in the bid. Only after satisfying that all the documents have been uploaded, he should activate submit button. His bids shall not be considered responsive and action as per relevant clause shall be taken if he does not provide the required documents or provided illegible document. Clarity of the document may be ensured by taking out a sample printing. Late bids are automatically rejected by the system.
- 12.3 Conditional tenders are liable for rejection.

# 13. Bid Prices

- 13.1 The contract shall be for the whole works as described in sub clause (1.1), based on the priced bill quantities submitted by the bidder.
- 13.2 Bill of Quantity in Microsoft Excel format shall be made available to the bidder. The bidder shall download that particular Excel sheet and fill in rates in figures at the appropriate location. The bidder will only fill in the designated cell. **The bidder is not supposed to change or modify the format of the excel sheet in any form.**
- 13.3 All duties, taxes and other levies payable by the contractor, under the contract or for any other cause shall be included in the rates, prices and total bid price submitted by the bidder.
- 13.4 The rates and prices quoted by the bidder are subject to adjustment during the performance of the contract in accordance with the provisions of clause 50, if applicable.

## 14. Currencies of Bid and Payment

14.1 The unit rates and the prices are only available as Indian Rupees in the BoQ format made available by the client in the e-procurement portal.

# 15. Bid Validity

- 15.1 Bids shall remain valid for a period not less than **one hundred and twenty days** from the date of opening of Technical Bid. A bid valid for a shorter period shall be rejected by the Employer as non-responsive.
- 15.2 In exceptional circumstances, prior to expiry of the original time limit, the Employer may request the bidders to extend the period of validity for a specific additional period. The request and the bidders' response shall be made in writing or by e-mail or facsimile. A bidder may refuse the request without forfeiting his bid security. A bidder agreeing to the request will not be required or permitted to modify his bid, but will be required to extend his bid security for; the period of extension.

# 16. Bid Security

16.1 The bidder shall furnish, as part of his bid, as bid security of **Rs. 1.75 lakh (Rupees One lakh** and seventy-five thousand only) duly pledged in favour of the **Project Engineer**, **P.M Unit**, **OWSSB**, **Puri** in any one of the following forms Demand draft / Deposit call receipt / Fixed deposit receipt / Bank guarantee issued by any Nationalized Bank / Scheduled Bank located in India, National savings certificate, Post office Savings Bank deposits.

Unconditional Bank Guarantee in the prescribed format for the bid security issued by a Nationalized Bank / Scheduled Bank located in India & valid for 60 days after the end of the validity period of the bid.

FDR and deposits at call receipts should contain lien certificate issued by the Bank for encashment by department. The FDR furnished by the firm should also bear the signature of the authorized signatory on a revenue stamp at the back of the FDR.

- 16.2 Any bid not accompanied by bid security in stipulated form shall be rejected by the Employer as non-responsive.
- 16.3 The bid security of the unsuccessful bidders will be returned as promptly as possible, but not later than 30 days either after the expiration of the period of bid validity or after finalization of the bid whichever is later.
- 16.4 The bid security of the successful bidder will be returned after the bidder has furnished the required performance security and signed the agreement. No interest is payable on Bid security by the Employer.
- 16.5 The bid security shall be forfeited.
  - In the case of bidder withdrawing or modifying his bid during the period of bid validity
  - If the bidder does not accept the corrections of the bid price, pursuant to clause 28 of "Bid Opening and Evaluation"
  - In the case of a successful bidder failing to furnish the performance security in the specified form within the stipulated time.
  - In the case of successful bidder failing to enter into agreement within the stipulated time.
  - In the case of the bidder severing the conditions after intimation of the acceptance of the bid.

# 17. Compliance to Technical Design and Specifications.

17.1 Bidders shall submit their offers that comply with the requirements of the bidding documents including the basic technical design as indicated in the drawing and specifications.

# 18. Format and Signing of Bid

18.1 The technical and price bids (BOQ) as issued by the Employer should be submitted digitally signed and uploaded at the e-procurement portal. Any deficiency shall make the bid automatically rejected.

#### 19. Pre Bid Meeting:

- 19.1 A pre bid meeting has been scheduled on ...... at OWSSB, Satyanagar at 11.30 AM.
- 19.2 The purpose of the meeting will be to clarify issues and to answer questions on any matter than may be raised at that stage.
- 19.3 The bidder is requested, as far as possible, to submit the questions in writing or by e-mail, to reach the Employer not later than one week before the meeting. It may not be practicable at the meeting to answer questions received late.
- 19.4 Minutes of the meeting, including the text of the questions (without Identifying the source of enquiry) and the responses given together with any responses prepared after the meeting, will be uploaded for reference by all bidders. Any modification of the bidding documents listed in clause 23.1 of "Submission of Bids", which may become necessary as a result of the pre-bid meeting shall be made by the Employer exclusively through the issue of an addendum pursuant to clause 10 of the "Bid Document" and not through the minutes of the pre bid meeting. This will be hosted on www.tenderodisha.gov.in
- 19.5 Attendance at the pre bid meeting is not mandatory and non-attendance will not be a cause for disqualification of the bidder.

# E. SUBMISSION OF BIDS

## 20. Procedure:

- 20.1 Two cover system shall be adopted for submission of bids.
- 20.2 The first cover shall contain the technical bid documents, supporting material relating to the eligibility criteria, Bid Security in the proper form and other connected Certificates all in pdf format uploaded in the e-procurement portal.
- 20.3 No indication direct or indirect, implicit or explicit regarding the rates and prices should be made in the technical bid or any other documents submitted in the first cover.
- 20.4 The second cover shall contain the Price Bid (BoQ) in .xls format alone as per the eprocurement procedure.
- 20.5 The bids should be uploaded as prescribed by the Employer.
- 20.6 The bidder shall only submit single copy of the document. He is required to check the documents uploaded with the requirement asked for in the bid. Only after satisfying that all the documents have been uploaded, he should activate submit button. His bids shall not be considered responsive and action as per relevant clause shall be taken if he does not provide the required documents or provided illegible document. Clarity of the document may be ensured by taking out a sample printing.

#### 21. Deadline for Submission of the Bids

- 21.1 Bids are to be submitted / uploaded in accordance with the critical date and time provided in the DTCN. The bidder should not take any chance in attempting to upload the bid at the last hour which may result failure due to non-availability of the e-portal, low band width, traffic jam etc. The bidder should be selected a safe time for such uploads.
- 21.2 The Employer may extend the deadline for the submission of bids by making date corrigendum in accordance with clause-10 of "Bid Document" in which case all rights and obligations of the Employer and the bidders previously subject to the original deadline will then be subject to the new deadline.

# 22. Late Bids

22.1 The system shall reject submission of any bid through portal after closure of the receipt time. For all purpose the portal time displayed in the system shall be the time to be followed by the bidder.

#### 23. Modification, Substitution and Withdrawal of Bids

23.1 In case of submission of Bids through the e-Procurement Portal, it is allowed to modify the bid. The bidder shall have to log on to the system and resubmit the documents as asked for by the system including the BOQ. In doing so, the bids already submitted by the bidder will be removed automatically from the system and the latest bid only will be admitted. But the bidder should avoid modification of bid at the last moment to avoid system failure or malfunction of internet or traffic jam. If the bidder fails to submit his modified bids with in the designated time of receipt, the bids already in the system shall be taken for evaluation.

- 23.2 In case of submission of Bids through the e-Procurement Portal, withdrawal of bid is allowed. The bidder has to click on the "withdraw" button and record the necessary justification for the same in the space provided. In addition to this, he has to write a letter addressed to the Officer inviting the bid and up load the scanned document to portal in respective bid. The system shall not allow any withdrawal after expiry of the closure time of the bid.
- 23.2 Bids cannot be modified, substituted or withdrawn after the deadline for submission of bids.

# F. BID OPENING AND EVALUATION

# 24. Bid Opening

24.1 In case of submission of Bids through the e-Procurement Portal, the bidders who participated in the online bidding can witness opening of the bid from any system logging on to the portal away from opening place. The bids can only be opened by the pre-designated officials only after the opening time mentioned in the bid.

# 25. Process to be Confidential

25.1 The bid (cover-I) shall be downloaded by the employer for evaluation. Information relating to the examination. Clarification, evaluation and comparison of bids and recommendations for the award of a contract shall not be disclosed to bidders or any other person not officially concerned with such process until the award to the successful Bidder has been announced. Any effort by a bidder to influence the Employer's processing of Bids or award decisions may result in the rejection of his bid.

# 26. Clarification of Bids.

26.1 To assist in the examination, evaluation and comparison of bids, the Employer may, at his discretion, ask any Bidder for clarification of his bid, including breakdown of unit rates. The request for clarification and the response shall be in writing or by e-mail, but no change in the price or substance of the Bid shall be sought, offered, or permitted except as required to confirm the correction of arithmetic errors discovered by the Employer in the evaluation of the Bids in accordance with Clause 29 of "Evaluation and comparison of Bids".

# 27. Examination of Bids and Determination of Responsiveness

- 27.1 Prior to detailed evaluation of Bids, the Employer / Client will determine whether each Bid
  - (a) meets the eligibility criteria set out in clause (7),
  - (b) has been properly signed,
  - (c) is accompanied by the required securities and
  - (d) is substantially responsive to the requirements of the Bid Documents,
- 27.2 A substantially responsive Bid is one which conforms to all the terms, conditions and specifications of the Bid Documents, without material deviation or reservation. A material deviation or reservation is one (a) which affects in any substantial way the scope, quality or performance of the works. (b) which limits in any substantial way, inconsistent with the Bid Documents, the Employer's rights to the Bidder's obligations under the contract, or (c) whose rectification would affect unfairly the competitive position of other bidders presenting substantially responsive Bids.
- 27.3 If a Bid is not substantially responsive, it will be rejected by the Employer, and may not subsequently be made responsive by correction or withdrawal of the non-conforming deviation or reservation. The decision of the Employer on the issue whether the bid is responsive or not" will be final and binding on the bidders. The Employer is not bound to disclose the reason in case a bid is determined by him as non-responsive.

## 28. Correction of Errors

- 28.1 The BoQ designed for e-procurement is normally immune to any computational error and therefore, bids determined to be substantially responsive may not have any error in terms of its arithmetic value. However, in exceptional cases if errors are noticed then the same will be corrected by the Employer as follows:
  - If any variation in the rates in words and figures, the lesser of the two will only be taken into consideration.
  - Where there is a discrepancy between the unit rate and line item total resulting from multiplying the unit rate by the quantity, the unit rate as quoted will govern.
- 28.2 The amount stated in the Bid will be adjusted by the Employer in accordance with the above procedure for the correction of errors and shall be considered as binding upon the Bidder. If the Bidder does not accept the corrected amount of the Bid, his bid will be rejected and his bid security may be forfeited in accordance with Clause 16.5 of "Preparation of Bids".

#### 29. Evaluation and Comparison of Bids.

- 29.1 The Employer will evaluate and compare only the Bids determined to be substantially responsive in accordance with Clause 27 of "Examination of Bids and Determination of Responsiveness".
- 29.2 In evaluating the Bids, the Employer will determine for each Bid the evaluated Bid Price by adjusting the Bid price as follows:
  - Making any correction for errors pursuant to Clause 28 of "Bid Opening and Evaluation". or
  - making appropriate adjustments to reflect discounts or other price modifications offered in accordance with Clause 23 of 'Submission of Bids'.

#### 29.3 The Employer reserves the right to accept or reject any variation / deviation.

29.4. If the Bid of a successful Bidder is seriously unbalanced in relation to the Engineer's estimate of the cost of work to be performed under the contract, the Employee may require the Bidder to produce detailed price analysis for any or all items of the Bill of Quantities to demonstrate the internal consistency of those prices with the construction methods and schedule proposed.

After evaluation of the price analysis, the Employer may require that the amount of the Performance Security set forth in Clause 34 of; "Award of Contract" be increased at the expense of the successful Bidder to a level sufficient to protect the Employer against financial loss in the event of default of the successful Bidder under the Contract.

When the bid amount is up to 10% less than the estimated cost, no additional performance security is required to be deposited. When the bid amount is less than the estimated cost by more than '10% and within 15%, in such an event, the successful bidder will deposit the additional performance security to the extent of 1.5 tlmes of the differential cost of the bid amount and 90 % of the estimated cost' - (As per Amendments to Appendix-IX, Clause-36 of OPWD Code, Vol-II by inclusion vide Govt. Of Odisha, Works Deptt. Office Memorandum No-12366 Dated 08.11.2013)

If the rate quoted by the bidder is less than 15% of the tendered amount, then such a bid shall be rejected and the tender shall be finalized basing on merits of rest bids. But if more than one bid is quoted at 14.99% (Decimals up to two numbers will be taken for all practical purposes) less than the estimated cost, the tender accepting authority will finalize the tender through a transparent lottery system, where all bidders/their authorized representatives, the concerned

Project Engineer and DAO will remain present. (As per Amendments to Appendix-IX, Clause-36 of OPWD Code, Vol-II by inclusion vide Govt. Of Odisha, Works Deptt. Office Memorandum No-12366 Dated 08.11.2013).

## 29.5 Negotiations:

Negotiations will be held if required with the lowest valid tenderer. In the event of the  $L_1$  tenderer has furnished any condition which grossly affects the tender value / contains such conditions which make the value of the offer indefinite, he may be given an opportunity to withdraw such condition(s) to make the tender definite. Failure to withdraw such condition(s) may lead to rejection of the tender as in consistent / non responsive. In such case the employer may explorer the possibility of considering the next valid tender as  $L_1$ .

If L1 bidder does not turn up for agreement after finalisation of the tender, then he shall be debarred from participation in bidding for three years and action will be taken to black list the contractor. In case, the L2 bidder, if fulfils, other required criteria would be called for drawing agreement for execution of work subject to condition that L2 bidder negotiates at par with the rate quoted by the L1 bidder otherwise the tender will be cancelled. (As per the Government of Odisha, Works Department Office Memorandum No.12366 dated 08.11.2013 on amendment to Para No. 3.5.14, Note-I of OPWD Code Vol-I, by inclusion.)

# G. AWARD OF CONTRACT

#### 30. Award Criteria:

30.1 Subject to Clause 29 of "Evaluation and Comparison of bids", the Employer will award the contract to the Bidder, whose Bid has been determined to be substantially responsive to the Bid Documents and who has offered the lowest evaluated Bid Price, provided that such Bidder has been determined to be (a) eligible in accordance with the provision of clause 6 of "Eligibility / Qualification Criteria" and (b) qualified in accordance with the provisions of Clause 7 of "Eligibility / Qualification Criteria".

# 31. Employer's Right to Accept any Bid and to Reject any or all Bids:

31.1 The Employer reserves the right to accept or reject any bid, and to annul the bidding process and reject all bids, at any time prior to award of contract, without thereby incurring any liability to the affected bidder or bidders or any obligation to inform the affected bidder or bidders of the grounds for the Employer's action.

#### **32.** Notification of Award:

- 32.1 The Bidder whose Bid has been accepted will be notified of the award by the Employer prior to expiration of the Bid validity period by e-mail or facsimile confirmed by registered letter. This letter (hereinafter and in the Conditions of Contract called the "Letter of Acceptance"), will state the sum that the Employer will pay to the contractor in consideration of the execution, completion and maintenance of the works by the Contract race prescribed by the Contract (hereinafter and in the conditions of Contract called the "Contract Price") The issue of the letter of acceptance shall be treated as closure of the Bid process and commencement of the contract.
- 32.2 The notification of award will constitute the formation of the Contract.

# 33. Registration in Govt. of Odisha

33.1 The successful contractor / firm, if not a registered contractor in Odisha, he / they shall get himself / themselves registered in Odisha before execution of the contract.

# 34. Performance Security:

- 34.1 A) Within 15 days from the date of the Letter of Acceptance, the successful bidder shall deliver to the Employer a Performance Security
  - i) in the form of National Savings Certificate / Post Office Savings Deposit account purchased within the State of Odisha and pledged in favour of the **Project Engineer**, **PMU**, **OWSSB**, **Puri**.

# (OR)

- ii) Unconditional and irrevocable bank guarantee issued by any one of the branches of Nationalized Bank or scheduled Bank within the State of Odisha, provided they are in prescribed format (enclosed in this Document) for an amount equivalent to 5% of the total value of the contract in favour of the **Project Engineer**, **PMU**, **OWSSB**, **Puri**.
- **34.2** The bidder along with the performance security shall deliver a non-judicial stamp paper for Rs.100/- (Rupees hundred only) at his cost for executing the agreement.

# 35. Signing of Agreement:

- 35.1 The Employer on receipt of the performance security and non-judicial stamp paper, will furnish to the bidder the Agreement in the form prescribed, incorporating all terms and conditions between the Employer and the successful bidder.
- 35.2 The Bidder should remit the performance security prescribed by the Employer in the form as in Clause 34 above and sign the agreement in the presence of the Employer within 15 days from the date of Letter of Acceptance notifying the award of contract.
- 35.3 Upon furnishing the performance security by the successful bidder, the Employer will promptly notify the other bidders that their bids have been unsuccessful. The contractor after furnishing the required acceptable performance security and additional performance security, "Letter to Proceed" or "Work Order" shall be issued by the Engineer-in-charge with copy thereof to the procurement Officer-Publisher. The Procurement Officer- Publisher shall upload the summary and declare the process as complete.
- 35.4 Failure of the successful bidder to comply with the requirements of Clause 34 & 35 and 35.2 of "Award of Contract" shall constitute a breach of contract, cause for annulment of the award, forfeiture of the bid security and any such other remedy the Employer may take under the contract

# Amendment to Agreement

35.5 Any amendment shall be issued by mutual consent between the Employer and the contractor only without any contrary to the bid conditions.

# 36. Mobilization Advance:

Mobilization advance not allowed.

# **37.** Forfeiture of Performance Security:

37.1 The performance security is liable to be forfeited in cases where the firm / contractor fails to carry out the work in accordance with the specifications, terms and conditions of the contract leading to termination of the contract.

# **IV- PROGRAMME SCHEDULE**

# **38. Project completion and Financial Milestone:**

- 38.1 The twenty eighth day from the date of issue of work order shall be reckoned as the start date of the contract period.
- 38.2 Entire project must be completed in all respects within **Nine months** for construction work and One month for trial run, successful commissioning & proof of guaranteed performance.
- 38.3 The milestone for each component would be as under:

SI. No.	Description	% of achievement (Financial)	Cumulative % of Achievement (Financial)
1.	Up to I Quarter (3 Months)	40 %	40 %
2.	Up to II Quarter (6 months)	30 %	70 %
3.	Up to III Quarter (9 months)	30 %	100%
4.	After completion of work – One Month		Trial run

## 39. **Programme Schedule / Rate of Progress / Milestone:**

- 39.1 The Contractor, within seven days from the date of signing of the agreement shall submit to the Engineer for approval **an Activity Chart showing the general methods, arrangements, order and timing for all the activities in the Works.**
- 39.2 An update of the Activity Chart shall be a Programme showing the actual physical progress achieved on each activity and the progress to be achieved on the remaining work including any changes to the sequence of activities. The Contractor shall submit to the Engineer in charge, for approval, an updated Activity Chart. The Employer reserves the right to approve or reject the updated Activity Chart without prejudice to levying of liquidated damages for slow progress.

# 40. Penalty for Defective Construction:

If any defect is noticed by the Employer in the construction of any portion of work/component, the Employer shall levy penalty up to 10% of the total value of the defective work as assessed by the Engineer-in-charge, in addition to rectification of defective works at his cost.

#### 41. Liquidated damages:

41.1 Provided the firm/contractor fails to maintain the required rate of progress/mile stones liquidated damages will be invoked at the rate of 0.05% per week for the unfinished work. The firm/ contractor achieve the next milestone within the stipulated period cumulatively 100 (i.e. including the first mile stone) the levied Liquidated Damages will be revoked The amount recoverable towards liquidated damages shall however be restricted to 10% of the total contract value. The imposition of the liquidated damages clause will be without prejudice to the rights of the Employer to terminate the contract as time barred.

41.2 For imposing liquidated damages, detailed show cause notice shall be served on the defaulting firm/contractor either by RP with AD or through personal service. The first notice shall be served allowing 15 days' time to the firm / contractor for furnishing the reply by them. In case of non-receipt of reply on expiry of 15 days' time from the date of first notice, the second notice shall be served allowing 7 days of time to the firm/contractor for furnishing the reply by them. Again in case of non-receipt of reply on expiry of 7 days' time from the date of second notice, the third notice shall be served allowing 3 days of time to the firm / contractor for furnishing the reply by them. On receipt of the reply, it shall be verified by the Engineer-in-charge and liquidated damages clause shall be invoked by issuing an explicit speaking order to the firm / contractor. Similarly, the non-receipt of any reply from the firm / contractor shall attract imposing the liquidated damages clause automatically and in this case also, the liquidated damages shall be imposed by issuing an explicit speaking order to the firm / contractor.

# 42. Foreclosure of Works:

The Employer shall have the right to issue notice to the firm/contractor, for any reason whatsoever does not require the whole or part of the works to be carried out after the award of the contract. The contractor shall not have any claim towards compensation or whatsoever, on account of any profit or advantage, which he might have derived from the execution of such works. For the works executed which could not be utilized in view of the foreclosure, the firm / contractor shall be paid a eligible amount as certified by the Engineer in charge.

# V- PAYMENTS AND RECOVERIES

# 43. Payment Schedule:

<u>SI No</u> .	Description of item of work			Payment (%)
01.	Construction of sludge receiving chamber and screen chamber			- 1%
02.	Construction of settling cum thickening tank			-12%
	i.Construction of tank base with PCC foundation &	earth exc	avation	
	tank wall, baffle wall	(6%)		
	ii.Piping arrangement	(1%)		
	iii.Construction of walkway	(2%)		
	iv. pumps and connections	(1.5%)		
	iv.Testing and commissioning	(1.5%)		
03.	Construction of sludge drying bed and sludge store	age shed		-22%
	i.Construction of sludge drying bed		(10%)	
	ii.Procurement and placing of filter media in beds		(5%)	
	iii. Construction of Sludge storage shed up to roof	level	(4%)	
	iv.Construction of structure for SDB and sludge sto	orage	(3%)	
04.	Construction of production well with OHT of 5000	ltr capacity	/ + piping.	-2%
05.	Yard lighting arrangement			-4%
06.	Construction of internal road with 3.5 m wide & 10	00 mtr lon	g	-30%
	i.Up to 250m length	(7.5%)		
	ii.From 250 m length to 500 m length	(7.5%)		
	iii.From 500 m length to 750 m length	(7.5%)		
	i. From 750 m length to 1000 m length	(7.5%)		
07.	Construction of protection wall around the Septage 720 m long.	e Treatme	nt Plant	-15%
i.Up to	240 m length	(5%)		
ii.From	240 m length to 480 m length	(5%)		
iii. Fro	m 480 m length to 720 m length	(5%)		
08.	Site development, plantation, landscaping, laborat i.Site development	ory equipr (4%)	nent etc	14%
	ii.Plantation and landscaping	(5%)		
	iii.Procurement of Laboratory equipment	(5%)		

Total 100%

Trial run Period: Trial run of the scheme – One month without Cost.

Note:

- The percentage of payment mentioned above are with reference to the total value of each component as per the agreement entered into by the firm/contractor.
- The payment shall be made for each component as per the actual measurement up to the percentages mentioned above for the stage of progress of each component. In the case of actual value of works carried out becoming lesser than the percentage limits prescribed for the stages, the payments shall be restricted to the actuals.
- 5% of the value of every running bill shall be retained by the Employer as additional performance security.
- Payments shall become eligible only for finished items of works in all respects.

# 43.1 Preparation of bills:

The Contractors will submit their bills every month in the M. Book format for the Quantity only of the relevant running bill duly signed. This will be treated as claim of the Contractor to consider payment every month.

The Contractor shall submit their bills to the Executive Engineer or any of his subordinate officer under his control as directed by the Executive Engineer. The Executive Engineer shall be responsible to scrutinize and make payment to the Contractor within 15 days from the date of submission of bills by the Contractor concerned.

#### 44. Release of Performance Security & Retention Amount:

44.1 The security deposit of 5% as the retention amount made in every running bill shall be released after the works are completed in all respects and after completion of defect liability period.

#### 45. Recovery of money payable to OWSSB:

All losses, costs, damages and expenses and other money payable to the Board by the contractor under any stipulation in the contract, may be retained out of any money due or which may subsequently become due from the Board to the contractor under any contract or otherwise whatsoever and in case such money then due or to become due to the contractor by the Board shall be insufficient to pay such losses, costs, damages, and other money payable to the Board by the contractor, it shall be lawful for the Engineer in charge without any further consent on the part of the contractor to sell notes for the securities deposited in the Board by the contractor as aforesaid and with and out of the proceeds of such sale, after payment of all expenses connected therewith or reimburse and pay to the Board all such losses, cost, damages and expenses and other money payable to the contractor. And in case such proceeds of sale of the said securities shall be insufficient for such purpose then and in that case it shall be lawful for the Board to recover the residue thereof, if necessary by legal proceedings and or by resorting to revenue recovery act against the contractor.

#### 46. Income Tax

46.1 During the course of the contract period, deduction of income tax shall be made at the prevailing rates from every payment as may be specified by the Income Tax Department and as amended from time to time.

#### 47. Sales Tax

47.1. From every payment made to the firm/ contractor, deduction at source towards tax shall be made for civil works contract as applicable (presently @ 4%) subject to issue of amendments from time to time by Odisha Commercial Tax Department.

#### 48.Excise Duty & Service Tax.

#### 48. a. Excise Duty.

#### All rates are inclusive of Excise Duty.

Excise duty is applicable in Water Supply Schemes wherever necessary as prescribed in Notification No. 12/2012 – Central Excise, Dated: 17.03.2012. Subject to the issue of amendments from time to time by GOI, Ministry of Finance, Department of Revenue, New Delhi.

## b. Service Tax.

Service taxes applicable wherever necessary as per Notification No: 25/ 2012 – Service tax, dated: 20.06.2012 subject to issue of amendments from time to time by GOI, Ministry of Finance, Department of Revenue, New Delhi.

# 49. BUILDING AND CONSTRUCTION WORKERS WELFARE CESS

Towards contribution of fund for the benefit of manual workers employed in the construction works an amount equivalent to (1%) one percent of total estimated cost of the construction work proposed will be paid by the Employer by way of deducting the amount from each running bill and deposited to the respective welfare Board, subject to issue of amendments from time to time by the respective department of Government of Odisha.

(Provision for this contribution has been appropriately made in the Estimates sanctioned for the schemes and the amount would be remitted at the end of the financial year to the labour welfare Board)

# 50. Price Adjustment:-

# 50.1 The conditions for price adjustment shall be as follows.

Price Variation / Escalation Clause: (Vide Works Deptt. Office Memorandum No.12606/W dt.24.12.2012)

Contract price shall be adjusted for increase or decrease in rates and price of Labour, Cement, Steel, Bitumen, Pipes, POL & other material component in accordance with the following principles and procedures as per formula given below:-

# i) - REIMBURSEMENT / RECOVERY DUE TO VARIATION IN PRICES OF MATERIALS OTHER THAN (STEEL, CEMENT, BITUMEN, PIPES & P.O.L.)

If during the progress of the work, the price of any material (excluding the cost of Steel, Cement, Bitumen & P.O.L) incorporated in the work (not being materials supplied from the Engineer-in-charge's store) in accordance with Clause thereof increases or decreases as a result of increase or decrease in the average wholesale price index (all commodities), and the contractor thereupon necessarily and properly pays in respect of that material (incorporated in the work) such increased or decreased price, then he shall be entitled to reimbursement or liable to refund, quarterly as the case may be, such an amount as shall be equivalent to the plus or minus difference of 85% in between the average wholesale price index (all commodities) which is operating for the quarter under consideration and that operated for the quarter in which the bid was received (last date of receipt) as per the formula indicated below provided that the work has been carried out within the stipulated time or extension thereof as are not attributable to him. If penalty is levied for delayed completion of the work, the contractor shall not be eligible to get price escalation on the above materials on the value of works executed during the extended period.

# The clause will be applicable to the contracts where original stipulated period of completion is more than 18 months.

In the situation where the period of completion is initially stipulated in the agreement as less than 18 (eighteen) months but subsequently the completion period has been validly extended on the ground that the delay in completion is not attributable to the contractor and in the result the total period including the extended period stands more than 18(eighteen) months or more, price escalation for other materials is admissible only for the remaining period excluding 18(eighteen) months there from.

Formula to calculate the increase or decrease in the price of materials:

Price adjustment for increase or decrease in cost of materials other than cement, steel, bitumen, pipes and POL procured by the contractor shall be paid in accordance with the following formula.

 $V_m = 0.85 \times P_m = 100 \times R \times (M_i - M_0) / M_0$ 

 $V_{m}$  = Increase or decrease in the cost of work during the quarter under consideration due to changes to rates of materials other than cement, steel, bitumen, pipes and POL.

R= Value of work done during the quarter under consideration excluding the work executed under extra items if any at prevailing schedule of rate / derived rates.

 $M_0$  = The all India wholesale price index (all commodities) prevailed during the quarter of last date of receipt of bids (as published by the Economic Adviser to Govt. of India, Ministry of Industry and commerce, New Delhi)

 $M_i$  = The all India wholesale price index (all commodities) for the quarter under consideration as published by Economic Advisor, govt. of India, Ministry of Industry and commerce, New Delhi. In respect of the justified period extended for completion of the work, the index prevailing at the time of stipulated date of completion or the prevailing index of the period under consideration, whichever is less, shall be considered.

 $P_m$  = Percentage of material component (other than cement, steel, bitumen, pipes and POL) of the work, as indicated in clause – 3.19(d) below.

# ii) REIMBURSEMENT / RECOVERY OF DIFFERENTIAL COST DUE TO VARIATION IN PRICES OF PRINCIPAL MATERIALS (STEEL, CEMENT, BITUMEN AND PIPES NOT ISSUED BY DEPARTMENT) AFTER SUBMISSION OF TENDER.

If after submission of the tender, the prices of Steel, Cement, Bitumen and Pipes (not being supplied by the Department) increases / decreases beyond the price (s) prevailing at the time of the last date for submission of tenders including extension for the work, the contractor shall be eligible to get differential cost due to such hike on the value of works execute during the stipulated period and during the extended period when the reason of delay in completion of the work is not attributable to the contractor, If penalty is levied for delayed completion of the work, the contractor shall not be eligible to get price variation on the above materials on the value of works executed during the extended period.

Reimbursement in case of differential cost due to increase in prices of cement, steel, bitumen and pipes are to be made by the Project Engineer with prior approval of tender accepting authority subject to following conditions;

1) Contractors have to submit the vouchers showing procurement of different materials from authorized dealers for the said work.

2) Differential cost will be allowed only for the works which are progressed as per the approved work programme / revised work programme duly approved by the Engineer in charge.

Recovery in case of decrease in prices of cement, steel, bitumen and pipes shall be made by concerned Project Engineer for the contractor immediately.

The increase/decrease in prices of cement, steel, Bitumen and Pipes for reimbursement / recovery shall be determined as follow.

# a) Adjustment towards differential cost of cement.

 $V_c$ = (C<sub>i</sub> - C<sub>0</sub>)/C<sub>0</sub> x Actual quantity of cement utilize in the work during the quarter under consideration x base price of cement as prevailing on the last stipulated date of receipt of tender including extension, if any.

 $V_{c}$ = Differential cost of cement i.e. amount of increase or decrease in rupees to be paid or recovered.

 $C_i$  = All India Wholesale price index for cement for the quarter under consideration as published by Economic Adviser, Govt. of India, Ministry of Industry and commerce, New Delhi.

 $C_0$  = All India Wholesale price index (as published by Economic Adviser, Govt. of India, Ministry of Industry and commerce, New Delhi) for cement as prevailing on the last stipulated date of receipt of tender.

# b)Adjustment towards differential cost of Steel

 $V_s = (S_i - S_0) x$  Actual quantity of steel utilized in the work during the quarter under consideration.

 $V_{s}$  = Differential cost of Steel i.e. amount of increase or decrease in rupees to be paid or recovered.

 $S_i$  = cost of the Steel as prevailed during the period under consideration as fixed by Steel authority of India.

 $S_0$  = Base price of Steel prevailing as on the last date of submission of tender including extension, if any.

# c) Adjustment towards differential cost of Bitumen.

 $V_b = (B_i - B_0) x$  Actual quantity of Bitumen utilized in the work during the quarter under consideration.

 $V_b$  = Different cost of Bitumen i.e. amount of increase decrease in rupees to be paid or recovered.

 $B_i$  = Average cost of Bitumen prevailed during the period under consideration as fixed by IOCL/BPCL/HPCL.

 $B_0$  = Base price of bitumen as prevailing on the last stipulated date of receipt of tender including extension, if any.

# d) Adjustment towards differential cost of pipes.

V= 0.85P<sub>p</sub> / 100 x R(P<sub>i</sub> - P<sub>0</sub>)/P<sub>0</sub>

 $V_p$  = Differential cost of pipe i.e. amount of increase or decrease in rupees to be paid or recovered during the quarter under consideration.

 $P_p$  = Percentage of pipe component of the work as indicated in the clause 3.19(d).

R= Value of work done during the quarter under consideration excluding the value of work executed under extra items, if any, at prevailing schedule of rates or derived rate.

Pi = All India Wholesale price index for the period under consideration as published by Economic Advisor, Govt. of India, Ministry of Industry and Commerce, New Delhi, for the type of pipe under consideration.

 $P_0$  = All India Wholesale Price Index (as published by Economic Advisor, Govt. of India, Ministry of Industry and Commerce, New Delhi) as on the last stipulated date of receipt of tender including extension, if any, for the type of pipe under consideration.

# 50.2 REIMBURSEMENT / REFUND DUE TO STATUTORY RISE IN COST OF MINIMUM WAGES BY GOVERNMENT.

If after submission of the tender, the wages of labour increases or decreases as a direct result of the coming into force of any fresh law, or statutory rule or order beyond the wages prevailing at the time of the last date of submission of tenders including extensions, the contractor shall be eligible to get escalation due to such hike on the value of works executed during the stipulated period and during the validly extended period when the delay in completion is not attributable to the Contractor. If penalty is levied for delayed completion of the work, the contractor shall not be eligible to get escalation on labour on the value of works executed during the extended period.

The contractor shall within a reasonable time of his becoming aware of any alteration in the price of any such wages of labour, give notice thereof to the Engineer-in-charge stating that the same is given pursuant to this condition together with all information relating thereto which he may be in a position to supply. Engineer-in-Charge may call books of account and other relevant documents from the contractor to satisfy himself about reasonability of increase in prices of

wages and actual payment thereof For this purpose, the labour component of the work execute during period under consideration shall be the percentage (as specified in table below) of the value of work done during that period and the increase / decrease in labour shall be considered on the cost of minimum daily wages of any unskilled labourers, fixed by the Government of Odisha under minimum wages act.

# The compensation for escalation for labour shall be work out as per the formula given below.

 $V_i = 0.85 \times P_i / 100 \times R \times (L_i - L_0) / L_0$ 

 $V_i$  = Increase or decrease in the cost of work during the quarter under consideration due to changes in rates of maximum wages.

R = Value of the work done during the quarter under consideration excluding the work executed under extra items if any at prevailing schedule of rate / derived rates.

 $L_0$ = The minimum wages for labour as notified by State Govt. as prevailing on the last stipulated date of receipt of tender including extension, if any.

 $L_i$ = The minimum wages for labour as notified by State Govt. & as prevailed on the last date of quarter previous to the one under consideration in respect of the justified period extended, the minimum wages prevailing on the last date of quarter previous to the quarter pertaining to stipulated date of completion or the minimum wage prevailing on the last date of the quarter previous to the one under consideration, whichever is less, shall be considered.)

P<sub>i</sub> = Percentage of labour component of the work, as indicated in the clause **3.19(d)** 

# **REIMBURSEMENT/REFUND DUE TO VARIATION IN PRICES OF P.O.L.**

Similarly, if during the progress of work the prices of Diesel, Petrol, Oil and lubricants increases or decreases as a result of the price fixed thereof by the Government of India and the Contractor thereupon necessarily and properly pays such increased or decreased price towards Diesel, Petrol, Oil and Lubricants used in the execution of the work, then he shall be entitled to reimbursement or liable to refund, quarterly, as the case may be such an amount as shall be equivalent to the plus or minus difference of 85% in between the price of POL. Which is operating for the quarter under consideration and that operated for the quarter of last date of receipt of bids as per the formula indicated below provided

that the work has been carried out within the stipulated time or extension thee of as are not attributable to him. If penalty is levied for delayed completion of work the contractor shall not be eligible to get price escalation on POL on the value of works executed during the extended per

# Formula to calculate the increase or decrease in the price of POL.

 $V_i = 0.85 \times P_i / 100 \times R \times (F_i - F_0) / F_0$ 

 $V_i$  = Increase or decrease in the cost of work during the quarter under consideration due to Changes in rates for POL.

P<sub>i</sub>= Percentage of POL component of the work as indicated in clause – 19d below.

R= Value of work done during the quarter under consideration excluding the work executed under extra items if any at prevailing schedule of rate / derived rates.

F<sub>i</sub> = All India Wholesale price index for Fuel, Oil & Lubricant (High Speed Diesel) for the

quarter under consideration as published by Economic Adviser, govt. of India, Ministry of Industry and Commerce, New Delhi. In respect of the justified period extended, the rates prevailing at the time of stipulated date of completion or the prevailing rates of the period under consideration, whichever is less, shall be considered  $F_0$ =All India whole sale price index for fuel, oil and lubricant (High speed Diesel) as prevailing on the last stipulated date of receipt of tender including extension, if any.

The following percentages will give the price adjustment for the entire contract for different types of works as applicable given in the following table.

SI.	Category of works			% Compor	nent (cost wise)
No.			Labour (P <sub>l</sub> )	P.O.L (P <sub>f</sub> )	Steel + Cement+ Bitumen+ other materials *
1.	R&B works (% of	Road works	5	5	90
	component)	Bridge works	25	5	70
		Building works	25	-	75
2.	Irrigation works (% of	Structural work	20	5	75
	component)	Earth, Canal & Embankment work	25	10	65
3.	P.H. Work	Structural work	25	5	70
		Pipeline work	5	-	<u> Pipe – 70%</u>
					* other material -25%
		Sewer line	10	-	<u> Pipe – 70%</u>
					* other material -20%

#### Percentage Table

\*Note: - Further break up may be worked out considering the consumption of cement, steel, Bitumen and pipe in the concerned works for the period under consideration.

# APPLICATION OF ESCALATION CLAUSE:

(i) The contractor shall for the purpose of availing reimbursement / refund of differential cost of steel, bitumen, cement, pipe, POL and wages, keep such books of account and other documents as are necessary to show that the amount of increase claimed or reduction available and shall allow inspection of the same by a duly authorized representative of Government and further, shall at the request of the Engineer-in-charge, furnish documents to be verified in such a manner as the Engineer-in-charge may require any document and information kept. The contractor shall within a reasonable time of 15 days of his becoming aware of any alteration in the price of such material, wages of labour and or price of POL give notice thereof to the Engineer-in-charge stating that the same is given pursuant to this condition along with information relating thereto which he may be in a position to supply.

ii) The compensation for escalation shall be worked out at quarterly intervals and shall be with respect to the cost of work done as per bills paid during the three calendar months of the said quarter. The first such payment shall be made at the end of three months after the month (excluding the month in which tender was accepted) and thereafter at three months' interval. At the time of completion of the work, the last period for payment might become less than 3 months, depending on the actual date of completion.

If at any time after the commencement of the work the Governor of Odisha shall for any reason whatsoever not require the whole thereof as specified in the tender to be carried out the Engineer-in-charge shall give notice in writing of the fact to the contractor who shall have no claim to any payment or compensation whatsoever on account of any profit or advantage, which he might have derived from execution of the work in full but which he did not derive in consequence of the full amount of the work not having been carried out, neither shall he have any claim for compensation by reason of any alterations having been made in the original specification, drawings, designs and instruction which shall involve any curtailment or increase of the work as originally contemplated.

# VI- LIST OF ANNEXURES

No.	Description	Para No.
I	Performance of the Bidder showing value of Civil Engineering work for the past Five financial years	7.1.4
II	Average Annual Construction Turnover	7.1.5
	Experience in works of similar nature and Magnitude within a period of Five years	7.1.6
IV	Commitment of works on hand	7.1.6
V	Works for which Bid already submitted	7.1.6
VI	List of Equipment available with Bidder	7.1.7
VII	Qualification / Experience of key personnel proposed for technical and administrative functions under this contract	
VIII	Sample Format for evidence of access to or availability of credit facilities	7.1.9
IX	Details of Litigation	7.1.10
x	Declaration by the bidder	7.1.11
XI	Details of components proposed to be sublet and Sub- contractors involved	7.1.12
XII	Staff to be employed	Para 10 of General Conditions

# **VI- LIST OF CERTIFICATES**

SI. No.	Description of Certificate	Para No.
1	Signature of the proprietor or proprietress attested by the Notary Public	2.2
2	Signature of all the partners/power of attorney attested by the Notary Public	2.3
3	Registration of the firm, signature of the authorized person attested by the Notary Public	2.4
4	A copy of the registered power of attorney authorizing the signatory of the bidder	7.1.2
5	Proof of registration of firm/Company	7.1.3
6	Audited Balance Sheets	7.1.5
7	Credit line Certificate from Financial institutions	7.1.9 (Annexure-VIII)
8	Income Tax Clearance Certificate	7.1.13
9	Sales Tax Verification Certificate	7.1.14
10	VAT clearance certificate	7.1.15
11	Certificate of performance issued by not less than rank of Executive Engineer / Responsible person of the private organization.	7.2

#### -108-

#### **ANNEXURE I**

#### PERFORMANCE OF THE BIDDER SHOWING TOTAL MONETARY VALUE OF CIVIL ENGINEERING WORKS IN THE LAST FIVE FINANCIAL YEARS

Year	Monetary Value of Civil Engineering works (Rs. In lakhs)
2010 - 11	
2011 -12	
2012 – 13.	
2013 – 14.	
2014 – 15.	

Seal of the Firm

# -109-

#### **ANNEXURE II**

# ANNUAL CONSTRUCTION TURNOVER

Each Bidder must fill in this form

	Annual Turnover Data (Civil Engineering Works) in the last five Financial Years.						
SI. No.	Year	Amount Currency (INR)					
1	2010 - 11						
2	2011 -12						
3	2012 – 13.						
4	2013 – 14.						
5	2014 – 15.						
Average	e Annual Construction Turnover						

The information supplied should be the Annual Turnover of the Bidder in terms of the amounts billed to clients for each year for work in progress or completed.

Seal

(Signature of the Bidder)

#### ANNEXURE III

# EXPERIENCE IN WORKS OF SIMILAR NATURE AND MAGNITUDE WITHIN A PERIOD OF 5 YEARS. (2011-12 to 2015-16)

SI. No	Contract No. and Name of the Project	Description of the work	Name of the employer with full address	Value of the contract (Rs. In lakhs)	Date of Issue of work order and stipulated period of completion	Actual date of completion	Reason for the delay if any in completing the project

Seal of the firm

# ANNEXURE IV

# **COMMITMENTS OF WORKS ON HAND**

SI. No	Contract No and Name of the Project	Descript ion of the work	Name of the employer with full address	Value of the contract (Rs. In lakhs)	Date of Issue of work order and stipulated period of completion	Value of works remaining to be completed (Rs. In lakhs)	Anticipated date of completion

Seal of the firm

# ANNEXURE V

# WORKS FOR WHICH BID ARE ALREADY SUBMITTED

SI. No.	Contract No and Name of the Project	Description of the work	Name of the employer with full address	Value of the contract (Rs. In lakhs)	Stipulated period of completion	Date when decision is expected	Remarks if any

Seal of the firm

# ANNEXURE VI

# LIST OF EQUIPMENT AVAILABLE WITH BIDDER

SI. No	Equipment Name	Red for t	quirement the project	Availa	ability Status		Remarks
		Nos	Capacity	owned/ leased/ To be procured	Nos and capacity	Age / condition	

Seal of the firm

#### ANNEXURE VII

#### QUALIFICATION/EXPERIENCE OF KEY PERSONNEL PROPOSED FOR TECHNICAL AND ADMINISTRATIVE FUNCTIONS UNDER THIS CONTRACT

SI. No	Name of the person	Position for which proposed	Qualification	Total Years of experience	Years of experience in the proposed position	Remarks

Seal of the firm

# **ANNEXURE VIII**

# SAMPLE FORMAT FOR EVIDENCE OF ACCESS TO OR AVAILABILITY OF CREDIT FACILITIES – CLAUSE 7.1.9

#### **BANK CERTIFICATE**

This is to certify that M/s..... is a reputed company with a good financial standing.

If the contract for the work, namely..... is awarded to the above firm, we shall be able to provide overdraft / credit facilities to the extent of Rs...... to meet their working capital requirements for executing the above contract.

Name of Bank : Senior Bank Manager: Address of the Bank:

# ANNEXURE IX

# DETAILS OF LITIGATION, IF ANY

SI. No	Name of the Govt. Dept. / Private Organization (Other party)	Cause of the litigation	Amount involved (Rs. In lakhs)	Award for (or) against bidder	Remarks / present stage

Note: Should be attested by the Notary Public.

Seal of the firm

-117-

#### ANNEXURE X

# **DECLARATION BY THE BIDDER:**

Seal

.....

(Signature of the Bidder)

# ANNEXURE XI

#### DETAILS OF COMPONENTS PROPOSED TO BE SUBLET AND SUB CONTRACTORS INVOLVED

SI. No	Name of component proposed to be sublet	Name of the sub contractor	Details of experience in similar work	Annual turnover for the last 5 years (Rs. In lakhs)

Seal of the firm

# **ANNEXURE XII**

# TECHNICAL STAFF TO BE EMPLOYED

I / We shall / Will employ the following technical staff as per the prescribed rules

SI. No.	Name of the staff to be employed	Designation	Qualification

Seal of the firm

#### VII- GENERAL CONDITIONS OF CONTRACT

#### 1. DEFINITIONS

In the Contract (as hereinafter defined) the following words and expressions shall have its meanings hereby assigned to them, except where the context otherwise requires.

"Board" means Orissa Water Supply and sewerage Board, a statutory body constituted under OWSSB Act 1991 having its office at Satyanagar, Bhubaneswar 751 007 and any officer authorized to act on its behalf

"Employer" means the Orissa Water Supply and sewerage Board and shall include the officers duly authorised to act on its behalf

"Contractor" means the person or persons, firm or company whose tender has been accepted by the Employer and includes the authorised representatives, successors, heirs, executors, administrators

"Subcontractor" means any person or persons, firm or company named in the Contract as a Subcontractor for a part of the Works or any person or persons, firm or company to whom a part of the Works has been subcontracted with the consent of the Engineer and includes the authorised representatives, successors, heirs, executors, administrators of such Subcontractors

"Engineer" means the Project Engineer or any other Engineer appointed from time to time by the Employer to act as Engineer for the purposes of the works brought under this contract

"Engineer in charges" means the Executive Engineer or any other Engineer authorised by him.

"Engineer's representative" means any Resident Engineer or assistant of the Engineer or any clerk of works appointed from time to time by the Employer or/the Engineer to perform the duties set forth in respect of this Contract.

"Contract" means the Invitation for Bids and amendment made thereof, Letter of Acceptance, the formal Agreement executed between the Employer and the Contractor together with the documents referred to therein, General Conditions of the Contract, Special Conditions, Specifications, Minutes of the pre Bid conference, Design, Drawings, Schedule of Rates and Prices, Bill of quantities, Rate of Progress etc., All these documents taken together shall be deemed to form one contract and shall be complementary to one another

The quality parameters laid down in relevant BIS, CPHEEO, Bid Documents etc., are to be followed and it is stipulated to compete the entire works in all respects satisfactorily and commission within the stipulated period and maintain the scheme for the specified period.

"Contract Price" means the sum stated in the Letter of Acceptance as payable to the contractor for the execution, completion and maintenance of the works, subject to such additions thereto or deductions there from as may be provided under this Contract and the remedying of any defects therein in accordance with the provisions of the contract.

"Client" means the employer i.e. OWSSB or its authorized officer to act on its behalf.

"Constructional Plant" means all appliances or things of whatsoever nature required in or about the execution, completion or maintenance of the works but does not include materials or other things included to form or forming part of the permanent works.

"Works" shall include both permanent works and temporary works. "Permanent works' means the works of permanent nature to be executed, completed and maintained (including Plant) in accordance with the contract. 'Temporary works' means all temporary works of every kind required in or about the execution, completion or maintenance of the works and remedying of the defects therein

Specification" means the schedules, detailed designs, technical data, performance Characteristics and all such particulars referred to in the bid/contract and any modification thereof or addition thereto as may from time to time be furnished or approved by the Employer.

Drawings" means the drawings, calculations and technical information referred to in specification and any modification of such drawings approved in writing by the Engineer and such other drawings, calculations and technical information as may to time be furnished or approved in writing by the Engineer.

"Site" means the land and other places on, under, in or through which the Permanent works and/or Temporary Works are to be executed and any other lands and places provided by the Employer for working space or any other purpose as may be specifically designated in the Contract as forming part of the site.

Approved means approval in writing including subsequent written confirmation of previous verbal approval

"Test" means such test or tests as are prescribed in the specifications or considered necessary by the Engineer

'ISS" means Indian Standard Specifications

"BIS" means Bureau of Indian Standards

"Day" means a Calendar day from midnight to midnight

"Week" means seven consecutive days.

"Month" means from the beginning date of a given date of a calendar month to the end the preceding date of the next calendar month

"Quarter" means a period of three months reckoning from the Ist date of January April, July and October and counted to the last date of March, June, September and December respectively. Rupees means Rupees in Indian Currency

"Bill of Quantities" means the priced and completed bill of quantities forming part of the tender

"Tender" means the Contractor's priced offer to the Employer for the execution, completion and maintenance of the Works and the remedying of any defects therein in accordance with the provisions of the Contract, as accepted by the Letter of acceptance

Letter of Acceptance" means the formal acceptance by the Employer of the Tender

"Contractor Agreement" means the contract agreement referred to in clause(..)

Appendix to Tender" means the appendix comprised in the form of Tender annexed in these conditions.

"Commencement Date" means the date of signing the agreement or the date of handing over the site to the successful firm/contractor, whichever is earlier and this shall be reckoned as the start date of the project.

"Time of Completion" means the time for completing the execution of and passing the Tests on Completion of the Works of any section or part thereof as stated in the Contract (or as extended under Clause...) calculated from the Commencement Date

"Trial run" means the successful Trial run of the completed and commissioned project as a whole or in parts as the case may be for the stipulated period

In interpretation of these Conditions of Contract, headings shall not be deemed part thereof or be taken into consideration. Words importing persons or parties shall include firms and corporations and any organization having legal capacity. Words importing the singular only also include plural and vice versa where the context requires.

The Employer will provide instructions clarifying the queries about the contract

# 3. Authority of Engineer in Charge

It shall be accepted that the authority of the Engineer in charge shall be an integral part of the contract in all matters regarding the quality of materials, workmanship, removal of improper work, interpretation of the contract drawings and specifications, mode and procedure of carrying out the works where the decision of the Engineer in charge shall be final and binding on the contractor. The Engineer in charge shall have absolute authority on all technical matters and payment considerations.

# 4. Sufficiency of Bid

The Contractor shall be deemed to have satisfied himself as to the correctness and sufficiency of the bid and of the rates and prices stated in the Bill of Quantities, all of which shall, except insofar as it is otherwise provided in the contract, cover all his obligations under the Contract (including those in respect of the supply of goods, materials, Plant or services or of contingencies for which there is a Provisional Sum) and all matters and things necessary for the proper execution and completion of the Works and the remedying of any defects therein.

# 5. Priority of Contract Documents

The several, documents forming the Contract are to be taken as mutually explanatory of one another, but in case of ambiguities or discrepancies the same shall be explained and adjusted by the Engineer who shall thereupon issue to the Contractor instructions thereon and in such event, unless otherwise provided in the Contract. The priority of the documents forming the Contract shall be as follows:

- The Contract Agreement
- The Letter of Acceptance
- The Tender
- Conditions of the Contract
- Technical specifications
- Any other document forming part of the Contract

# 6. Secrecy of the contract document

The Contractor shall treat all documents, correspondence, direction and orders concerning the contract as confidential and restricted in nature by the contractor and shall not divulge or allow access to these matters to any unauthorized person.

# 7. Instruction in Writing

Instructions given by the Engineer or Engineer's Representative shall be in writing, provided that if for any reason, the Engineer or the Engineer's Representative considers it necessary to give any such instruction orally, the Contractor shall comply with such instruction. Confirmation in writing of such oral instruction given by the Engineer or Engineer's Representative, whether before or after the carrying out of the instructions given by the Engineer or Engineer's Representative, shall be deemed to be an instruction.

The Contractor shall commence preliminary works after the receipt by him of the LOA to this effect from the Engineer in charge. Thereafter, the contractor shall proceed with the Works with due expedition and without delay and in accordance with the programme schedule set out in the Contract.

# 9. Reference Marks

The basic center lines, reference points and bench marks shall be fixed by the Engineer in charge of the works.

The contractor shall establish additional reference points and bench marks as may be necessary at his cost. The contractor shall remain responsible for the accuracy and sufficiency of the reference and bench marks. The contractor shall take proper precautionary steps to ensure that the reference lines and bench marks established for the works are not disturbed and shall make good any damages caused.

# 10. Supervision

The Contractor shall provide all necessary superintendence during the execution of the works and thereafter as may be necessary for the proper fulfillment of the obligations under this contract. The contractor shall arrange for the deployment of proper qualified personnel at the site of work constantly, such supervising staff, apart from those separately set out as the requirements of the contract, shall be skilled and experienced technical assistants, foremen and others competent enough to produce proper supervision.

In the event of any staff of the contractor being non co-operative, negligent, incompetent of misconduct, the Engineer-in-charge shall have the liberty to object to the placement of such staff at the site or other place of works and will promptly issue notice in writing to the contractor for the removal of such staff members. It will be obligatory on the part of the contractor to remove/change such persons in the larger interests of the works.

# 11. Subletting of Contract

Assignment of the contract is not permissible

Transfer of the contract is not permissible on any grounds

The contractor shall sublet any portion of the contract only with the written consent of the Engineer-incharge. It should be clearly understood that any subletting shall in no way absolve the contractor of his responsibilities and obligations under this contract

# 12. Specifications and Checks

Stated dimensions in the drawings are to be taken for consideration and no measurements based on scaling of the drawings shall be considered. In case of discrepancy between the description of items in the schedule of quantities and the specifications, the later shall prevail. In case of the description, any work having not fully described or doubts prevail, the contractor shall forthwith write to the Engineer in charge and clarify himself before executing that portion of the work. However, this cannot be a cause for any delay in the progress and the contractor should take advance action in this regard ensuring timely completion of the works. Before commencement of the work, it will be obligatory on the part of the contractor to furnish a detailed plan of action along with layouts showing the position of the construction plants and other facilities required and proposed to be provided for this contract.

The contractor shall execute the works true to alignment, grade and levels as set out in the drawings and as directed by the Engineer-in-charge from time to time. The Engineer-in-charge or his representative is at liberty to check the correctness of the works, the suitability of the materials used, design mix etc., The contractor will raise no objections for such checks land shall provide necessary labour and instruments to carry out such check to the Engineer-in-charge as well as his representative and co-operate in the checks. However, such checks will not absolve the contractor of his responsibility of maintaining the accuracy of the work.

#### 13. Custody and Supply of Drawings and documents:

The drawings shall remain in the sole custody of the Engineer in charge, but two copies thereof shall be provided to the contractor free of charge. The contractor shall make at his own cost any further copies required by him. Unless it is strictly necessary for the purposes of the contract, the drawings specifications and other documents provided by the Employer or the Engineer in charge shall not, without the consent of the Engineer in charge, be used or communicated to a third party by the contractor. One copy of the Drawings, provided to or supplied to the Contractor as aforesaid, shall be kept by the Contractor at the site and the same shall be made available for inspection and use by the Engineer and by any other person authorized by the Engineer.

#### 14. Bill of Quantities:

The Bill of quantities shall contain items for the construction, installation, testing, commissioning and Trial run of the Works to be carried out by the Contractor. The Bill of Quantities will be used to calculate the Contract Price. The contractor shall be paid for the quantum of work done at the rate mentioned for each item in the Bill of quantities

#### 15. Change in the Quantities

If the final quantity of the work done differs from the quantity in the Bill of Quantities for the particular item/items, the rates as in the agreement for the relevant items shall be paid as per the actual quantity.

#### 16. Additional items

If additional items that are not contemplated in the contract are to be executed, the Engineer-in-charge will execute the works either through the main contractor / firm or through any other agency. Payment for such works shall be made based on the rates derived by the Engineer-in-charge as per rules in force.

#### 17. Order Book

An order book will be kept by the Officer in charge of the site (APE/DPE) of the particular component of the works. Orders entered in this book by the Engineer in charge or any higher authority shall be held to have been formally communicated to the contractor/firm. The Officer in charge of the site will sign each order as it is entered and will hand over the duplicate to the contractor/firm or his agent, who shall sign the original in acknowledgement of having received the order.

#### 18. Independent Inspection

The Engineer may delegate inspection and testing of materials or Plant to an independent inspector/Agency. Any such delegation shall be considered as prerogative of the Engineer. In addition to third party inspection, wherever felt necessary, the engineer shall be empowered to test the PVC Pipes for its quality such as specific gravity, diameter, thickness etc. in appropriate laboratory. The cost of the third party quality check pipes, valves and pump sets shall be borne by the employer.

# 19. Covering and Opening of Works.

No work shall be covered or put out of view without the approval of the engineer-in-charge. The contractor shall give due notice to the Engineer in charge whenever such works are ready for examination and the Engineer in charge within a reasonable period, arrange for the inspection and measuring of the work as may be necessary. No portions of the work shall be covered up without the consent of the Engineer in charge. The cost of opening any portion of the works that was covered without the consent of the Engineer-in-charge and the cost of covering thereafter shall be borne by the contractor. The contractor shall open the covered portion of the works for inspection by the Engineer-in-charge on a request and the inspection or examination shall be carried out promptly by the Engineer-in-charge. In the case of defects notified by the Engineer-in-charge, the contractor shall rectify the same as may be instructed by the Engineer-in-charge. All costs of opening, covering and rectification shall be on to the account of the contractor. Should the contractor refuse to open such portions of works the Engineer-in-charge shall open such portions with other persons and inspect the part of the works as he may feel necessary. On inspection, the works being not in accordance with the requirements of the contract documents, the Engineer-in-charge shall carry out necessary rectification and the entire cost of opening, rectification and closing shall be on to the contractor's account.

# 20. Temporary Diversion of Roads and Commencement of Work:

During execution of the works, the contractor/firm shall make at his cost all necessary provision for the temporary diversion of roads, car tracks, foot paths, drains, water courses, channels etc., Should the contractor / firm fail to do these arrangements, the same shall be done by the Engineer-in-charge and the cost thereof shall be recovered from the contractor / firm.

# 21 Notice to Telephone, Railway and Electric Supply Undertaking:

The Contractor/firm shall give all notices required by any law or custom or as directed by the Engineerin-charge and irrespective of whether notice be so required so directed or not, shall in all cases give due and sufficient notices to all persons and authorities having charge of the telegraph, water and other pipes, sewers, culverts drains, water courses, railway, telephone, highways, roads, streets, foot and carriage highways, payment and other works, prior to commencements and at the completion of any work under this contract in order to enable the proper bodies or persons in respect of the matters aforesaid to attend and see the works within their jurisdiction and all matters and things incidental and pertaining thereto are secured, re-laid or reinstated in a proper and satisfactory manner. The notices by the contractor / firm shall also serve the purpose of enabling such bodies and persons to attend and secure, shore up, alter the position or remove, relay and reinstate the works and things belonging to them notwithstanding the notices given as aforesaid the Contractor / firm shall be chargeable and responsible for the proper protection and restoration of all matters and things herein referred to.

#### 22 Watching and Lighting:

The Contractor / firm shall at his expense shall provide at the site of works sufficient fencing, barricading, watching and lighting during day and night. The contractor / firm shall in every respect conform to the police regulations in these matters and shall free and relieve the Board on all such matters. Should the contractor / firm fail / neglect to do these arrangements, the same shall be carried out by the Engineer in charge and the costs thereof shall be recovered from the contractor / firm.

#### 23 Measurement of Work:

The work will be measured by the site engineer (APE/DPE) and recorded in the measurement book. The contractor/firm will be at liberty to accompany the site engineer in order that they may agree on the measurements but should they neglect to do so, the measurements as recorded by the site engineer shall be taken as final and conclusive. The measurements of works will be recorded as prescribed in the PW specification and as amended from time to time.

#### 24 Tools and Plants:

All tools, plants and equipment required for this contract will be arranged by the Contractor at his own expense. The Contractor shall erect necessary construction plant as may be necessary and shall use such methods and appliances for the proper performance of all the operations connected with the work brought under the contract ensuring satisfactory quality of work and maintenance of the programme schedule. The non-availability of any tool, plant or equipment shall not be relied upon as a reason for non-functioning or slow progress.

# 25 Information and Data:

The information and data made available to the contractor in respect of the works and site conditions are only general and the contractor is advised to get himself fully acquainted with the nature of the location of the works and the surroundings, quarries, local conditions and such other aspects that are relevant to the works.

# 26 Coexistence with other Contractors:

Where two or more contractors are engaged on work in the same vicinity, they shall work together harmoniously with the spirit of cooperation and accommodation. The contractor shall not disrupt or disturb the works or labour arrangements of the neighboring contractors. In case of disputes and difficulties arising between the contractors in the execution of the respective works, the Engineer-in-charge shall interfere and give directions for the smooth functioning of the entire works and it shall be the bounden duty of the contractors to abide by these instructions.

# 27 General Responsibilities and Obligations of the Contractor:

The contractor shall, subject to the provisions of the contract, execute and maintain the works with proper care and diligence and provide all labour including the supervision thereof, materials, constructional plant and all other things, whether of a temporary or permanent nature required for such execution and maintenance.

The contractor shall take full responsibility for the adequacy, stability and safety of all site operation and methods of construction.

The contractor shall promptly inform the Employer and the Engineer-in-charge if any error omission, fault and other defects in the specification or design of the works which are identified at the time of reviewing the contract documents or during the execution for proper rectification thereof.

All notices, certificates connected with the work served by the employer relating to the contract shall be sent by post or by hand to the contractor' principal place of business as mentioned in the document or at other places as may nominated by the contractor in writing for this purpose. Any change in the address of the contractor should be promptly intimated to the Employer in writing then and there.

The contractor shall visit the spots of work and ascertain the site conditions. The contractor shall satisfy himself of the conditions prevailing in the spots where the work is actually to be executed and its environs and the precise offered by him shall be treated as those which were worked out taking fully into consideration the prevailing site conditions, hydrological conditions, extent and nature of work to be executed, the material availability, etc., Any claim on this ground at a later date shall be summarily rejected.

However, during the execution of the works, if the contractor has to encounter artificial obstructions, which in his opinion could not have been reasonably foreseen, then the contractor shall write forthwith to the Engineer in charge of such obstruction and remedial measures needed. The Engineer in charge, if opined that the conditions cannot be possibly foreseen by an experienced contractor, he shall extend possible assistance to the contractor to overcome such obstructions. The opinion of the Engineer in charge shall be final and binding and the contractor is not entitled to advance these as reasons for any delay that may be caused to the completion of the project.

The contractor shall execute and maintain all works in accordance with the specification and to the satisfaction of the Employer. The contractor shall strictly adhere to the instructions and directions of the engineer in charge, whether included in the contract agreement or not but concerning the safe and proper execution of the works.

#### 28 Labour

The contractor shall not employ any person who has not completed fifteen years of age in connection with the works under this contract.

The contractor shall furnish the information on various categories of labour employed by him to the Engineer-in-charge in the form prescribed for this purpose

The contractor shall in respect of labour employed by him comply with or cause to be complied with the provisions of various labour laws, rules and regulations as applicable to them in regard to all matters provided therein and shall indemnify the Employer in respect of all claims that may be made against the Employer for non-compliance thereof by the contractor.

Now withstanding anything contained herein, the Employer reserves the right to take such action as may be deemed fit and proper for the compliance of various labour laws and recover the costs thereof from the contractor.

#### 29 Restriction of Working Hours:

Subject to any provisions contained in the Contract, none of the works shall, save as hereinafter provided, be carried on during the night or on locally recognized days of rest without the consent of the Engineer, except when work is unavoidable or absolutely necessary for the saving of life or property or for the safety of the Works, in which case the Contractor shall immediately advise the Engineer, provided that the provisions of this clause shall not be applicable in the case of any work which is customary to carry out by multiple shifts.

#### 30. Right of Way and Facilities:

The Contractor shall bear all costs and charges for special or temporary rights of way required by him in connection with access to site. The Contractor shall also provide at his own cost any additional facilities outside the Site required by him for the purposes of the Works.

#### 31. Removal of Improper Work, Material and Plant:

The contractor shall make his own arrangements for the procurement, supply and use of the construction materials and shall ensure that the materials either procured within the country or abroad conform to the relevant specifications set out in the bid documents. In case of alternatives being used, they should be of equal or higher quality than those specified subject to the review and written approval of the Engineer-in-charge. Differences between the standards specified and the proposed alternatives must be described in writing to the Engineer-in-charge at least 30 days in advance from the date on which the approval of the Engineer-in-charge is needed. The disapproval of the proposal by the Engineer-in-charge shall result in the contractor confining to the standards set forth in the contract documents. The contractor shall arrange for the inspection of the material at the manufacturing place or other places by the department personnel.

All materials and workmanship shall be in accordance with the specifications set out in the contract document and as directed by the Engineer-in-charge and shall be subjected to tests by the Engineer-in-charge or his representative at the place of manufacture or at the site of work or places wherever felt necessary. The contractor shall provide all the assistance necessary including instruments, machines and materials that are normally required for carrying out the testing / measuring the quality / quantity of the materials and workmanship. Any material rejected after testing by the Engineer-in-charge or his representative will not be used on the works. The contractor shall without claiming any extra cost, shall arrange for the testing of materials and supervision of the works. The Engineer-in-

charge or his authorized representative will have access at all ties to the places of manufacture, storage to ascertain as to whether the manufacturing process wherever mentioned is in accordance with the drawings and specifications.

The Engineer in charge shall have the right to order the removal of such materials which in his opinion are substandard stipulating a time limit for the removal of the same and replacement with quality material.

Notwithstanding the previous tests of the materials by the Engineer-in-charge or his representative, if any portion of the work, in the opinion of the Engineer-in-charge is not in order, the contractor shall redo such work to the satisfaction of the Employer at no extra cost. In case of default on the part of the contractor in carrying out such orders, then the Employer shall have the right to carry out such works through some other persons and the expenses thereon or incidental thereto shall be recoverable from the contractor.

#### 32. Default of Contractor in Compliance:

In case of default on the part of the Contractor in carrying out such instruction within the time specified therein, if none, within a reasonable time, the Employer shall be entitled to employ and pay other persons to carry out the same and all costs consequent thereon or incidental thereto shall after due consultation with the Employer and the Contractor, be determined by the Engineer and shall be recoverable from the Contractor by the Employer, and shall be deducted by the Employer from any monies due or to become due to the Contractor and the Engineer shall notify the Contractor accordingly, with a copy to the Employer

#### 33. Default by Contractor:

If the contractor shall become bankrupt or have a receiving order made against him or shall present his petition in bankruptcy or shall make an arrangement with or assignment in favour of his creditors or shall agree to carry out the contract under a committee of inspection of his creditors, or being a corporation shall go into liquidation (other than a voluntary liquidation for the purpose of amalgamation or reconstruction), or if the contractor shall assign the contract, without the consent in writing of the employer first obtained, or shall have an execution levied on his goods, or if the engineer-in-charge shall certify in writing to the employer that in his opinion, the contractor.

- a) Has abandoned the contractor or
- b) Without reasonable excuse has failed to commence the works or has suspended the progress of work for twenty eight days after receiving a written notice from the Engineer-incharge to proceed or
- c) Has failed to remove materials from the site or to pull down and replace work for twenty eight days after receiving the written notice from the engineer in charge stating that the said materials or work stands condemned and rejected under these conditions, or
- d) Despite previous warnings in writing by the Engineer in charge, not executing the works and achieving the progress as stipulated in the programmed schedule drawn for the contractor is persistently or flagrantly neglecting to carry out the obligations under this contractor
- e) Has, to the detriment of good workmanship, or in defiance of the instructions of the Engineer-in-charge or in contract sublet any part of the contract, then the Employer, may at his option, after giving two weeks' notice in writing to the contractor, enter upon the site and the works and expel the contractor therefrom without thereby voiding.

- f) The contract, or releasing the contractor from any of his obligation or liabilities under this contract, and may himself complete the works or may employ any other contractor to complete the work. The employer or such other contractor may use the construction plant, temporary works and materials which have been deemed to be reserved exclusively for the execution of the works under the provisions of the contract as may be thought fit and proper for the completion of the work. The employer may, at any time, sell any of the said constructional plant, temporary works and materials which have been deemed to be reserved exclusively for the execution of the execution of the work. The employer may, at any time, sell any of the said constructional plant, temporary works under the provisions of the contract as may be thought fit and proper for the completion of the works under the provisions of the work. The employer may, at any time, sell any of the said constructional plant, temporary works and unused materials and apply the proceeds of sale in or towards the satisfaction of any sums due or which may become due to him from the contractor under this contract.
- g) has carried out the work in a defective manner.
- h) has not made payment of labour dues.
- i) has become eligible for maximum compensation under the "Liquidated damages clause" leading to Termination of the contract.

The Engineer-in-charge shall as soon as may be practicable after any such entry or expulsion by the employer, fix and determine expert or by after reference to the parties, or after such investigation or enquiries as maybe thought fit to make or institute, and shall clarify what amount, if any had at the time of such entry and expulsion been reasonably occurred to the contractor in respect of work then actually done by him under this contract and the value of any of the said unused or partially used materials, any constructional plant and any temporary woks.

If the employer shall enter and expel the contractor under this clause, the employer shall not be liable to pay to the contractor any money on account of the contract until the expiration of the period of maintenance and thereafter until the costs of execution and maintenance, damages for delay in completion, if any and all other expenses incurred by the Employer have been ascertained and the amount thereof certified by the engineer. The contractor shall then be entitled to receive only such sum or sums, if any as the engineer-in-charge may certify would have payable to him upon due completion by him after deducting the said amount. If such amount shall exceed the sum which would have been payable to the contractor on due completion by him, then the contractor shall, upon demand, pay to the employer the amount of such excess and it shall be deemed a debt due by the contractor to the Employer and shall be recoverable accordingly.

If, by reason of any accident, or failure, or other event occurring to or in connection with the work, or any part thereof, either during the execution of the works, or during the period of maintenance, any remedial or other work or repair shall in the opinion of the Engineer-in-charge or his authorized representative, be urgently necessary for the safety of the works and the contractor is unable or unwilling at once to do such work or repair as the Engineer-in-charge or his representative may consider necessary, such works shall be carried out by the Engineer-in-charge. If the work or repair so done, which in the opinion of the Engineer-in-charge, liable to have been done by the contractor at his expense under this contract, all expenses incurred by the Employer in carrying out such works shall be recoverable from the contractor or shall be deducted by the Employer from the money due to the contractor provided always that the Engineer-in-charge or his representative, as the case may be, shall as soon after the occurrence of any such emergency as may be reasonably practicable, notify the contractor thereof in writing.

#### 34. Power to vary work:

The description of the works required to be executed by the contractor / firm are set out in the specifications, schedules and drawings, but the Engineer-in-charge reserves the power to vary, extend or diminish the quantities of work, to alter the line, level or position of any work, to increase, change or decrease the size, quality, description, character or kind of any work, to order the contractor / firm to execute the works or any part thereof, by day or night work, or to add or take from the work included

in the contract as he may deem fit and proper without violating the contract and the contractor/firm shall not have any claim upon the Employer for any such variation, extension, diminution, alteration, increase, change or decrease other than for the work actually done, calculated according to the prices tendered and accepted in this contract.

# 35. Extra for Varied Works:

Any unforeseen additional work that may become necessary and is accordingly carried out under this contract based on proper written orders shall be measured and valued by the Engineer-in-charge at the rates contained in the contractor's/firm's original bill of quantities. If these rates do not apply to the additional works ordered to be carried out, then prior to execution of the additional work, a rate for such work shall ordinarily be agreed upon and entered in a supplemental schedule and signed by both the Engineer in charge and the contractor / firm.

# 36. Omissions:

In the event of anything reasonably necessary or proper to the due and complete performance of the work (Engineer-in-charge will be the sole judge on these things) being omitted to be shown or described in the drawings, specifications and schedules, the contractor / firm shall notwithstanding execute and provide at the rates noted in the bill of quantities all such omitted works and things as if they have been severally shown and described and the execution should be according to the directions of the Engineer-in-charge and to his satisfaction.

# 37. Notices Regarding Shoring etc.:

Wherever shoring or other works for the protection or security of the buildings/structures are necessary, the contractor/firm shall within a reasonable period before the execution of such works, shall serve notices upon the occupiers of the buildings / structures to be shored up or otherwise secured and upon all other parties entitled to notice, apprising them respectively that such works are necessary, that the contractor/ firm about to execute the same and will, at a time to be specified in such notice, enter upon the premises for the purpose of executing such works.

#### 38. Cost of Repairs:

Loss or damage to the Works or materials to be incorporated in the works between the Start Date and the end of the Defects correction periods shall be remedied by the Contractor at the Contractor's cost if the loss or damage arises from the Contractor's acts or omissions.

Contractor shall attend to the defect in the work noticed during defects correction period within 3 days from the date of issue of notice to attend to the defects, failing which the defect will be remedied by engaging other Contractors at any cost and that cost will be recovered from the Contractor's money available with the Employer and balance alone will be paid when it is due.

#### **39.** Suspension of Work:

The Contractor shall, on the instructions of the engineer, suspend the progress of the Works or any part thereof for such time and in such manner as the Engineer may consider necessary and shall, during such suspension, properly protect and secure the Works or such part thereof so far as is necessary in the opinion of the Engineer-in-charge.

#### 40. Suspension of Progress:

The contractor / firm shall, without recompense, claim or demand, delay or suspend the progress of works as a whole or any part thereof, if and when or so often as directed by the Engineer-in-charge and for such time or times, as may be in the judgement of the Engineer-in-charge be necessary for the purposes or advantages of the undertaking. Upon all such occasions, whether directed or not, the contractor / firm at his / their expense, properly cover down and secure so much of the work as may

be liable to sustain damage from whether or any other cause and shall at all times and forthwith when required properly make good all the damage or injury which such works or any part thereof may give sustained and these should be done to the entire satisfaction of the Engineer-in-charge.

#### 41. Termination:

The Employer may terminate the Contract for any reason that is regarded as breach of the Contract. If the contract is terminated, the contractor shall stop work immediately, make the site safe and secure and leave the site as soon as reasonably possible on termination of the contract, the Engineer shall issue a certificate for the value of work done less payments received up to the date of the issue of certificates, less other recoveries due in terms of the contract, less taxes due to be deducted at source as per applicable law and less the percentage to apply to the work not completed. If the total amount due to the Employer exceeds any payment due to the Contractor the difference shall be treated as debt payable to the Employer and can be recovered from any amount due or may become due to the contractor.

In the case of termination, works that are pending for the proper completion of the project, shall be carried out by the Employer either by themselves or through any other agency. Any additional expenditure over the value finalized in the contract for any component or for the whole project, incurred by the Employer by the Employer due to such termination, shall become recoverable from the contractor / firm whose contract stands terminated, from the money due or may become due to him/them. All materials on the Site, Plant, Equipment, Temporary Works and Works are deemed to be the property of the Employer, if the Contract is terminated because of Contractor's default

#### 42. Plant etc. not to be removed:

The plant, tools and materials provided by the contractor / firm shall, from the time they are brought to the site of the works, during the construction and until the satisfactory completion of the contract, shall become and continue to be the property intended for the proper fulfillment of the contract and the contractor / firm shall not remove the same or part thereof without the consent of the Engineer-in-charge in writing.

#### 43. Contractor not to occupy Land etc.:

In no case shall the contractor / firm continue to use or occupy or allow to be used or occupied any land or property either for the deposit of materials or plant or for any purpose whatever, after written notice from the Engineer-in-charge served on the contractor / firm to the effect requiring the contractor / firm to remove or cause to be removed all such materials from any such land or property as aforesaid and to give vacant possession of such land or property to the Engineer-in-charge. All such notices shall be served through post office or other modes of delivery to the contractor / firm at his / their usual or last known place of business. It is enough for the Engineer-in-charge to send the notice through any mode of delivery as he may prefer and implement this clause irrespective of the receipt of the notice by the contractor / firm. Should any materials or plant remain upon any such property or land or should any such land or property continue to be occupied or be used after such notice for any purpose whatsoever as aforesaid, then and in every such case and as often as the same shall happen, the contractor / firm shall forfeit and on demand pay to the Employer the charges fixed by the Engineer-in-charge as and for liquidated and ascertained damages for each and every day during which the said lands or property are so used and occupied as aforesaid from the time of such notice shall have been served.

#### 44. Power Supply:

The power supply connection from the CESU has to be obtained by the contractor himself and the charges thereon shall be borne by the contractor. However, necessary vouchers in original for the payment made to the CESU shall be produced to the Employer by the contractor which will be reimbursed by the Employer.

# 45. Completion and Delivery of the Works:

The completion and delivery of the works shall be deemed to be full, complete and sufficient only when the Engineer-in-charge accepts the same and issues a certificate in writing *viz.* "Certificate of Completion" under the hand of the Engineer-in-charge to the effect that all the works contracted for and directed to be executed have been completed and are in a sound, water tight, workmanlike and complete and usable condition and the contractor has in the opinion of the Engineer-in-charge reasonably fulfilled and completed his contract and undertaking except so far as it relates to the maintenance of the works as hereinafter provided. Provided always and notwithstanding anything contained in the contract, it shall be lawful for the Employer to undertaker and execute either departmentally or through other parties at any period during the continuance of this contract, any kind of work, matter or thing whatsoever, which they may consider necessary or proper to be performed and executed for the purpose of any in connection with any or all of the works under this contract and that without in any way relieving the contractor / firm from any of his/their liabilities and responsibilities under this contract or in any way violating or voiding this contract.

# 46. Final Certificate:

When the works covered under this contract are completed in all respects, the contractor / firm shall submit a request to the Engineer-in-charge to make a final measurement of the works and take over the whole of the works on behalf of the Employer and issue a final certificate to enable him / them to submit a final bill for payment. The Engineer-in-charge shall thereupon, unless he records reasons in writing to the contrary, make a final measurement of the works and take them over on behalf of the Employer and sign a certificate purporting to be a last certificate. Nothing in this clause or in the agreement shall prohibit the Employer taking over and using any portion of the works which may be completed prior to the completion of the whole works of this contract.

# 47. Completion Certificate:

The Contractor shall request the Engineer to issue a certificate of Completion of the Works and the Engineer shall issue certificate of completion after satisfactory completion of the works in all respects

# 48. Taking Over:

The Employer shall take over the Site with the works within thirty days after satisfactory completion of the trial run of the entire project for the stipulated period as contemplated in this contract.

#### 49. **Performance Guarantee:**

The period of guarantee for the entire works shall be 12 months from the date of completion and commissioning of the project and trial run period to the satisfaction of the Engineer-in-charge of the work. If defects are noticed during the guarantee period, the firm / contractor shall rectify / replace wherever necessary at its / his own cost within 30 days of such intimation. If the contractor / firm fails to carry out rectification within the stipulated time, the rectification works shall be carried out by the Employer at the risk and cost of the contractor / firm and contractor / firm will become ineligible for the payment of the retention amount for the said purpose.

#### 50. Trial run of the project:

The contractor / firm shall successfully maintain the project for the stipulated Trial run period from the successful commissioning of the works in this project.

#### 51. Operating and Maintenance Manual:

"As-built" drawings and operating and maintenance manuals shall be supplied by the contractor / firm at the time of handing over the completed works at his/their cost as instructed by the Engineer in charge.

#### 52. Work on Private Property:

The contractor / firm shall not commence any work in or upon, under, across of through any land, house building, shed, yard, area, roadway, ground, garden or any other place being private property until authorized in writing by the Engineer-in-charge to do so.

#### 53. Protection:

It will be the responsibility of the contractor to take adequate precautions and protect the adjoining sites against structural, decorative and other damages. The contractor shall be responsible for the safety of the public properties wherever the works are executed. Whenever damages are caused to the adjoining structures, roads, bridges etc. due to the execution of this contract, it will be the responsibility of the contractor to restore them to their original level at his cost.

#### 54. Accident or Injury to Workmen:

The Employer shall not be liable for or in respect of any damages or compensation payable to any workman or other person in the employment of the Contractor or any Subcontractor. The Contractor shall indemnify and keep indemnified the Employer against all such damages and compensation and against all claims, proceedings, damages, costs, charges and expenses whatsoever in respect thereof or in relation thereto.

#### 55. Risk Insurance:

The firm / Contractor shall provide risk insurance at their / his cost against loss or damages to the construction to cover from the start date to the end of the Defects Liability Period, for the following events;

- Loss of or damage to the Works, Plant and Materials
- Loss of or damage to Equipment
- Loss of or damage of property (except the Works, Plant, Materials and Equipment) in connection with the Contract and
- Personal injury or death

Policies and certificates for insurance shall be delivered by the Contractor to the Engineer for the Engineer's approval before the Start Date. All such insurance shall provide for compensation to be payable in the types and proportions of currencies required to rectify the loss or damage incurred. The contractor will not be eligible for any payment on this account.

If the Contractor does not provide any of the policies and certificates required, the Employer shall effect the insurance which the Contractor should have provided and recover the premiums the Employer has paid from payments otherwise due to the Contractor or, if no payment is due, the payment of the premiums shall be a debt due

Alterations to the terms of insurance shall not be made without the approval of the Engineer.

#### 56. Care and Risk:

From the date of commencement to the date of completion of the work and during the period of maintenance, the contractor shall take full responsibility and care thereof for the safety of the installation connected with the works. Any damage or loss are to be made good at the risk and cost of the contractor and shall ensure conformity in every respect with the requirements of the contract. The contractor shall be liable for any damage to the works occasioned by him in the course of any operation carried out by him for the purpose of completing any outstanding work and the damage so occurred shall be rectified at the cost of the contractor.

#### 57. Safety Provisions:

The Contractor shall be responsible for the safety of all activities on the Site.

1)Suitable scaffolds shall be provided for workers for all that cannot safely be done from the ground or from solid construction, except such short period work, as can be done safely from ladders. When a ladder is used, an extra mazdoor shall be engaged for holding the ladder and if the ladder is used for carrying materials as well, suitable footholds and handholds shall be provided on the ladder and the ladder shall be given an inclination no steeper than 1/4 to 1 (1/4 horizontal to 1 vertical). IS code for scaffolding and ladders I.S 3696 Part -I and Part II and its latest revisions is to be followed.

2)Scaffolding or staging more than 3.25 meters above the ground or floor swung or suspended from an overhead support or erection with stationary support, shall have guard rail properly attached bolted, braced and otherwise secured at least 1 meter above the floor or platform of such scaffolding of staging and extending along the entire length of the outside and ends thereof with only such openings as may be necessary for the delivery of materials. Such scaffolding or staging shall be so fastened as to prevent it from swaying from the building or the structure.

3) Working platform, gangways and stairways shall be so constructed that they do not sag unduly or unequally, and if height of a platform or gangways or stairway is more than 3.25 metres above ground level, it shall be closely boarded, having adequate width and be suitably fenced, as described in 2 above. Every opening in floor of a building or in a working platform shall be provided with suitable means to prevent fall of persons or materials by providing suitable fencing or railing with a minimum height of 1 meter. Safe means of access shall be provided to all working platforms and other working places. Every ladder shall be securely fixed. No portable single ladder shall be over 7 metres in length. Width between side rails in a rung ladder shall in no case be less than 30 cm, for ladders, this width shall be increased by at least 6mm for each additional 30cm length. Uniform steps spacing shall not exceed 30cm.

4)Adequate precautions shall be taken to prevent danger from electrical equipment. No material on any of the sites shall be so stocked or placed as to cause danger or inconvenience to any person or to the public. The Contractor shall provide all necessary fencing and lights to protect public from accidents and shall be bound to bear expenses of defence of every suit, action or proceedings at law that may be brought by any person for injury sustaining, owing to neglect of the above precautions and to any such suit, action or proceedings to any such person or which may with the consent of the Contractor be paid to compromise any claim by any such person.

5)All necessary personal safety equipment as considered adequate by the Engineer shall be available for use of persons employed on the site and maintained in a condition suitable for immediate use and the Contractor shall take adequate steps to ensure proper use of equipment by those concerned.

a) Workers employed on mixing asphalt materials, cement and lime mortars /concrete shall be provided with protective footwear, hand gloves and goggles.

b) Those engaged in handling any materials, which is injurious to eyes, shall be provided with protective googles.

c) Stone breakers shall be provided with protective goggles and protective clothing.

d) When workers are employed in sewers and manholes, which are in use, the Contractor shall ensure that manhole covers are opened and manholes are ventilated at least for an hour before workers are allowed to get into them. Manholes so opened shall be cordoned-off with suitable railing and warning signals or boards provided to prevent accident to public.

e) The Contractor shall not employ men below the age of 15 and women on the work of painting with products containing lead in any form. Whenever men above the age of 18 are employed on the work of lead painting the following precautions shall be taken:

- i) No paint containing lead or lead products shall be used except in the form of paste of ready-made paint.
- ii) Suitable face masks shall be supplied for use by workers when paint is applied in the form of spray or a surface having lead paint dry rubbed and scraped.
- iii) Overalls shall be supplied by the Contractor to workmen and adequate facilities shall be provided to enable working painters to wash during and on cessation of works.

6)When the work is done near any place where there is risk of drowning, all necessary equipment shall be provided and kept ready for use and all necessary steps shall be taken for prompt rescue of any person in danger and adequate provisions shall be made for prompt first aid treatment of all injuries likely to be sustained during the course of the work.

7)Use of hoisting machines and tacks including their attachments, anchorage and supports shall conform to the following:

a) i) These shall be of good mechanical construction, sound material and adequate strength and free from patent defects and shall be kept in good working order.

ii) Every rope used in hoisting or lowering materials or as a means of suspension shall be of durable quality and adequate strength, and free from patent defects

b) Every crane driver or hoisting appliance operator shall be properly qualified and no person under the age of 21 years shall be in-charge of a hoisting machine, including any scaffold winch or giving signals to operator.

c) In case of every hoisting machine and of every chain ring hook, shackle, swivel and pulley block used in hoisting machine or lowering or as means of suspension, safe working load shall be ascertained by adequate means. Every hoisting machine and all gear referred to above shall be plainly marked with safe working load. In case of hoisting machine having a variable safe working load and the conditions under which it is applicable shall be clearly indicated. No part of any machine or of any gear referred to above in this paragraph shall be loaded beyond safe working load except for the purpose of testing.

d) In case of departmental machine, safe working load shall be notified by the Engineer. As regards Contractor's machine, the Contractor shall notify safe working load of each machine to the Engineer whenever he brings to the site of work and he shall get it verified by the Engineer.

8)Motors, gearing, transmission, electrical wiring and other dangerous parts or hoisting appliance shall be provided with such means so as to reduce to minimum risk and accidental descending of load; adequate precautions shall be taken to reduce to the minimum risk of any part of a suspended load becoming accidentally displaced. When workers are employed on electrical installations, which are already energized, insulating mats, wearing apparel such as gloves, sleeves and boots, as may be necessary shall be provided. Workers shall not wear any rings, watches and carry keys or other materials, which are good conductors of electricity.

9)All scaffolds, ladders and other safety devices mentioned or described herein shall be maintained in a safe condition and no scaffold ladder or equipment shall be altered or removed, while it is in use. Adequate washing facilities shall be provided at or near place of work.

10)The safety provision shall be brought to the notice of all concerned by displaying on a notice board at a prominent place at the work spot, persons responsible for ensuring compliance with the safety provision shall be named therein by the Contractor.

11)To ensure effective enforcement of the rules and regulations relating to safety precautions, arrangements made by the Contractor shall be open to inspection by the Engineer or his representative and the inspecting Officer.

12)The Contractor shall obtain prior permission of the competent authority such as Chief of Fire services for the site, manner and method of storing explosives near the site of work. All handling of explosives including storage, transport shall be carried out under the rules approved by the "Explosive Department of the Government".

13)The Contractor shall at his own cost provide and maintain at the sites of works, standard first aid box as directed and approved by the Engineer, for the use of his own as well as the Employer's staff on site.

14)Notwithstanding the above provision 1 to 15, the Contractor is not exempted from the operation of any other Act or rules in force relating to safety provisions.

#### 58. **Provision of Health and Sanitary Arrangements:**

The contractor / firm, shall provide at his / their own expenses, first aid appliances and medicines including an adequate supply of sterilized dressing and sterilized cotton wool kept in good order under the charge of a responsible person who shall be readily available during working hours.

Water of good quality fit for drinking purposes shall be provided for the work people on a scale of not less than 15 litres per head per day. Each water supply storage shall be at a distance of not less than 15 metres from any latrine, drain or other source of pollution. Where water has to be drawn from an existing well which is within such proximity of latrine, drain or other sources of pollution, the well shall be properly chlorinated before water is drawn from it for drinking.

Adequate washing and bathing places shall be provided separately for men and women and such places shall be kept in clean and drained condition. Latrines and urinals shall be provided within the precincts of work place and the accommodation separately for each of them shall be at the rate of 2 seats up to 50 persons, 3 seats above 50 persons but not exceeding 100 persons, and 3 seats for every additional 100 persons. The contractor / firm shall employ adequate number of scavengers and conservancy staff to maintain the latrines and urinals in a clean condition.

Two sheds one for meals and the other for rest shall be provided separately for the use of men and women workers and properly maintained.

All the above amenities shall be provided at the contractor's/firm's own expenses besides providing sheds for his/their workmen.

#### 59. Patent Rights:

The Contractor shall save harmless and indemnify the Employer from and against all claims and proceedings for or on account of infringement of any patent rights, design trademark or name or other protected rights in respect of any Contractor's Equipment, material or Plant used for or in connection with or for incorporation in the Works and from and against all damages, costs, charges and expenses whatsoever in respect thereof or in relation thereto.

#### 60. Royalties:

Except where otherwise stated, the Contractor shall pay all seignorage and other royalties, rent and other payments or compensation, if any, for getting stone, sand, gravel, clay or other materials required for the Works.

# 61. Old Curiosities:

All old curiosities, relics, coins, minerals and any other item of archeological importance found at the site shall be the property of the Government and shall be handed over to the Engineer in charge for depositing to the Government exchequer. Should any structure be uncovered, the instruction of the Engineer in charge shall be provided before demolition or removal of the structure.

# 62. Contractor Dying, becoming Insolvent or Insane:

In the event of death or insanity of the contractor, the contract may be terminated by notice in writing, pasted at the site and advertised in the issue of the local newspaper. All acceptable works shall thereafter, be paid at appropriate rates after recovering all the contractor's dues to Employer, to the persons entitled to receive and give a discharge for such payments.

In the contractor is imprisoned because insolvent compound with his creditors has a receiving order made against him or carriers on business under receiver for the benefit of the creditors of any of them or being a corporation goes into liquidation or commences to be wound up not being a voluntary winding up for the purpose only of amalgamation or reconstruction, the employer shall be at liberty.

- a) To give such liquidator, receiver or other persons in whom the contract may become vested the option of carrying out the contract or a portion there of to be determined by the employer, subject to his providing an appropriate guarantee for the performance of such contractor.
- b) To terminate the contract forthwith by notice in writing to the contractor the liquidator, the receiver or person in whom the contract may become vested and take further actions as provided in the clause pertaining to default by contractor, treating as if this termination is ordered under the respective clause.

#### 63. Force Majeure:

The works taken by the contractors under the contract shall be at the contractor's risk until the work is taken over by the Project Engineer. The contractor shall arrange his own insurance against fire, flood, volcanic eruption, earth quake and other convulsions of nature and all other natural calamities, risks arising out of acts of god, Acts of Terrorism, Civil disturbances, Riots during such period and that the OWSSB / Government shall not be liable for any loss or damages occasioned by or arising out of any such acts of God.

Provided however that the contractor shall not be liable for all or any loss or damages occasioned by or arising out of acts of foreign enemies, invasion, hostilities or war like operations (before or after declaration of war) rebellion military or usurped power.

# 64. Payment out of Public Funds:

The payments to the contractor/firm shall be made out of the funds under the control of the Employer in their public capacity and no member or officer of the Employer shall be personally responsible to the contractor/firm.

#### 65. Bribery and Collusion:

In the event of the contractor offering or giving any official of the employer, any gift or consideration of any kind as an inducement or regard for doing, or for bearing to do, any action in relation to obtaining or in the execution of the contract or any other contract with the employer, or for showing favour to any person in relation to the contract or any other contract with the employer, or if any of the such acts shall have been done by any person employed by the contractor or acting on his behalf, either with the knowledge of the contractor or not which are all grounds for the employer to terminate the contract awarded to the contractor. Similarly, if the contractor colludes with another contractor or number of contractors whereby an agreed quotation or estimate shall be offered as a bid, that will also form the basis for the employer to terminate the contract.

#### 66.Technical audit

It is a term of this contract that department shall have the right to carry out post payment audit and technical Audit by the Engineers of Technical audit cell (or by an approved consultant of repute). The Technical audit officer shall have the powers to inspect the work or supply running account bill, final bill and other vouchers, measurement books, test reports and other documents either during progress of work or after completion of the same and order recoveries from the contractor for recorded reasons even though the contractor might have been paid earlier. These recoveries are enforceable against the contractor from any amount due to him, from performance security or withheld amounts or any amounts due to the contractor or may become due to him from the department in any work or supply.

#### 67. Settlement of dispute

#### a. Dispute Redressal Committee

In order to ensure a dispute Redressal mechanism, a committee comprising of 1. Project Director, T.C, 2. Project Director, PMC, Bhubaneswar and 3. Project Director, PMC, Cuttack shall the case and recommend its view to the Member Secretary, OWSSB, whose decision shall be final and binding to both the parties.

#### b. Jurisdiction of Court

In the event of non-settlement of any dispute by the Dispute Redressal Committee arising between the parties hereto in respect of any matter comprised in the contract, the same shall be settled by a competent court having jurisdiction over the place where the contract is awarded and agreement is concluded and by no other court.

#### 68. Reservation of Right

The Employer reserves the right to accept or reject any or all the bids and to annul the entire process of bidding at any time. Under such circumstances, the Employer will neither be under any obligation to inform the bidders of the grounds for the action of the Employer nor the Employer will be responsible for any liability incurred by the bidder on this account.

#### SPECIAL CONDITIONS OF CONTRACT

#### **Construction period of the contract – 9 Months**

#### Trial run of the scheme – One Month

1. The Contractor shall, except as stated below, be responsible for the provision of all electricity power, water, gas, consumables, chemicals and other services he may require. During Trial run of the Works, the Contractors shall be responsible for the provision of all water, gas, consumables, chemicals, other services and all spares and tools not listed in Schedule of Technical Particulars T11 but actually be required for the Works. The electricity power cost as related to the normal operation and maintenance and trial run of the Works shall be borne by the Contractor.

Unless otherwise stated in the Conditions of Particular Applications of the Works, monthly progress reports shall be prepared by the Contractor and submitted to the Engineer in six copies. The first report shall cover the period up to the end of the first calendar month following the commencement date of that Section. Reports shall be submitted monthly thereafter, each within 7 days after the last day of the period to which it relates.

Reporting shall continue until the Contractor has completed all works which are known to be minor outstanding at the completion dates stated in each of the Taking-Over Certificate of the Works.

#### Each report in trial run of the Works shall include:

- (a) Photographs showing status of each equipment, plant, civil structures at all sites of the Works;
- (b) Logs to show the maintenance record to all equipment;

(c) Logs to show the replacements of damage and defective components of each equipment or the whole equipment of a Plant;

(d) Logs to show the attendance records of all the operation and Maintenance staff; and

(e)Comparisons between the recommendations from the Operation and Maintenance Manual with the actual maintenance, defective parts replacement records as described in (c) and (d) above.

#### 2. Contractor's Operations on Site:

Upon the issue of the Taking-Over Certificate of the Works, the Contractor will be handed over the whole Works by the Employer such that the whole Work will be under possession by the Contractor. The Contractor shall be responsible for all works that are required for possession of the whole Works.

#### 3. General Design & Obligations:

The requirements to As-Built Documents of the Works are described in Part A – General Specification of the Contract. The requirements to Operation and Maintenance Manuals of the Works are described in Part A – General Specification of the Contract.

The Contractor shall allocate his operation and maintenance staff at the Works every day to conduct operation and maintenance work to the Works, in multiple shifts, with details as specified in the Employer's Requirement Facilities for Staff and Labour Save insofar as the Contractor may otherwise provide, the Contractor shall provide and maintain such accommodation and amenities as he may consider necessary for all his staff and labour, employed for the purposes of or in connection with the Contract, including all fencing, water supply (both for drinking and other purposes), electricity supply, sanitation, cookhouses, fire prevention and firefighting equipment, cookers, refrigerators, furniture and other equipment in connection with such accommodation or amenities. On completion of the Contract, unless otherwise agreed with the Employer, the temporary camps/housing provided by the Contractor shall be removed and the site reinstated to its original condition, all to the approval of the Engineer.

#### 4. Reservation of Right

The Employer reserves the right to accept or reject any or all the bids and to annul the entire process of bidding at any time. Under such circumstances, the Employer will neither be under any obligation to inform the bidders of the grounds for the action of the Employer nor the Employer will be responsible for any liability incurred by the bidder on this account.

# **LETTER OF NEGOTIATION**

In pursuance of negotiation with the Project Engineer / Project Director / Member Secretary of PMU / PMC / OWSSB on

I / We agree to reduce the rates for the items in the BoQ as follows.

Signature of Contractor

# -142-

# ORISSA WATER SUPPLY AND SEWERAGE BOARD Forwarding Slip to The Lump sum Agreement No.

1. Name of Work	:
Estimate Amount	:
Sanctioned in Original Estimate No.	:
Revised Estimate No.	÷
2. Name of Contractor and Address	:
3. Original or Supplemental	:
4. If Supplemental, Original Agreement No	o. :
<ol> <li>Approximate value of work to be done under this Agreement</li> </ol>	:
<ol> <li>If this is Supplemental, approximate done under Original Agreement</li> </ol>	value of works to be :
<ul><li>7. If bids have been called for, is the low tender accepted?</li><li>If not reasons to be recorded</li></ul>	west :
<ol> <li>Has the contractor; signed the division copy of PW SPECIFICATION and It addenda volume brought up to date.</li> </ol>	
9. Is data furnished for all items of work noted in the Schedule	ks :
10. Are the rates in Agreement within th estimate rates or schedule of rates wis less and the Lump sum provision exceeded.	whichever

#### **II. Additional Information**

#### A. Original Agreement

- 1. Original Agreement amount of tender excess: and percentage over the estimate rate.
- 2. If concessional rate of EMD & SD have been allowed ref. to sanction thereof

#### **B.** Supplemental Agreement

- 1. Whether the approval of the competent authority has been obtained for the rates as required.
- 2. If entrusted without tenders whether sanction: is necessary with reference to total value of work covered by the supplemental agreement so far accepted.

:

:

# ORISSA WATER SUPPLY AND SEWERAGE BOARD

Form of Agreement (Lump sum)

Articles of Agreement made this-----

Day of ------between M/s------

hereinafter referred to as the contractor which expression shall where the context so admits include his heirs, executors, administrators and legal representatives of the one part and the Orissa Water Supply and Sewerage Board (hereinafter called the Employer) which expression shall where the context so admits include its successors in office and assigns) of the other part. Whereas the contractor delivered to the Employer the bid which was opened on ------

------whereby the contractor offered and undertook to carry out the works specified under this contract and allied work, i.e. (name of work) -------

\_\_\_\_\_

In the State of Odisha in India, and provide the works, materials matters and things described or mentioned in these presents at the prices set forth in the schedule annexed to such bid and the contractor also undertook to do all extra and varied works which might be ordered as part of the contract on the terms provided for in the conditions and specifications hereto annexed and the Employer accepted such tender in pursuance where of the parties hereto have entered into this contract.

And whereas the contractor fully understands that on receipt of communication of acceptance of bid from the accepting authority, there emerges a valid contract between the contractor and the Employer represented by the Officer accepting the agreement and the bid documents, i.e. invitation for bids, letter of application, bill of quantities and other schedules, general conditions of the contract, technical specifications of the bid, negotiation letter, communications of acceptance of bid, shall constitute the contract for this purpose and be the foundation off rights of both the parties, as defined in clause 8.1 of ""Bid Documents "Now hereby agreed that in consideration of payment of the said sum of Rs. (Rupees) or such other sum as may be arrived at under the clause of the General conditions of the time specified in his bid thoroughly and efficiently and in a good workman like manner perform, provide, execute and do all the works, materials matters of things incidental to or necessary for the entire completion of the works specified under this contract and necessary works

including all works shown in the drawings hereinafter referred to or described or set forth the said specifications and schedule hereto annexed and in accordance with such further drawings and instructions as the Engineer of the Board or other Engineer duly authorized in that behalf (therein after) and in the annexed documents referred to as the Engineer) shall at any time in accordance with the said schedule (Bill of Quantities) and specifications provide and give together, with any alterations in the works or additions thereto, in the time and manner in such schedule (Bill of Quantities) and specification of the Engineer, the Employer for themselves and their successors convenient and agree with the Contractor that during the progress of the works and on the completion of contract to the satisfaction of the Engineer pay to the contractor according to such certificates and the terms of this contract the price or sum mentioned in such certificates as due to the contractor under the terms of this contract subject nevertheless to deductions or additions thereto or there from which may be lawfully made under terms of his contract. It is hereby mutually agreed and declared as follows.

- a) All certificates or notice or orders for items or for extra varied or altered works which are to be the subject of an extra or varied or altered works charge shall be in writing whether so described in the contract or not and unless in writing shall not be valid or binding or be of any effect whatsoever.
- b) The term contract includes these presents and the invitation for bid, bid documents, bill of quantities and other schedules, general conditions and specifications hereto annexed and the plans drawings herein and hereafter referred to.
- c) If the contractor claims that the decisions or the instructions of the Employer are unjustified and that accordingly, he is entitled to extra payments on account thereof he shall forthwith notify this to the Employer to record his decisions and reasons there for in writing and shall within two weeks state his claims in writing to the Employer thereafter. The Employer shall thereafter within four weeks of the receipt of the claim, reply to the points raised in the claim. Unless resolved by negotiation or discussions immediate thereafter, within further four weeks the question of liability for such payment will be treated as a dispute.
- d) In the contract whenever, there is as discretion or exercise of will, by the Employer during the progress of the work, the mode or manner of the exercise of discretion shall not be a matter for dispute.
- e) The decision of the Employer shall be final conclusive and binding on all, Parties to the Contract upon all questions relating to the meaning of specifications, designs, drawings and instructions, and as to the quality of workmanship or material used on the work or any matter arising out of or relating to the specifications, designs and drawings and instructions concerning the works or the erection of or failure to execute the same arising during the course of works. The above shall not be the subject matter of dispute and in no case shall the work be stopped consequent on such a dispute arising and the work shall also be carried out by the contractor strictly in accordance with the instructions of the Employer.
- f) In case any question, difference or dispute shall arise on, matters other than clauses (d) and (e) above and except any of the "excluded matters" mentioned in bid documents touching the construction of any clause herein contained on the rights, duties and liabilities of the parties hereto or any other way touching or arising out of these presents, the same shall.
- i) In the event of any dispute arising between parties here to in respect of any of the matter comprised in this contract, the same shall be settled by a competent court having jurisdiction over the place where contract is awarded and agreement is concluded and by no other court.
- ii) Provided always the contractor shall not except with the consent in writing of the Engineer in any way, delay carrying out works in any such matter, question or dispute being referred to court but shall proceed with the works with all the diligence and shall until the decision of the Employer and no award of Competent Civil Court shall relieve the contractor of his obligations to adhere strictly to the instructions of the Engineer with regard to the actual carrying out of the works.

g) Time shall be considered as essence of the contract and the contractor hereby agree to commence the work immediately after taking over of site or signing the agreement whichever happens earlier, complete the work within ------months and to show progress at the stipulated milestone.

In witness where of the contractor and the Employer on behalf of the Board have caused their common seal to be affixed the day and year first above written Signed, sealed and delivered by the said.

Signature of Contractor Name and Seal.

Signed by on behalf of OWSSB.

Signature, Name and Designation of Witness

Signed, Name and Designation of Witness.

#### INDEMNITY BOND

This deed of indemnity bond executed at (place) on this Day of (month)year by and between M/s / Sri. (Name) widow/Wife/Son/Daughter of Sri / Smt residing at (Full Address) (hereinafter called "Contractor" which expression unless excluded by or repugnant to the context include his/her heirs, executers administrators and legal representatives) to and in favour of OWSSB (hereinafter called" the Engineer, which expression shall unless excluded by or repugnant to the context include its successor and assigns) represented by the Project Director of Circle / Project Engineer of PMU shown as follows;

2. Whereas the contractor has submitted the bid for Septage treatment Plant in Puri Town in Puri District - Septage Treatment Plant in Puri Town in Puri District, Odisha - Construction of Septage Treatment Plant in Puri Town in Puri District, Odisha - Construction of screen channel, Settling-thickening tanks, CC pavement, Sludge storage yard of 200 m<sup>2</sup> area, shedding of SDB 1000 m<sup>2</sup>, compound wall, yard lighting, piping work etc. complete including Trial run for 3 Months (period of completion - 9 months) and such bid has been accepted subject to the relevant conditions to contract appended to Odisha Building Practice and other conditions issued along with bid documents.

3. And where as in pursuance of the terms of contract, that a sum equal to **two and half** % of the total value of work done have been retained with the Employer for a period of two years reckoned from the date of completion of the work in order to enable the departmental officers to watch the effect of all seasons on the work and the structural stability of the work executed by the contractor.

4. And whereas it was decided to refund the said sum equal to **two and half** % of the total value of the work done retained with the Employer on the expiry of two years period reckoned from the date of completion of work provided that the contractor execute an indemnity bond for a period of three years indemnifying the Board against any loss or expenditure incurred to rectify any defect noticed due to the faulty workmanship by the contractor or substandard material used by the contractor during the period of three years.

5. Now this deed of indemnity witness that in consideration of the contract entrusted to the contract or by the Employer, the contractor has agreed to the following terms and conditions and executed this indemnity bond in conformation of all and undertakes to comply with the terms referred to infra.

6. The contractor both hereby indemnify the Employer against any loss or damage that may be caused to the Employer in respect of rectification of any defect noticed due to the faulty workmanship by the contractor, or substandard material so used by other contractor in the execution of work entrusted to the contractor during the period of three years i.e. from up to (dates to be specified)

7. It is hereby confirmed that in all other respects, the agreement conditions will be binding between the parties.

In witness whereof Sri / Smt / Ms

Contractor has signed this deed on this day of month

Witness:

year.

#### -147-

### PERFORMANCE BANK GUARANTEE (UNCONDITIONAL)

То

The Project Engineer, PM Unit, Puri

-----(Address of Employer)

------ (Name of Employer) ------

AND WHEREAS it has been stipulated by you in the said contract that the contractor shall furnish you with a Bank Guarantee by a recognized bank for the sum specified therein, as security for compliance with his obligations in accordance with the contract.

AND WHEREAS the contractor has requested us to give the Bank Guarantee

AND WHEREAS we have agreed to give the contractor such a Bank Guarantee unconditionally and irrevocably to guarantee as primary obligator and not as mere surety, all the payments to the ------

NOW THEREFORE we hereby affirm that we are the Guarantor and responsible to you, on behalf of the contractor, up to a total of \_\_\_\_\_\_ (amount of Guarantee) \_\_\_\_\_\_

------- (amount in words such sum being payable in the types and proportion of currencies in Which the contract price is payable, and we undertake to pay you unconditionally and Irrevocably upon your first written demand and without cavil or argument, any sum or Sums within the limit of ------

———— (amount of Guarantee) as aforesaid Without you needing to prove or to show grounds or reasons for your demand for the Sum specified therein.

We hereby waive the necessity of your demanding the said debt from the contractor before presenting us with the demand.

We further agree that no change or addition to or other modification of the terms of the contractor or of the Works to be performed there under or of any of the contract documents which may be made between you and the contractor shall in any way release as from the liability under this guarantee and we hereby waive notice of any such change, addition or modification. The Bank Guarantee is drawn at \_\_\_\_\_branch of \_\_\_\_branch of \_\_\_\_branch of \_\_\_\_branch of \_\_\_\_\_brank in \_\_\_\_\_brank in Odisha only.

This guarantee shall be valid until 28 days from the date of expiry of the defects liability period.

### SIGNATURE AND SEAL OF THE GUARANTOR

Name of Bank ——-----

Address -----

Date

#### **BID SECURITY (BANK GUARANTEE)**

WHEREAS	5,			[name of Bidder] (hereinafter called "the Bidder") has
submitted	his	Bid	dated	[date] for the construction of
				[name of Contract] (hereinafter called "the Bid").

KNOW AL	L P.	EOPLE by these	presents that	We					[nar	ne of
bank] o	of	-	-		ha	iving	our	registered	office	at
_			()	hereinaf	ter	called	"the	Bank") are	bound	unto
			[name o	of Emplo	yer	] (hereir	nafter c	alled "the Em	ployer") i	in the
sum of			<sup>1</sup> for which pay	yment w	ella	and truly	/ to be	made to the	said Emp	loyer
the Bank I	bind	s itself, his succe	ssors and assi	igns by t	thes	se prese	ents.			•

SEALED with the Common Seal of the said Bank this \_\_\_\_\_ day of \_\_\_\_\_ 2016.

THE CONDITIONS of this obligation are:

1) If after Bid opening the Bidder withdraws his bid during the period of Bid validity specified in the Form of Bid;

or

2) If the Bidder having been notified of the acceptance of his bid by the Employer during the period of Bid validity:

- (a) fails or refuses to execute the Form of Agreement in accordance with the Instructions to Bidders, if required; or
- (b) fails or refuses to furnish the Performance Security, in accordance with the Instruction to Bidders; or
- (c) does not accept the correction of the Bid Price pursuant to Clause 28.2;

we undertake to pay to the Employer up to the above amount upon receipt of his first written demand, without the Employer having to substantiate his demand, provided that in his demand the Employer will note that the amount claimed by him is due to him owing to the occurrence of one or any of the three conditions, specifying the occurred condition or conditions.

This Guarantee will remain in force up to and including the date \_\_\_\_\_\_2 days after the deadline for submission of Bids as such deadline is stated in the Instructions to Bidders or as it may be extended by the Employer, notice of which extension(s) to the Bank is hereby waived. Any demand in respect of this guarantee should reach the Bank not later than the above date.

DATE \_\_\_\_\_\_ SIGNATURE OF THE BANK

WITNESS \_\_\_\_\_ SEAL \_\_\_\_\_

[signature, name, and address]

- 1 The Bidder should insert the amount of the guarantee in words and figures denominated in Indian Rupees. This figure should be the same as shown in Clause 16.1 of the Instructions to Bidders.
- 2 45 days after the end of the validity period of the Bid.

-150-



**Orissa Water Supply and Sewerage Board** 

### Name of work:-

Construction of Septage Treatment Plant at Puri Town in Puri District, Odisha - Construction of sludge receiving chamber, screen chamber, Settling-thickening tanks, Supply and erection on Non clog submersible pump sets production well, 5,000 litres capacity overhead tank, Compound wall CC pavement, Sludge storage yard of 200 m<sup>2</sup> area, shedding of SDB 1000 m<sup>2</sup> piping work etc. complete including trial run period of one month (period of completion - 9 months excluding trial run period)

# IX. TECHNICAL SPECIFICATIONS

Last date of submission: Up to 17.00 hrs on ....... 2016

-151-

# IX. Technical Specifications

Index

SI. No.	Description
I	SCOPE OF WORK
II	GENERAL SPECIFICATION
III	GENERAL SPECIFICATION FOR MATERIALS
IV	CIVIL WORKS
V	LIQUID RETAINING STRUCTURES
VII	SEPTAGE TREATMENT PLANT
VIII	TESTING, ERECTION, TRIAL RUN, COMMISSIONING AND ACCEPTANCE

### I. SCOPE OF WORK

### 1. Introduction

Puri, the heritage city of the State is well connected by rail, air and road (NH 5). Puri has international recognition as one of the religious hub of the country. The city has great tourism potential and hospitality. Adequate land is available for horizontal growth of the city and to accommodate future infrastructure needs with low environmental risk. There is adequate source for water and availability of potable water supply in Puri to match the national benchmark. Existing Sewerage system is in place which is having a treatment capacity of 15 mld. The storm water drainage system is also being developed under JnNURM. Solid waste of the city is managed on PPP mode including landfill and treatment.

### 2. Necessity of the Scheme

Odisha is one of the least urbanized state in India. The rate of urbanization considering the growth trend since 1941 the rate is quite low and in the last decade it was almost half of the national average i.e. 16.68% against 31.16%.

Most of the ULBs are of the nature that these local bodies do not have the capacity to create and manage assets for treatment of liquid waste as these involve large investment and long gestation periods. Further, as per Census 2011, 49% of the urban population in Odisha continues to dispose waste into **septic tanks, many of which are not designed properly**, and hence sewage does not get treated effectively resulting in fecal contamination. Septage generated from septic tanks therefore requires focused and immediate attention to improve the sanitation situation in the State.

Atal Mission of Rejuvenation & Urban Transformation (AMRUT) was launched by the Ministry of Urban Development, Govt. of India on 25th June 2015 for next 5 Years i.e. up to March 2020. Five hundred (500) cities are taken up under the Mission having a population greater than one lakh (100,000). Under the mission MoUD, Gol will provide 50% of project fund while State & ULB will share rest 50%. Under the progarmme nine towns of Odisha have been identified for intervention. They are, Bhubaneswar, Puri, Cuttack, Berhampur, Sambalpur, Bhadrak, Balasore, Baripada and Rourkela.

Currently under AMRUT action has been taken to build and operate one septage unit in Puri in addition to the existing sewerage treatment system. It is likely that a number of systems may have to be built in due course of time to provide appropriate treatment to the on-site system. This may be funded through AMRUT or through some other source of funding in a phased manner based on ground assessment.

#### **Choice of Treatment Technology:**

Since the system will be built within the boundary limit of the STP, the existing resources will be utilized for treatment of septage. For instance, the SDBs of the STP can be utilized for septage drying also. The filtrate from the sludge drying beds will be treated in aerated lagoon system under operation in the STP. The treated effluent confirming to OPCB requirement shall be discharged to the nearby river after confirming to the effluent standards. Reuse shall be prioritized over disposal.

### 3. Approval

The State Government has administratively approved the project in State Level Technical Committee (SLTC) for Septage management to Puri for the year 2015-16. The cost of project is estimated at Rs. 1.93 crore under AMRUT fund. OWSSB has prepared the Detailed Project Report on Septage Management Project for Puri for Rs.278.00 Lakhs (including 5 years O&M).

#### 4. Detailed Description of the proposal

The Septage collected from the septic tank will be transported to the proposed Treatment site. Based on the guidance and local circumstances, sludge drying beds have been chosen for Septage dewatering.

#### -153-

### The components of proposed treatment plant are as detailed below;

# Capacity of Septage Treatment Plant: 50 m<sup>3</sup>/day

- Screen Channel: (2 nos.) One sludge receiving chamber of 1.0 m x 1.0 m x 1.0 m clear size will be provided 3.0 m x 0.6 m x 0.6 m (0.3 m SWD) Bar screen 1 m wide x 1 m depth – MOC: SS 316 Angle of placement to horizontal 45°, placed on a support channel for easy maintenance. Feeder channel and bar screen shall be built above ground. Unloading height shall be between 2 to 3 meters above ground. Channel to be supported on short columns Material of construction: R.C.C (M25)
- 2. Settler-cum-thickener: (4 nos.)

L x B x D = 7 m x 2.5 m x 2.55 m (depth at outlet including FB) Bottom slope 2% reverse. Pump / sludge pit size 1000 mm x 1000 mm Material of construction: R.C.C (M25) Construction is over ground provided the level permits. Baffles to be placed at 1 m from both ends across the width for flow and scum control. Emptying period is once every 10 days. Emptying to be carried out through pump to the SDBs. All piping shall not be less than 150 mm  $\phi$ Twin settlers to be provided with common header channel Lime addition can be done in the header channel, if required. A walking platform 1000 mm wide with SS railing to be built all around the settler for maintenance.

- 3. Pump Sets:
  - b. Sludge pump at Thickener:2 nos. Capacity: 7.5 kW (Max)
- i. Open shed for sludge storage before transfer to compost station: 200 m<sup>2</sup> (6 m x 33 m)
   ii. Shed for sludge drying bed 1000 m<sup>2</sup> having AS flooring as per PW specification.
   The sheds to be built using steel framed structures and layout approved by the client / engineer-in-charge. The structural detailing to be submitted by the contractor.
- 5. Construction of CC road / pavement inside plant with sub base filled with 0.15 m sand, compacted with CC 1:2:4, 0.1 m with metal size 40 mm, CC M25, 0.2 m: 1000 meters. Detailed specification shall be approved by the client / engineer-in-charge.
- 6. 800 mm size production well: 1 no. in alluvial formation with PVC slotted strainers. Layer chart to be approved by the engineer-in-charge before lowering of strainer and casing pipes.
- 7. Roof top PVC water tank of 5,000 litres capacity on the existing leachate pump house with support and piping arrangements. Details to be submitted by the bidder after site visit and to be approved by the client / engineer-in-charge.
- 8. 150 mm φ piping work of HDPE / DI material: 2000 meters. Actual layout to be approved by the client / engineer-in-charge.
- 9. Compound wall with 1<sup>st</sup> class Brick work on RCC frame having column (250 x 250 mm) depth of 0.6 m below GL at 3 m span with tie beam (200 mm depth), height of wall 1.8 m above tie beam, with expansion joint @ 30 m, CP 1:4 both side with CC coping on top of the brick work to be approved by the engineer-in-charge: 720 meters
- 10. Trial run of the Scheme (after successful commissioning of the project) one month.

### 1. Contractor's Responsibility

The information given hereunder and provided elsewhere is given in good faith but the Contractor shall satisfy himself regarding all aspects of site conditions and no claim whatsoever will be entertained on the plea that information supplied by the Engineers is erroneous or insufficient.

### 2. Construction Water

The Contractor shall make his own arrangement for the fresh water required for the manufacturing of the pipes, construction of civil works and testing of pipeline as well as for the potable water required for his factory & labour camps.

### 3. Construction Power

The Contractor shall make his own arrangement for supply of electrical energy required at his sites and the works from the CESU.

The Contractor is forewarned that there can be interruptions in power supply for reasons beyond the control of the CESU and therefore, the Contractor is advised to make his standby arrangement to provide and maintain all essential power supply for his work area at his expense. The Contractor shall not be entitled to any compensation for any loss or damage to his machinery or any equipment or any consequential loss in progress of work and idle labour.

### 4. Survey

The Contractor shall, at his own expense provide and maintain survey stations which he may be required to carry out the works and shall remove the same on completion of the works. The Contractor shall, at his own expense, carry out all the necessary surveys, measurements and setting out of the works and shall for this purpose engage qualified and competent engineering surveyors whose names and qualifications shall be submitted to the Engineer for his approval.

The Contractor shall for the purpose of checking the survey and setting out, provide to the Engineer all the assistance, which he may require. The surveyor shall be selected having appropriate experience and as far as possible, the same surveyor shall be provided throughout the contract period. Before commencing any work at any locations, the Contractor shall give the Engineer not less than two days' notice of his intention to set out or give levels for any part of the work in order that arrangements may be made for inspection. The Contractor shall provide for the sole use of the Engineer and his staff, all necessary survey instruments and other equipment and all technicians, labour and attendants which the Engineer may require for checking the setting out and marking of the works. The Contractor shall maintain in good working order at all time during the period of contract the instruments provided by him, for the proper setting out of the works. The Contractor shall maintain the proper setting out of the works. The Contractor shall maintain in good working order at all time during the period of contract the instruments provided by him, for the proper setting out of the works. The Contractor shall make available at his own expense, any poles, staging templates.

# 5. Temporary Fencing

The Contractor shall, at his own expense, erect and maintain in good condition temporary fences and gates along the boundaries of the areas assigned, if any, to him by the Employer for the purpose of the execution of the works.

The Contractor shall, except when authorized by the Engineer, confine his men, materials and plant within the site of which he is given possession. The Contractor shall not use any part of the site for purposes not connected with the works unless prior written consent of the Engineer has been obtained. Access shall be made to such areas only by way of approved gateways.

### 6. Return of Labour and Plant

The Contractor shall supply to the Engineer by 10 a.m. every working day a return of the men employed by him and his sub-contractors on the previous working day and all of the work on which they were engaged specifying also the number employed in each trade. He shall also supply monthly any other returns which may be required as to the number of men and constructional plant employed and the nature and type of the work done.

### 7. Sanitary Facilities

The Contractor shall provide and maintain in a clean and sanitary condition adequate W.Cs and wash places which may be required on the various parts of the site for use of his employees, to the satisfaction of the Engineer. The Contractor shall make all arrangements for the disposal of sewage or drainage in accordance with the directions of the Engineer.

### 8. Restricted Entry to Site

The Contractor shall get the prior permission of the Engineer before any person not directly connected with the works to visit the site.

### 9. Existing Services

Drains, pipes, cables, overhead electric wires and similar services encountered in the course of the works shall be guarded from injury by the Contractor at his own cost, so that they may continue in full and uninterrupted use to the satisfaction of the Employer and the Contractor shall not store materials or otherwise occupy any part of the site in a manner likely to hinder the operation of such services. Should any damage be done by the Contractor on any mains, pipes, cables or lines (whether above or below ground), whether or not shown on the drawings, the Contractor must make good or bear the cost of making good the same without delay to the satisfaction of the Engineer and of the Employer.

### **10. Local Roads and Haul Roads**

The approach roads and other public roads in the state may be used by the Contractor to haul construction materials and equipment subject to restriction of load carrying capacity on the roads in particular over bridges and culverts. However, the Contractor will have to pay customary vehicles license and permit fees for use of public roads.

The Contractor shall plan transportation of construction materials to site in such a way that road accidents are avoided.

### 11. Permission for Road Cuts

Wherever the Contractor considers that it is necessary to cut through an existing road or track he shall submit details to the Engineer for approval, a minimum of seven days before such work commence.

In the event of cutting a road by the Contractor without permission from the Engineer the Contractor shall pay compensation as claimed by the owner of the road until it is restored at the cost of the erring Contractor.

Trench Digging:

Digging of trench by the Contractor beyond the length than that is specified by the Engineer **shall invite penalty** till such time the damage is restored.

# 12. Temporary Diversion of Roads

During the execution of the works the Contractor shall make at his cost all necessary provision for the temporary diversion of roads, cart-tracks, footpaths, drains, water courses, channels etc., Should he fail to do so, the same shall be done by the Engineer and the cost thereof will be recovered from the Contractor.

# 13. Notice to Telephone, Railways & Electricity Supply under Takings / Depts., etc.

The Employer shall deposit an amount to the respective local bodies/Highways department for restoration of road surface after completion of pipe laying work. The Employer shall obtain general permission to cut the road.

Before commencing operation, the Contractor has to obtain specific permission from local bodies/Highways Department when he wants to cut any section of the road. Where operations involve cutting of roads, shifting utilities etc. during the process of work, the Contractor shall also give notice to the concerned authorities viz. the panchayats /the Municipalities, the Railway department, the Electricity Board, Telegraphs department, the Traffic department attached to the police and other departments or companies as may be affected by the work. The notice should identify the specific details so that the necessary diversion of traffic may be arranged and permissions obtained. The Contractor shall co-operate with the department concerned and provide for necessary barricading of roads, protection to existing underground cables etc. met with during the excavation of trenches. The Contractor shall provide at his own expenses watching and lighting arrangements during day and night and erect required notice board such as "Caution Road closed for Traffic" etc. He should also provide and maintain at his own cost the necessary supports for underground cables etc. to afford best protection to them in consultation with the authorities in-charge of the properties and to their best satisfaction. The Contractor has to make necessary arrangements to get supply of electricity from CESU for operating the machinery and equipment. The Employer will pay the necessary service connection and S.D. charges. The Contractor should obtain all approvals for the installation and commissioning of machinery and accessories offered by them from the respective inspecting authorities, fees if any, to be paid to the inspecting authorities will be reimbursed by the Employer.

# 14. Barricading

The pit / trench shall be barricaded on all four sides. The Contractor who has dug up the trench shall be responsible for any mishap, which may occur. Non-barricading of trenches by the Contractor **shall be liable for a penalty**.

# 15. Length of Trench Open at One Time

The Pipe line shall be excavated in such length as may be ordered by the Engineer depending on the nature of the ground, the depth from the surface and the risk of damage to the adjoining property. The pipes shall not be covered until they may have been tested to the satisfaction of the Engineer. But in bad ground in close proximity to buildings or in other places where the Engineer shall consider necessary he may limit the length of trench so that there shall not be more than three pipes lengths from the refilled trench to the unbroken ground ahead.

# 16. Watching and Lighting

The Contractor shall at his expense provide at the site of work sufficient lighting and watching and fencing by night and by day and shall in every respect conform to the police regulations in these matters and he shall free and relieve the Employer, should he neglect to do so, the same shall be provided by the Engineer and the cost thereof will be recovered from the Contractor.

# 17. Filling in Holes and Trenches Etc.

The Contractor immediately upon completion of the Works shall fill up holes and trenches which may have been made or dug, level the mounds, or heaps or earth that may have been raised or made, and clear away all rubbish which may have become superfluous or have been occasioned or made in the execution of the works, and the Contractor shall bear and pay all costs, charges etc. Failure to carry out the work within two days **will attract a penalty**.

### 18. Power to Vary Work

The Engineer reserves the power to vary, extend or diminish the quantities of Work, to alter the line, level, or position of any work to increase, change or decrease the size, quantity, description, character or kind of any Work, to order the Contractor to execute the Works or any part thereof, by day or night Work, or to add or to take from the Work included in the contract as he may think proper without violating the contract and the Contractor shall not have any claim upon the Employer for any such variation, extension, diminution, alteration, increase, change or decrease other than for the Work actually done, calculated according to the prices tendered and accepted in this contract.

### **19. Extra for Varied Work**

If the Engineer uses the power reserved to him under Clause 18 above an order in writing signed by the Engineer, shall be given to the Contractor to that effect and any Work executed under such order shall be paid for at the rates set forth in the Schedule of Rates prevailing at the time of execution where such rates in the opinion of the Engineer apply. This shall apply to unforeseen items of work which are not found in the Bill of Quantities. If the rates are not available in the Schedule of Prices, a rate or price shall be agreed upon between the Engineer and the Contractor in writing and failing their agreement the Contractor shall forthwith execute such order and the Engineer shall determine the rates or prices at which the work shall be paid off.

### 20. Free Flow of traffic

While executing the work, as soon as possible, the Contractor should allow as much traffic as possible on the roads / streets, by refilling the trenches cut across.

### 21. Tools and Plants

All tools and plants required for the work including sheet piles and timber for shoring and strutting, pump sets etc. shall be supplied by the Contractor at his own cost. The rate for the relevant items of work are inclusive of all such tools and plants and apparatus required for the execution of the work.

#### 22. Excess Materials

The Contractor shall be responsible for the procurement of required quantity of materials like pipes, specials, machinery, electrical items etc. Any materials procured for the work, if found excess due to any reasons after completion of the works, shall be taken back by the Contractor and the Employer / Engineer shall not be responsible for such excess materials. Amount paid if any for such excess materials shall be deducted from any bills payable to the Contractor.

#### 23. Commissioning of Works

The Contractor shall be responsible for successful commissioning of the scheme and maintenance period of one year.

### 24. General

Before submitting the bids, the bidder should carefully go through all the bid documents, drawings and also inspect the place of work so as to get full and firsthand knowledge of the site conditions based on which he has to quote his rate.

### 24.1 Accidents

It shall be the duty of the Contractor to arrange for the execution of the works in such a manner as to avoid the possibility of the accidents to persons or damage to the properties at any stage of the progress of work. Nevertheless, he shall be held wholly responsible for any injury or damage to persons and properties, which may occur irrespective of any precautions he may take during the execution of the works. The Contractor shall make good all claims and loss arising out of such accidents and indemnify the Employer from all such claims and expenses on account thereof.

### 24.2 Flood Damages etc.

The Contractor has to take risk insurance at his cost against losses due to unprecedented floods and other acts of God. No claim shall be entertained on this account and paid for.

### 24.3 Water and Lighting

The Contractor shall pay all fees and provide water and light as required from Municipal mains or other sources and shall pay all charges therefor (including storage tanks, meters etc.) for the use of the works and workmen, unless otherwise arranged and decided on by writing with Engineer. The water used for the works shall be free from earthy vegetable or organic matter and from salts or other substances likely to interfere with the setting of mortar or otherwise prove harmful to the work and conform to relevant standards.

### 24.4. Rates

The Contractor shall particularly note that the accepted rates of the various items shall be inclusive of all incidental charges such as baling by manual labour, dewatering, shoring etc. if found necessary during the execution and no extra shall be due therefore on any account during the currency of the contract, unless stated otherwise.

### 24.5. Royalty Charges

The Royalty will be charged for the materials obtained from P.W. Department, or other Government quarries. Assistance as necessary will be given to the Contractor by the Engineer. No plot rent shall be charged for materials stacked on Employer's lands during the course of construction provided all such materials are removed within one month after the work is completed. Royalty or charges due in the case of private quarries and private bodies shall be paid by the Contractor.

#### 24.6. Payment to Labour

The Contractor should note that in the event of emergency, he shall pay all Labourers every day and if this is not done, the Employer shall make requisite payment and recover the cost from the Contractor. The Contractor shall not employ any laborer below the age of 15 years.

### 24.7. Night Works

If night work is required to fulfill the agreed rate of progress and to complete the work within the period stipulated, prior written approval is necessary and all arrangement shall be made by the Contractor including lighting without any claim for extra rate.

### 24.8. Errors, Omissions and Discrepancies

In the case of errors, omissions, and/or disagreement between the written and the scaled dimensions on the drawings or between the drawings and the specifications, the following order of precedence shall apply;

i) In case of discrepancies in dimensions of any item of work as described between the descriptive specifications and detailed working drawings, the dimensions given in the detailed working drawings shall apply.

ii) In case of discrepancies in description of scope of work between what is indicated in the item of work given in Bill of Quantities and the corresponding detailed technical specifications, the latter shall apply.

iii) Figured dimensions shall supersede scaled dimensions. The drawings on a large scale shall take precedence over those on a smaller scale.

iv) Drawing issued as construction drawings from time to time shall supersede the corresponding drawings previously issued.

### 24.9. Equivalence of Standards and Codes

Whenever reference is made in the contract to the respective standards and codes in accordance with which plant, equipment or materials are to be furnished and work is to be performed or tested the provisions of the latest current edition or revision of the relevant standards and codes in effect shall apply, unless otherwise expressly set forth in the contract. Where such standards and codes are national in character, or relate to a particular country or region, other authoritative standards which ensure equal or higher quality than the standards and codes specified will be accepted subject to the prior review and written approval by the Engineer. Difference between the standards specified and the proposed authoritative standards must be fully described in writing by the Contractor and submitted to the Engineer well in advance for approval. If on the prior review, the Engineer determines that such proposed deviations do not ensure equal or higher quality, the Contractor shall comply with the standards set forth in the contract document.

### 24.10 Bidder to satisfy Himself

It will be the Contractor's responsibility to satisfy himself from the inspection of the site that sufficient quantities of construction materials required for the works exist in the designated borrow areas and quarry sites.

Failure by the Contractor to have done all the things, which in accordance with this condition he is deemed to have done shall not relieve him of the responsibility for satisfactorily completing the work as required.

### 24.11 Employment of Scarcity Labour

If Government of Odisha declares a state of scarcity or famine to exist within 16 kMs of the project site, the Contractor shall be required to employ in his works for which he will need unskilled labour and to the extent his works can accommodate any person or persons certified to him by the Engineer to be in need of relief and the Contractor shall pay to such persons wages not below the minimum wage which the Government may fix in this behalf from time to time.

### 24.12 Workman Compensation Act

All labourers and other employees of the Contractor should be covered by a suitable accident insurance policy to cover liabilities under the Workman's Compensation Act.

### 24.13 Electricity Tariff

The unit rates and prices quoted by the Bidder in the Bill of Quantities shall include the cost of electric energy required for construction at the rates fixed by CESU.

### III. GENERAL SPECIFICATION FOR MATERIALS

All materials required for the works shall be procured and supplied by the contractor himself. The materials shall be of good quality and conforming to relevant BIS. The materials which are classified for ISI marking should be supplied with ISI marking only.

### 1. Cement and Reinforcement:

1.1The entire quantity of cement and steel required for the work will be procured by the contractor. The contractor is responsible for all transport and storage of the materials and shall bear all related cost. The Employer shall be entitled at any reasonable time to examine the cement and steel supplied by the contractor.

1.2 The cement procured by the contractor shall comply with the requirements of IS 269/ 1976 with the latest revision thereof for ordinary Portland cement and IS 8112/ 1989 with the latest revision thereof for 43 grade ordinary P ortland cement. The Sulfate Resisting Portland Cement procured by the contractor shall comply with the requirements of IS 12330 with the latest revision. It shall be of the best normal setting quality unless special rapid hardening or quick setting quality if expressly instructed by the Engineer to be supplied. Each bag shall bear ISI Certification mark.

1.3 The steel bars shall comply with the requirements set forth in the IS 432 Part I, IS 1139, IS 1786 as the case may be with the latest revision thereof and the test as described for ultimate tensile strength, bond test and elongation tests.

All reinforcing steel shall be clean and free from oil, grease, loose scales or rust or other coatings of any character which would reduce or destroy the bend. Each bundle containing the bars shall bear the ISI Certification mark.

1.4 The cement / steel shall be tested in nearby laboratories of Government / Polytechnic or Engineering College by the Employer. Two samples should be taken by the Engineer in charge in the presence of the contractor or his authorized representatives or the technical personnel employed by the contractor as in the agreement. The contractor shall without extra cost provide samples and cooperate in the testing of the cement/ steel. One sample shall be got tested and the other sample shall be retained by making clear identification in the sample by the Engineer in charge so as to identify at a later date. The cost of such test shall be borne by the contractor.

1.5 All cement shall be procured in bags and shall be stored in a dry place for which the contractor shall be responsible. Consignment of bagged cement shall be properly stacked in a manner which will permit easy access for inspection and definite identification. Cement shall be used in approximately in the chronological order in which it is received, but cement that has been stored for a period longer than 4 months from the date of initial sampling shall not be used unless it has been retested at the expenses of the contractor and passed by the Engineer in charge as good quality on the retest. Cement aged more than 180 days from the date of initial sampling shall be rejected.

1.6 Cement which has become caked or perished shall on no account be used on the works and shall be rejected. Although the Engineer may have passed any consignment, he shall however have the power at the subsequent time to reject such consignment if he finds that any deterioration in the quality thereon has taken place.

1.7 A record of the quantity of cement/ steel procured with the name of dealer, bill number and date shall be maintained by the contractor. This should be produced for examination by the Engineer in charge at any time. The age of the cement shall be reckoned from the date of manufacture and it shall be verified by the Engineer in charge.

1.8 The rejected consignment of cement and steel should be removed from the site within two days.

# Bricks:

### a. Manufacture:

Common burnt clay building bricks shall conform to the requirements of IS 1077 and shall be of quality not less than class 50 with moisture absorption rate not exceeding 15% as defined in IS : 1077. The bricks shall be chamber burnt and shall not be damaged in any manner and sizes shall conform to the works sizes specified with tolerates as given in 6.2 of IS: 1077.

### b. Samples:

The Contractor shall deliver samples of each type of brick to the Engineer, and no orders shall be placed without the written approval of the Engineer. All the bricks used in the works shall be of the same standard as the approved samples. The samples shall be preserved on site, and subsequent deliveries shall be checked for uniformity of shape, colour and texture against the samples. If in the opinion of the Engineer any deliveries vary from the standard of the samples, such bricks shall be rejected and removed from the site.

#### c. Uniformity:

The bricks selected for exposed pointed brickwork walls shall be of uniform colour, deep cherry red or copper colour and uniform texture. Only such bricks as are permitted by the Engineer shall be used.

d. Testing:

Samples of the bricks shall be tested in accordance with IS: 3495 by the Contractor for compliance with the aforesaid, before any order is placed, and soon after receipt of a consignment. Tests shall be carried out as and when required by the Engineer on samples selected by the Engineer's representative.

#### a. Laying:

Brickwork shall be uniformly bedded bricks being laid upwards. Each brick shall be floated and rubbed in upon such sufficient quantity of mortar that the mortar is squeezed up into the joints, but if such joints are not filled with mortar by this process they shall be flushed up with the mortar from the next succeeding bed. The courses shall be laid truly and strictly to line and horizontal level.

b. Bond:

Brickwork courses shall be alternately laid in stretcher bond and header bond. Damaged bricks shall not be used. The greatest care shall be taken to prevent mortar dropping on to or in any other way disfiguring or discoloring the bricks, and all edges and sides shall be kept strictly plumb and square, in-line, and flush with the required finished face. As the work proceeds, it shall be continuously checked with a 2 m long straight edge and spirit level.

c. Construction:

Walls shall be carried up in a uniform manner and no one portion raised more than 1 m above another at any one time, the open end being racked out. Over-hang work shall in no case be permitted. Brickwork shall be cleaned down after each day's work and newly laid brickwork shall be protected by suitable means.

d. Dry Weather:

In dry weather the suction rate of clay bricks shall be adjusted by wetting as necessary before use. Bricks shall be stored in a free draining area and protected from rain.

#### e. Lintels:

Where brickwork rests upon lintels or supporting ribs of concrete, the bricks shall be cut as necessary and carefully bedded so that proper support to the outer leaf of brickwork is obtained.

#### f. Pointing:

At the time of laying, all joint of exposed brickwork shall normally be raked out neatly and pointed to 15mm depth.

#### g. Approval:

All workmanship shall be strictly in accordance with the foregoing. The Engineer or the Engineer's representative reserves the right to reject any of the work on grounds of shabby workmanship. Such rejected work shall be removed and rebuilt to the Engineer's satisfaction.

#### Quantity of Mortar:

Quantity of mortar to be used in one Cum. of masonry shall vary from 0.30 Cum. for thin masonry to 0.32 Cum. for massive masonry of conventional bricks (second class). Cement Mortar:

The cement mortar to be used on the work should be generally conform to specification contained in the PWD A/R. Only sufficient mortar shall be mixed as required for immediate use. Partly set mortar shall not be used.

# 2. Aggregates:

2.1 Sand for use in masonry and plaster works shall confirm to relevant specification in I.S.2116/ 1985, I.S.1542/ 1977.

2.2 The coarse and fine aggregates for concrete shall conform to I.S.383/ 1970 and as specified in the relevant clauses of I.S.456/ 1978. Other aggregates free from deleterious materials shall be used at the concurrence and approval of the Engineer after sufficient tests have been carried out at the contractor's cost.

2.3 The maximum quantities of deleterious materials in the aggregates, as determined in accordance with I.S.2386 (Part II)/ 1963 shall not exceed the limits given in table I of I.S.383. Unless otherwise specified all coarse aggregate in RCC shall be graded aggregate of 20mm nominal size. All aggregates shall be stored in hard impervious surface to ensure exclusion of all foreign materials and as per IS 4082/ 1977.

2.4 Aggregate having a specific gravity below 2.6 (saturated surface dry basis) shall not be used without the special permission of the Engineer.

# 3. Water required for Construction:

3.1 The water used in the construction shall be of potable quality and shall be tested at the contractor's cost. The contractor has to make his own arrangements at his cost for water required for construction, testing, filling, etc., either from local bodies or from elsewhere, by paying the charges directly and arranging tanker etc., as per necessity. No claim for extra payment on account of non-availability of water nearby or extra lead for bringing water shall be entertained.

All required piping arrangements and pumping if required for water shall be made by the contractor at his cost. Water for mortar, mixing and curing of concrete shall be free from harmful matter or other substances that may be deleterious to concrete or steel and taken from a source approved by the Engineer. Ground water for mixing and curing shall conform to the provisions in the class 4.3 of IS 456/ 2000.

### 4. Admixtures:

Only where a beneficial effect is produced shall any admixture be used and that too after test has been carried out to convince the Engineer that no harmful effect will be produced by the use of such admixture and after approval by the Engineer. The admixture shall conform to IS 9103/ 1972

### 5. Form Work and Centering

5.1 Steel/ wooden form centering shall be used. If wooden form work is used, it shall consist of planks not less than 40mm thick and strong props. This shall be provided complying with clause 10 of IS 456/ 2000. The timber for form works shall be best hard wood and got approved by the Engineer in charge. This shall be deemed to be included in the items of contract even otherwise specified.

### 6. Separator (Cover Block)

6.1 For bottom cover of beams, slabs etc., separators of pre cast cement mortar blocks of suitable size with wire embedment as directed shall be used and tied to the reinforcement. Between layers of reinforcements, separators consisting of pieces of bars of suitable diameter shall be used. The required cover shall be provided as per clause 24-4 of IS 456/ 2000.

# 7. Pipes, Specials and Valves

# 7.1 General

7.1.1 All types of pipes required for the works should be of good quality conforming to relevant BIS and should be procured from reputed manufacturer or his authorized dealer. Each pipe should bear the trade mark of the manufacturer, the nominal diameter, class, weight, batch number and the last two digits of the year of manufacture suitably and legibly marked on it. The Engineer shall have the right to conduct any test to ascertain the quality of the pipes supplied by the contractor. The contractor should make all necessary arrangements for testing the pipes. All the charges and expenses towards the testing shall be borne by the contractor. The materials which are classified for ISI marking should be supplied with ISI marking only.

7.1.2 If on examination of any sample from any portion of the supply, the material is found to be substandard and not fully in accordance with the relevant specification, the entire consignment shall be rejected. In case of doubt whether the materials conform to the specification or not, the decision of the Executive Engineer shall be final.

# 7.2 Cast Iron pipes

Cast iron spun pipes shall conform to IS 1536/1976 Cast iron double flanged pipes shall conform to IS 7181/1986 and IS 1537. Cast iron fittings/specials shall conform to IS 1538/1986. All pipes and fittings (but excluding valves) shall be coated with an approved bitumen or coal tar paint. Where the external coating of the pipes is damaged, the Contractor shall prepare and paint the damaged surface area with a minimum of three coats of bituminous paint and to the full thickness of original coating.

Spigot and socket joints shall be flexible and of an approved "push-in" type unless otherwise specified. The pipe shall bear ISI mark. The test certificate furnished by the manufacturer should be produced

# 7.3 D.I. pipes

The DI pipes shall be centrifugally cast (spun) for Water and Sewage and confirming to IS 8329-2000. The pipes used shall be both gasket joints and flanged joints. The minimum class of pipe to be used shall be class K-9 conforming to IS 8329. In general, pipes inside the buildings and below the structures shall be jointed as double-flanged pipes and those outside the building can be either EPDM gasket in accordance with IS 5382 and manufactured by the pipe manufacturer only. The pipes shall be supplied in standard lengths of 5.5m and 6.00m length with suitably rounded chamfered ends. Any change in the stipulated lengths will be approved by the Engineer's representative.

The flanged joints shall confirm to the Clause 6.2 of IS 8329. The pipe supply will also include one rubber gasket for each flange.

### 7.3.1 Inspection and Testing:

The pipes shall be subjected to following tests for acceptance:

- (i) Visual and dimensional check as per clause 13 and 15 of IS 8329.
- (ii) Mechanical tests as per clause 10 of IS 8329.
- (iii) Hydrostatic test as per clause 11 of IS 8329.

(iv) The test reports for the rubber gaskets shall be as per acceptance tests of the IS 5382 and in accordance to clause 3.8. The sampling shall be as per the provisions of the IS 8329.

### 7.3.2 Markings

All pipes shall be marked as per clause 18 of IS 8329 and shown as below:

- (i) Manufacturer name / stamp
- (ii) Nominal diameter
- (iii) Class reference
- (iv) A white ring line showing length of insertion at spigot end.

### 7.3.3 Packing and Transport

The pipes should be preferably transported by road from the factory and stored as per the manufacturer's specifications to protect them from damage.

### 7.3.4 Specials for DI Pipes

The DI specials shall be manufactured and tested in accordance with IS 9523 or BS 46.926.922. The mechanical test and hydrostatic test shall confirm to clause 9 and clause 10 respectively of IS 9523. The tolerances on dimensions shall be as per IS 9523. The manufacturer of the pipes shall supply the fittings.

7.3.5 D I pipes of shall be used in Pumping Main. DI pipes shall be procured from the reputed manufacturer and the pipe shall conform to IS 8329 / 2000. The pipes shall bear ISI mark. The test certificate furnished by the manufacturer should be produced

# 7.4 RCC Pipes

7.4.1 RCC pipes shall be manufactured with sulfate resistance cement and lined internally with high alumina cement by centrifugal process to resist corrosion and acid formation. RCC Pipes of sizes from 200 mm to 600 mm of NP3 class shall be used for sewer line, with rubber rings as the jointing material. The pipes shall conform to IS: 458 in regard to the internal diameter, type, class and 3 edge bearing strength. The pipe laying shall conform to IS 783.

7.4.1.1 Specification for High Alumina Cement Lined RCC Pipes:

The main purpose of using High Alumina Cement for lining is to protect the pipe against sulfate attacks when it is used in sewer lines. All reinforced concrete pipes shall be of spun concrete and lined with a 12 mm thick High Alumina lining.

The normal proportion of the mix shall be as follows;

- i. High Alumina Cement one part as per IS: 6452.
- ii. Granite dust passing through IS sieve 150 micron one part
- iii. Fine aggregate passing through IUS sieve 1.18 mm as per IS 383.
  - iv. Water cement ratio of the lining mix shall not be more than 0.35 and shall be sufficient to ensure maximum density.

### 7.4.1.2 Process of manufacture

The pipes shall be made by spinning process. The centrifugal force generated by spinning action will force the concrete against the mould, removing excess resulting in a dense concrete. The mix for high alumina cement lining shall be mixed in small separation mixer. All the ingredients shall be weighed. As soon as the spinning pipe is completed, the cement mortar shall be fed into the rotating mould uniformly and the pipe shall be spun until the cement mortar is set.

- 7.4.1.3 Precaution to be taken for high alumina lining
  - i. It is not desirable to mix and do the lining in high constant temperature (temperature more than 40° C)
  - ii. Steam curing should not be used for curing pipes.
  - iii. The high alumina lining shall be kept moist and cool for the first 24 hours. The curing of lining shall be started after 3 to 4 hours after operation.
  - iv. The water cement ratio of the lining shall not be more than 0.35

### 7.4.1.4 Socket and Spigot

The outside of the spigot portion of the pipe shall be coated with epoxy coating and poly solution coating inside the socket portion shall be made before lowering into the trenches.

# 7.5 PVC pipes

7.5.1 The un-plasticized PVC-U rigid pipes shall strictly conform to IS 15328/2003 and as amended from time to time.

7.5.2 The contractor should procure the PVC-U rigid pipes from a reputed manufacturer

7.5.3 The contractor should furnish the test certificate issued by the manufacturer

7.5.4 The manufacturer's test certificate and third party inspection certificate should be produced by the contractor for the pipes used in the works

7.5.5 In addition to third party inspection, wherever felt necessary, the Engineer shall have the power to test the PVC pipes for its quality such as specific gravity, impact strength at 0° C, internal hydraulic pressure test, diameter, thickness etc.

7.5.6 The PVC pipe joints shall be with solvent cement of good quality, conforming to IS 14182/1994.

7.5.7 The Engineer in charge, shall verify, in addition to the test certificate, whether the pipes are as per BIS, by visual examination, diameter, weight, wall thickness, flexibility, colour etc.

7.5.8. All the PVC specials required for use in conjunction with PVC pipes, should be got approved by the Engineer-in-charge.

### 7.6 **Stoneware pipes**

7.6.1 The stoneware pipes shall strictly conform to IS 651/ 1992 and as amended from time to time.

7.6.2. The contractor should procure the stoneware pipes from a reputed manufacturer

7.6.3 The contractor should furnish the test certificate issued by the manufacturer

7.6.4 The manufacturer's test certificate and third party inspection certificate should be produced by the contractor for the pipes used in the works

7.6.5 In addition to third party inspection, wherever felt necessary, the Engineer shall have the power to test the stoneware pipes for its quality such as internal hydraulic pressure test, diameter, thickness, crushing strength etc.

# 7.7 CI D/F pipes

7.7.1 The CI D/F pipes procured for use in the work should conform to the relevant BIS specification NO.7181/1986 and suitable for use in the work.

### 7.8 Valves

7.8.1 The contractor should procure reputed make of sluice valves, scour valves, reflux valves and air valves from the manufacturer or his authorized dealer and they should conform to the relevant BIS specification and suitable for use in the work. The valves shall bear ISI marks.

# 7.9 **CI / PVC / Specials and Fittings**

7.9.1 The specials and fittings should be in conformity to the relevant BIS specification

# 7.10. Testing of Pipes

7.10.1 The manufacturer test certificate/ third party inspection certificate should be produced by the contractor for the pipes used in the work. The engineer shall have the right to test the pipes, wherever felt necessary for its quality. All testing charges should be borne by the contractor.

7.10.2 Testing of materials to be used in works, for the quality of finished items shall generally be done by the contractor at his own cost in the laboratory approved by the Employer by providing requisite materials, transport of test specimen and other assistance required thereof.

### 8.0 M S Ladder

Supplying and fixing M S ladder 450 mm wide and required height with 40 mm x 5mm thick MS flat on either side and 16 mm round bars at 200 mm intervals. Two coats of anti-corrosive paint over one coat of red oxide is to be painted.

### 9.0. Un-plasticized Poly Vinyl Chloride (UPVC) Pipes

The latest versions of Indian standards and codes of practice shall be adhered to for the design, manufacturing, inspection, factory testing, packing, handling, and transportation, laying, and jointing of the UPVC pipes. The rubber rings shall be vulcanized from Ethylene Propylene (EPDM) confirming to IS 5382. The UPVC pipes shall be of minimum 4 kg / cm<sup>2</sup> and as per IS 4985 and the pipes for plumbing works in office building shall be SWR (Type B) as per IS 13592, with electrometric sealing rubber ring joints. The method of sampling of rubber rings should be in accordance with IS 5382. The material from which the pipes are made shall consist substantially of un-plasticized polyvinyl chloride conforming to IS 10151, to which only those additives shall be added that are absolutely needed to facilitate the manufacture of the polymer and the production of sound, durable pipes of good surface finish, mechanical strength and opacity. The total quantity of additives like plasticizers, stabilizers, lubricants and fillers shall not exceed more than 6.92.0%. The bulk density of UPVC pipes shall be 1.39 to 1.44 g/cm3. The PVC resin of suspension grade K-66/K-66.92 shall be used for extrusion of UPVC pipe. The UPVC fittings shall be fabricated from Class 4 UPVC as per IS 4985.

### 9.1.1Tests on Material:

Following in house tests shall be carried out on the raw material: (i)

Grade (K-value)

- (ii) Particle size distribution
- (iii) Bulk density of resin
- (iv) Bulk density of compound

# 9.1.2 Test on Pipes:

The acceptance test shall be conducted in accordance with IS 4985 and in presence of the Engineer's representative–

- (i) Visual and dimensional check
- (ii) Reversion test
- (iii) Vicat softening test
- (iv) Ash Content
- (v) Bulk density
- (vi) Resistance to external blows
- (vii) Internal hydrostatic pressure test for pipes and joints
- (viii) Opacity

# 9.1.3 Marking on Pipe:

Each pipe shall be clearly marked as indicated below: (i) Manufacturer's name and trade mark

- (ii) Outside diameter (OD) in mm
- (iii) Class of pipe and pressure rating
- (iv) Month and year of manufacturing
- (v) Length of pipe
- (vi) Marking of insert depth of spigot

### 9.1.4 Marking on rubber ring:

Each sealing ring shall be permanently marked with

- (i) The manufacturer's name or trade mark.
- (ii) The month and year of manufacture
- (iii) Diameter of pipe for which the ring is suitable.
- (iv) Type of rubber material

### 9.1.5 Tests on rubber ring:

Following tests shall be conducted on rubber rings conformity:

- (i) Hardness
- (ii) Tensile strength
- (iii) Elongation at break
- (iv) Compression set
- (v) Accelerated ageing
- (vi) Water Absorption
- (vii) Stress relaxation

### 10. HDPE PIPES

10.1The HDPE pipe shall be made from base polymer and shall conform to the requirements as specified in MS 1058 Part I: 2002 and IS 4984.

- 10.2 The base polymer shall be a single grade of polyethylene, PE 100.
- 10.3 No rework material is allowable for the manufacture of the pipes.
- 10.4 No additives that may contribute to toxic hazard, impair the fabrication of properties and chemical and physical properties in particular to long term mechanical and strength is allowed.
- 10.5 The colour of the pipes shall be black with blue stripes.
- 10.6 The material for stripes shall be of the same type of resin as used in the compound for the pipe.

10.7The required length of HDPE pipes in coil for nominal diameter up to 100mm and below shall be 100 meter.

10.8The standard length of HDPE pipes for nominal diameter 125mm and above shall be 9m or 12m.

10.9The internal and external surfaces of pipes must smooth, clean and free from scoring, cavities and other surface defects which may affect pipe performance.

10.10The ends of pipe shall cut cleanly and square to the axis of the pipe. Appearance shall be checked at the point of manufacture.

### **IV. CIVIL WORKS**

### 1. General:

1.1 National Building Code and State PW specifications shall be strictly followed for carrying out different items of the work for which no standard specifications are available and no alternate specification have been given under the description of works.

1.2 Where any provision of the State PW specification is repugnant to or at variance with any provision under BIS or description of work, technical specifications and conditions of contract, the provisions of the latter shall be deemed to supercede the provision of the former.

### 2. Earth Work:

### 2.1 Specification

State PW specification shall be followed for earthwork excavation.

### 2.2 Conveyance

The excavated earth, blasted rubble etc., shall be conveyed and deposited in suitable places as directed by Engineer in charge within 150m of plant site on one side of the trench only.

### 2.3 Disposal of Surplus Earth

The excavated soil which is surplus to that required for refilling and after allowing for settlement will have to be removed, spread and sectioned at places shown on the site during execution for purpose of widening or levelling the road. The cost of removal of surplus earth after spreading/leveling/sectioning at site approved by the Engineer-in-charge to the disposal site will be measured under the relevant item of work in BOQ.

### 2.4 Shoring, Strutting and Baling out Water

The rate for excavation of trench work shall include charges of bailing out water wherever necessary and no extra payment will be made for any of these contingent works. While bailing out water, care should be taken to see that the bailed out water is properly channelized to flow away without stagnation or inundating the adjoining road surfaces and properties.

For shoring and strutting, the rate for excavation for the first 2 m depth from G.L. shall include. Shorting and strutting beyond 2m depth from G.L., payment will be made as per respective item in BOQ.

### 3. Concrete:

### 3.1 Specification

Concrete for use in the works shall generally comply with the relevant BIS. The concrete mix shall be in specified proportions satisfying the maximum aggregate size, water cement ratio and required cube strength and workability as per IS 456-2000. Such concrete must be adequately vibrated to form solid mass without voids. The entire concreting works should be done only with the prior approval and in the presence of Engineer in charge.

### 3.2 Mixing of Concrete

The concrete shall be proportioned as far as cement and aggregates are considered by volume. The amount of water required being measured either by weight or volume the adjustments must be made to frequent intervals at the discretion of the Engineer or his assistant to account for the moisture content of the aggregates. The mixing operation shall be performed only in a mechanical concrete mixer and shall continue until the whole batch of uniform consistency and colour. The mixing of concrete shall be done in accordance with clause 8 and 9 of IS 456-2000.

### 3.3 Transporting, Placing and Compacting Concrete

3.3.1 Transportation, placing and compaction of concrete mix by mechanical vibrators shall be done in accordance with clause 12 of IS 456-2000. It is imperative that all concreting operations be done rapidly and efficiently with minimum re-handling and adequate manpower shall therefore, be employed to ensure this.

3.3.2 The forms shall be first cleaned and moistened before placing concrete.

3.3.3 The mix should not be dropped from such a height as it may cause segregation and air entrainment. When the mix is placed in position, no further water shall be added to provide easier workability.

3.3.4 No concrete mix shall be used for the work if it has been left for a period exceeding its initial setting time before being deposited and vibrated into its final position in the member.

3.3.5 While one concrete is being placed in position it shall be immediately spreaded and rammed sufficiently and suitable to attain dense and complete filling of all spaces between and around the reinforcement and in to the corners of form work for ensuring a solid mass entirely free from voids.

3.3.6 Construction joints required in any of the structural members shall be provided generally complying with clause 12.4 of IS 456-2000 and as directed by the Engineer in charge. The efficiency of tempering and consolidation will be judged by complete absence of air pockets, voids and honey combing after removal of form works.

3.4 Curing:

3.4.1 Curing shall be done to avoid excess shrinkage or harmful effort to the members generally complying with clause 12.5 of IS 456-2000.

3.4.2 The method adopted shall be effective and any special method used must be approved by the Engineer and be subject to complete supervision.

3.4.3 Any deficiency in concreting such as cracking, excessive honeycombing, exposure of reinforcement or other fault which entail replacement of the defective part by fresh concrete and whatsoever remedy reasonable required without hampering the structural safety and architectural concept, all at the cost of contractor.

3.5 Removal of Form Work:

3.5.1 Removal of form work shall be done as per I.S.456/2000 and as directed by the engineer in such a manner that no damage is caused to the concrete work.

3.6 Testing of Concrete:

3.6.1 During the course of construction works, preparation of test specimens, curing and casting of concrete shall be done in accordance with IS 1199 and IS 516 to ascertain the strength requirements and acceptance criteria indicated in IS 456-2000. The contractor shall provide all apparatus, labour and arrange to test the cubes at his own cost at the test laboratory decided by the Employer.

3.6.2 In addition to the above tests, any other test which may if desired by the Engineer in charge be carried out from time to time as per relevant specifications at the cost of contractor. In case the concrete does not meet the strength required, all corrective measures shall be taken at once at the contractor's cost.

3.6.3 The inspection and testing of structures shall be done in accordance with clause 16 of IS 456/ 2000.

#### 4. Masonry:

4.1 All masonry works such as Random Rubble / Coarse Rubble / Brick work must be done as per Bid schedule specification.

### 5. Plastering:

5.1 Plastering would be 12mm, 20mm and 25mm thick cement plaster either plain or with water proof cement as may be specified.

5.2 The plastering items shall be executed in thickness and cement mortar of proportion as detailed in respective item in the BOQ. Similarly, the plastering shall be either ordinary or with water proof for components as specified in respective item in the BOQ.

5.3 In case of water proof plaster standard and approved water proofing compound shall be mixed in cement mortar in required percentage as directed and then the plaster is applied.

5.4 The finishing shall be either smooth or rough as may be directed by the Engineer unless otherwise specifically mentioned in the BOQ.

5.5 Neat finish wherever directed by the Engineer shall be done at no extra cost.

5.6 Curing and watering shall be done as directed and plaster shall be in alignment and level. Any substandard work is liable to be rejected and shall have to be re-done at contractor's cost. Sand to be used shall be of approved quality only. Cost of all scaffolding shall be included in the rates quoted in the BOQ.

#### 6. Flooring:

6.1 40mm thick cement concrete 1:2:4 shall be provided for flooring. The size of metal shall not be more than 12mm and it shall be properly graded. A thin coat of very fine plaster shall be provided on top to give a smooth finish. The marking of false grooves to surfaces as directed includes the cost of labour.

#### 7. Doors and Windows:

7.1 Sizes shown on drawings are clear openings in masonry and not the shutter's size. These sizes shown on drawings are, therefore, inclusive of required frame sizes and doors, windows, etc., and shall be manufactured, accordingly. If sizes bigger than shown in drawings are manufactured, as instructed specifically in writing they shall be measured and paid for accordingly.

7.2 The work shall be executed as per the size of frame thickness of shutter type viz. Plain planked paneled, glazed, etc., and fixture, etc., as described in tender item. Iron bars for windows and ventilators are to be provided if specifically mentioned in the tender item at Contractor's cost. Specifications in State PW SR shall be applicable.

7.3 The design of shutters and quality of wood shall be got approved form the Engineer-in- charge before manufacture. The CW/TW to be used for woodwork shall be uniform in substance straight, free from large deed knots, flows flanks. The work shall be done as per specification of SoR/AR of State PW / PH latest edition. The joints shall be perfect.

7.4 Part of wood embedded in masonry shall be painted with the tar. The frames of doors, windows, ventilators, etc., shall have proper hold-fasts embedded in masonry.

7.5 Whenever iron bar is to be provided as per tender item the rate thereof is included in tender item. The painting shall be done as prescribed in tender item. No painting, however, shall be permitted till the woodwork is approved by the Engineer-in-charge.

7.6 Any substandard work not conforming to the specifications are liable to be outright rejected and Executive Engineer's decision in such cases shall be final and binding on the Contractor.

7.5 The mode of measurement shall be on area units as mentioned in BOQ.

### 8. Painting:

8.1 The work shall be carried out as per the description of the tender item and as directed by Engineer-in-charge. It shall be white washing, distempering and /or cement painting. Shade and make shall be as directed by the Engineer and for decorative purpose, Engineer may ask for different shades to be provided for different components or different parts of the same component which the Contractor shall have to do within his tendered rate only at no extra cost to the Employer. Cost of priming coat as directed, scaffolding, etc., shall be included in the tender rate. The work shall be executed as per the specifications of PWD for painting.

In general, all items of works must be done as per PW specifications and bid schedule specifications.

### 9. Wet Well:

Diversion of Surface Flow and Isolating the Site of Work

9.1 The contractor himself has to arrange for necessary diversion of surface flow for isolating the site of work for construction of collection well, pump house and other allied works. The bund for diversion should be well formed in such a manner that there may not be any breach during the progress of work and the same should also be maintained in good condition till the work is completed.

9.2 The contractor will be personally responsible for any damages caused to the work due to any breach in the diversion formed during the progress of work.

9.3 The Employer will not take any cognizance of any damage to the materials or the equipment required for the work and kept in the river bed or in the bank due to any cause whatsoever it may be. The contractor should take necessary precaution against floods, theft or any loss or damage occasioned by or arising out of act of God and in particular unprecedented floods etc. The contractor shall arrange for risk insurance at his cost for the above cause.

### **10. Earthwork Excavation**:

10.1 The levels in the drawings are only approximate for the guidance of the contractor in general. From the date of execution, the bed level and the sub soil water level as noted will be reckoned. Thus the payment will be regulated according to the sub soil water level observed.

10.2 In regard to the width of the excavation of work above or below water level, sketch will be furnished to the contractor and payment will be restricted as per section shown in the plans irrespective of the facts that the contractor excavates the same with more side slopes for his own convenience.

10.3 The contractor has to fix up and maintain necessary sight rails and ranging rods etc. as required by departmental officers for checking the various levels.

### 11. Excavation for Foundation:

11.1 Unless otherwise specified open well excavation shall be resorted to up to water levels as directed by the Engineer.

11.2 All precautionary measures for the safety of labourers while excavation shall be made as per the relevant BIS. for safety code for earth work

11.3 The quantities furnished in the BOQ are only approximate. Any omission or excess in quantities may arise during execution according to the site condition. Any alteration of work or any additional work during execution has to be done by the contractor. If no rate in the BOQ is applicable or derivable for the additional works, the rates will be arrived at as per rules and regulations governing for the working out of rates for supplemental item of work and will be paid to the contractor.

### V. LIQUID RETAINING STRUCTURES

- 1. Wet Well shall be executed as per the drawings and specifications and as directed by the Engineer in charge.
- 2. The wet well shall be provided with suitable size D.I / D/F. Pipes for inlet and delivery connections and painted with two coats of anti-corrosive paint as per BOQ / Drawing.
- 3. Testing for Water Tightness:
- 3.1 In case of wet well with top covered, the tanks shall be deemed to be water tight if the total drop in water level over a period of seven days does not exceed 40mm.

- 3.2 If the structure does not satisfy the condition of the test period, the test may be extended for a further period of seven days and if the specified conditions of the test are satisfied the structures shall be considered to be water tight.
- 3.3 In case of unsatisfactory test results, the contractor shall ascertain the cause, make all necessary repairs and repeat the procedure in the preceding clauses until the test has been passed satisfactorily at no extra cost to the Employer.

i.	IS: 1784 - 1986	Specifications for pre-stressed concrete pipes
ii	IS: 1785/1983 (Part I & II)	Specifications for plain hard drawn steel wire for pre-stressed concrete
iii.	IS: 432 - 1982	Specification for mild steel and medium tensile steel bars and hard drawn steel wire for concrete reinforcement
iv.	IS: 226 - 1975	Specification for structural steel
۷.	IS: 1139 - 1966	Hard rolled mild steel for concrete reinforcement
vi.	IS: 1566 - 1982	Specification for hard drawn steel wires
vii.	IS: 456 – 2000	Code of practice for plain and reinforced cement concrete.
	Rubber jointing gaskets	The joint shall be sealed with a continuous ring gasket made of a special composition rubber of such size and cross section as to fill completely the recess provided for it. The gasket shall be the sole element depended upon to make the joint water tight and shall have smooth surfaces free from pits, blisters, porosity and other imperfections. The rubber compound shall contain not less than 5 percent by volume of first grade synthetic rubber. The reminder of the compound shall consist of pulverized fillers free from rubber substitutes, reclaimed rubber and deleterious substances. The compound shall meet the following physical requirements when tested in accordance with appropriate ASTM specifications of BV Class of BS 2494 Part I – 1955.
		TENSILE STRENGTH
		The tensile strength of the compound shall be at least 2,700 psi for natural rubber gaskets and 2300 psi for synthetic – rubber gaskets (method of test for tension of vulcanized rubber. ASTM designation D.412).
		ELONGATION AT RUPTURE
		The elongation at rupture shall be at least 400 per cent for natural rubber gaskets and 350 per cent for first grade synthetic rubber gaskets (method of test of tension testing of vulcanized rubber ASTM Designation D.412)
		SPECIFIC GRAVITY
		The specific gravity shall be consistent within 0.05 and within the range of 0.95 to 1.45 (methods for chemical analysis of rubber products "ASTM Designation B.297".

#### Steel reinforcement Shall comply with the relevant sections of;

COLD FLOW
The percentage of cold flow shall not exceed 20. The cold flow determination shall be made in accordance with "Methods of Test for Compression Set of Vulcanized Rubber". Method – B (ASTM Designation D.395) with the exception that the disc shall be a 12 mm thick section of the rubber gaskets.
TENSILE STRENGTH AFTER AGING
The tensile strength of the compound, after being subjected to an accelerated aging test for 96 hours
in air at 158 <sup>O</sup> F shall not be less than 80 percent of the tensile strength before aging "Method of Test for accelerated aging of Vulcanized rubber by the Oven Method" (ASTM Designation D.573)

### 4. Designation of pipes and fittings:

4.1 Pipes and fittings will be classified according to their diameter, pressure head and they shall be marked as shown below:

- a. Name of manufacturer
- b. Date of manufacture
- c. Internal diameter of pipe
- d. Test pressure
- e. Permissible working head
- f. Effective length of the pipe
- g. Serial Number.

Recessed markings will not be permitted.

4.2 Whenever practicable, each rubber rings shall be plainly and clearly marked in a suitable position with

- a. Manufacturers name of trade marks
- b. Month and year of manufactured
- c. Class of ring
- d. Number of the British Standard, i.e. BSS 2494 1955. In case where marking of the actual rings is not practicable or is likely to be detrimental to their effective use, the rings shall be supplied, fastened together in parcel of suitable size, each bearing a label giving the above particulars.

### VI. SEPTAGE TREATMENT PLANT

#### SEPTAGE MANAGEMENT AT PURI IN PURI DISTRICT PROCESS OF SEPTAGE TREATMENT PLANT METHODOLOGY

#### PROCESS DESCRIPTION OF SEPTAGE TREATMENT PLANT

The septage management involves collection, transportation, treatment and disposal of septage and subsequent disposal of treated and stabilized sludge. The septage collected from the septic tank will be transported to the proposed Treatment site. 50 m<sup>3</sup> of volume of septage will be collected per day.

### Treatment Technology:

Based on the guidance and local circumstances, settling cum thickening tank has been proposed for solid-liquid separation process and sludge drying beds for septage dewatering. The filtrate from the sludge drying beds will be treated in aerated lagoon system of the STP.

#### INTERNAL ROADS, PATHWAYS AND GREEN BELT DEVELOPMENT

The entire Septage treatment plant will be provided with 4 m wide Concrete Road Storm water drain, Culvert crossings and pathways etc., The premises of STP will be developed with adequate green belt programme. The gardening will be done through the treated effluent to maintain sufficient green belt all around the STP.

### VIII. TESTING, ERECTION, TRIAL RUN, COMMISSIONING AND ACCEPTANCE

#### 1 General

This part deals with specifications for - Erection, testing, recommissioning, commissioning and acceptance.

#### 1.1 Test Instruments

The contractor shall satisfy the Engineer as to the accuracy of all the instruments used for tests and if required shall produce recent calibration tests, otherwise have them calibrated at his own expense by an independent authority.

#### 2 Test Certificate

Copies of certificates of all works hydraulic tests shall be provided as detailed.

The contractor shall obtain and submit to the Engineer and to other parties as may by directed, certificates of test of all times, certifying that they have been satisfactorily tested and giving full particulars of such tests.

### 3 Hydraulic Test

All equipment subject to water pressure including casting, pressure vessels, pumps, pipes, fittings, and valves, shall be hydraulically tested to the pressure specified or in accordance with the applicable standard or to at least 1.5 times the maximum working pressure, whichever shall be the greater. Hydraulic test shall be given at the manufacturer's works.

Any of the hydraulically tested items shall be subject to the Engineer's / inspector's random item proof re-test and notice of testing dates shall be submitted to the engineer.

Unless otherwise specified hydraulic tests to 1.5 times the maximum working pressure shall also be applied at site to all pipework installed by the contractor.

### 4 Leveling and grouting of Machinery

- a. Contractor shall check the civil works, where the plant is to be installed sufficiently in advance. For their conformity to the approved drawings for installing the plant with respect to lines, levels and accuracies of position embedment, anchorage pockets, cutouts etc. and he shall record all measurements and deviation in prescribed control formats. He shall proceed with the works, with the Engineer's approval of civil works for undertaking of installation of the plant consequent to such preparatory inspection or work.
- b. Contractor shall mark precisely the centerline and datum reference on the civil works. Where the plant is to be installed with reference to bench marks, using indelible means of marking.
- c. He shall undertake sufficiently in advance chipping of any unevenness of concrete on foundations, anchor bolt pockets, cutouts etc. to achieve uniform level of reference for erection.
- d. All concrete surfaces receiving grout shall be hacked at 35 required to ensure better bonding with grouting.
- e. Contractor shall undertake the inspection of all components to be erected sufficiently in advance to check their soundness and conformity to drawings and the inspection records shall be signed by the engineer as approval for undertaking the installation of the components. Any damage, shortfalls etc. Shall be made good to the satisfaction of the engineer.
- f. All grout for equipment shall be carried out using non-shrinkable continuous grout materials with suitable from work of at least 12 mm thickness. Surfaces to receive the grout be hacked and roughened and laitance shall be removed by wire brushing or blast of air. Concrete surface shall be blown off by compressed air before commencing grouting. Grouting shall be done in one continuous operation from one side such that grout flows in a single ware until grout reaches all confined spaces with no air pockets and air from all confined spaces is expelled. A hydrostatic head of 150 mm shall be maintained during grouting operations. All grouting shall be carried out in the presence of the Engineer's Representative. All manufacturer's recommendations. All lines levels shall be checked up after grout is set, block outs shall be closed using cement concrete of the same grade as that of the parent structure.

# 5 Completion of Erection

- a. The completion of plant under erection by the contractor shall be deemed to occur, if all the units of the plant are structurally and mechanically complete and will include amount other such responsibilities the following:
  - i. Plant in the scope of the contractor has been erected, installed and grouped as per specification.
  - ii. Installation checks are completed and approved by the engineer.
  - iii. The erected plants are totally ready for commissioning checks.
- b. At the stage of completion of reaction, the contractor shall ensure that all the physical, aesthetic and workmanship aspects are totally complete and the plant is fit and sound to underage commissioning check/test on completion.
- c. Upon achieving the completion as described above, the contractor shall notify the engineer by a written notice intimating such mechanical completion of units and notify the engineer for inspection and acceptance of mechanical completion. The engineer/Engineer's Representative shall proceed with the inspection of such units within 14 days of such a notice thereafter:
  - i. The Engineer shall certify completion when there are no defaults in the works and the plant is acceptable or

- ii. The Engineer shall inform the contractor list of deficiencies for rectification hereinafter referred as punch list and the contractor shall complete the rectification work within a jointly agreed period before tests on completion and obtain the Engineer's acceptance or approval of the same before proceeding with the tests of completion or
- iii. The Engineer may inform the contractor that the works are accepted with the 'punch' list (Items which do not hamper operability, safety or maintainability) and allow the contractors to proceed with the pre- commissioning checking following by test on completion when the contractor under takes to complete such outstanding works within an agreed time during defects liability period.
- d. Taking over shall be based on rectification of all deficiencies as advised by punch lists.
- e. The erection period indicated by the contractor would be deemed to cover all the activities upon completion as stipulated in previous paragraphs, notice of completion by the contractor, inspection by the Engineer for completion, and contractor rectification of all deficiencies as noticed by the deficiency/punch list, and acceptance by the Engineer of such rectification's, prior to test on completion.
- f. Minor defects, which in the opinion Engineer which do not hamper operability and main ability will not be taken into account for deciding mechanical completion. Such defects shall be rectified concurrent to commissioning checks before tests on completion. However, the engineer's decision in this regard is final.
- g. The commissioning period as notified by the contractor shall be deemed to occur beyond the date of completion and shall include all periods of pre-commissioning, trails and tests on completion.
- h. It is in the contractor's interest to offer the sections/units/systems, progressively under identified milestones within overall erection period, duly completed for inspection by the Engineer's Representative, obtain his "punch" list, for rectification of any deficiencies pointed out by the Engineer and to achieve mechanical completion before undertaking the tests on completion within the specified erection period. The engineer also reserves a right to withhold the cost, as estimated, to be equivalent to the rectification of deficiencies pointed out to the contractor until such a time such deficiencies are rectified to the satisfaction of the engineer.

### 6 Installation Inspection

In additional to the progressive supervision and inspection by employer the contractor shall offer for inspection to Engineer, the completely created plant/part of plant on which tests are to be carried out. After such inspection by engineer, each equipment/sub system shall be tested by the contractor in accordance with the applicable standards in the presence of Engineer. Such tests shall include but not be limited to the test specified in following clauses.

- a. Pumps, Piling and Valves
  - i. The erected pipe work shall be subjected to a hydraulic test at 1.5 times the maximum pressure of twice the working pressure whichever is higher to test the soundness of the joints, provision of the necessary pumps, gages, blank flanges, tapping etc. for carrying out these tests shall be included in the contract.
  - ii. Leakage test shall be carried out on all erected pipe work, pumps and values immediately after erection and where possible before being built in.
  - iii. Operating tests shall be conducted on valves.
  - iv. The pump set shall be tested for satisfactory operation. The vibration and noise level shall be checked to be within the specified limits.

### b. Pump motors

Condition of winding insulation be tested and Insulation valves shall be restored to required level by suitable heating arrangements locally.

### c. Cranes and hoists

The crane and lifting tackle shall be tested to 125 % of the safe working load. The contractor shall arrange the test load.

d. Screen

After erection, the screen shall be tested for its performance for checking its capability to handle stringy materials. Clearance between the dead plate and tiles shall be checked.

- e. Sluice Gate
  - i. The contractor shall perform leakage test after installation of the sluice gates.
  - ii. Under the design, seating head and unseating head the leakage shall not exceed the limit specified an AWWA 0501/IS; 13319, class I for shop testing.

### f. Instrumentation and control system

Performance of the instrumentation system and function of logic control system shall be checked as per the design requirements.

# 7. Recommissioning Trials, Tests

a. Start up:

On completion of erection of the equipment and before start-up, each item of the equipment shall be thoroughly cleaned and them inspected jointly by the Engineer and the contractor for correctness, completeness of installation and acceptability for startup, leading to initial pre-commissioning test at site. The Engineer and contractor shall as mutually agree the list of pre commissioning tests to be performed.

# b. Trial Operation

The contractor shall prepare a Trial operation report comprising of observations and recordings of various parameters to be measured in respect of the above trial operation. This report, besides recording the details of the various observations during trial run shall also include dates of start and finish of the trial operation and shall be signed by the representatives of both the parties. The report shall have sheets, recording all the details of interruptions occurred, adjustments made and any minor repairs done during the trial operation. Based on the observations, necessary modifications /repairs to the plant shall be carried out by the contractor to the full satisfaction of the engineer to enable the latter to accord permission to carry our performance and guarantee tests on the plant. However, minor defects, which do not endanger the safe operation of the equipment, shall not be considered as reasons for withholding the aforesaid permission.

# 8. Commissioning

i. The plant shall then be on trial operation of Ninety days during which period all necessary adjustments shall be made while operating, over the full load-range enabling the plant to be made ready for performance and guarantee tests. The contractor shall provide necessary staff. The trial Operation shall be considered successful, provided that each item of the equipment can operate continuously at the specified characteristics, for the period of Trial Operation.

- iv. During the contractor's commissioning/start-up engineers specifically identified as far as possible, shall be responsible for carrying out all the pre-commissioning tests. On completion of inspection, checking and after the pre-commissioning tests are satisfactorily, over, the complete plant shall be placed on initial operation during which period the complete equipment shall be operated integral with sub-systems and supporting equipment as a complete plant.
- iii. Any special equipment, tools and tackles required for the successful completion of the performance and guarantee the contractor free of cost shall provide Tests.
- iv. The contractor during the performance and guarantee tests shall provide the guaranteed performance figures of the equipment. Should the results of these tests show any decrease from the guarantee values, the contractor shall modify the equipment as required to enable them to meet the guarantees. In such case, performance and guarantee tests shall be repeated within one month from the date the equipment is ready for re-test and costs for modifications including labor, materials and the cost of additional testing to prove that the equipment meets the guarantees, shall be borne by the contractor.

Performance and guarantee tests shall make allowance for instrumentation errors as per specification.

#### 9. Acceptance

- a. The employer will certify no item of plant for acceptance unless it has successfully passed the entire test called for under the contract. If nevertheless the employer uses only
- b. Part of the works, that part which is used shall be deemed to have been accepted at the date of such use.
- c. An acceptance certificate for plant shall not be issued unless the following documentation are duly compiled and submitted in final formats in duly bound volumes.
  - i. A compilation of all shop inspection results/reports of the plant/machinery with due attestation that the plants have been manufactured to specified standards (6 copies).
  - ii. All erection / construction quality control checks in appropriate approved formats for all installation works with attestation that installation has been carried out as per acceptable/stipulated standards (6 copies)

On completion of the trial operation, it is the sole responsibility of the contractor to maintain the entire project successfully for the further period of ONE month.

#### COVER - 2 BILL OF QUANTITIES

#### (To be furnished separately as Price Bid)

#### General

The Bill of Quantities shall contain items for the construction, installation, testing, commissioning and maintenance of the Works to be carried out by the Contractor. **The BoQ shall be uploaded by the employer in the e-protal and the bidder cannot alter the configuration of the BoQ in .xls format. The bidder will quote the price under the appropriate column provided for bidding.** 

The Bill of Quantities will be used to calculate the Contract Price. The contractor shall be paid for the quantum of work done at the rate quoted for each item in the Bill of Quantities.

Where there is a discrepancy between the rates in words and figures, the lesser of the two will only be taken into consideration.

Where there is a discrepancy between the unit rate and line item total resulting from multiplying the unit rate by the quantity, the unit rate as quoted will govern. Where there is an arithmetical discrepancy in the page total as well as grand total, the corrected total by the Employer will govern

The rates quoted in the BOQ shall be for carrying out the work in conformity to the BIS, PW SPECIFICATION and Technical Specifications and other Terms and Conditions set out in the Bid Document

All pages in the BOQ should be signed without omission. All corrections/over writing should be properly attested by the Bidder.

#### Change in the Quantities

If the final quantity of the work done differs from the quantity in the Bill of Quantities for the particular item/items, the rates as in the agreement for the relevant items shall be paid.

### EXCISE DUTY: All rates are inclusive of Excise Duty

Excise duty is applicable in Water Supply Schemes wherever necessary as prescribed in Notification No. 12/2012 – Central Excise, Dated: 17.03.2012. Subject to the issue of amendments from time to time by GOI, Ministry of Finance, Department of Revenue, New Delhi.

SI.	Description of item of work	Unit	Estimated	Rates	Amount	
No.			cost	Figures	Words	in figures and words
1.01	Construction of Septage Treatment System at Puri Town (inside the STP premises) in Puri District, Odisha - Construction of sludge receiving chamber, screen chamber, Settling- thickening tanks, Supply and erection on non-clog submersible pump sets production well, 5,000 litres capacity overhead tank, Compound wall, CC pavement, Sludge storage yard of 200 m <sup>2</sup> area, shedding of SDB 1000 m <sup>2</sup> , piping work etc. complete including trial run period of one month (period of completion - 9 months excluding trial run period)					

Note: The BoQ in .xls format shall contain pre-design format which in essence will contain the above information.